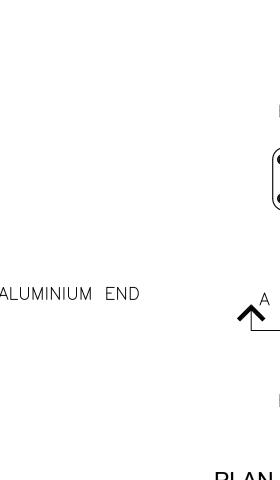


PLAN VIEW SCALE 1/8"=1'-0"

EXTRUDED ALUMINIUM DIVIDER PRECAST CONCRETE SEAT PANEL - CHARCOAL 10ga CUSTOM FORMED STAINLESS STĚEL SEAT PAN CAST ALUMINIUM ENDS -ALUMINIUM BASE PLATE ----

FRONT ELEVATION SCALE 1/8"=1'-0"



PLAN OF SEAT PAN AND FASTENINGS

SCALE 1/8"=1'-0"

3"x1½"x15" EXTRUDED ALUMINIUM TUBE DIVIDER WITH CUSTOM CURVED ENDS. PAINTED P211S11 SPARKLE SILVER BY $-\frac{1}{16}$ "x1"x1" PLASTIC SPACER STAINLESS STEEL SCREWS WITH PLASTIC 4- STAINLESS STEEL BOLTS INSERT INTO ALUMINIUM DIVIDER ALUMINIUM BASE PLATE 10ga CUSTOM FORMED STAINLESS STEEL 0 0 SEAT PAN WITH PREDRILLED HOLES FOR DRAINAGE AND BOLTS — STAINLESS STEEL BOLTS CAST ALUMINIUM ENDS $-\frac{1}{6}$ "x1"x1" STAINLESS STEEL SPACER -2½" DIA. DRAIN HOLES LINE OF PRECAST CONCRETE SEAT PANELS ABOVE

OF MANITOBA WITH EXTENSIVE EXPERIENCE IN THE DESIGN & MANUFACTURING OF ALUMINIUM SITE FURNITURE. SHOP DRAWINGS TO INCLUDED WALL THICKNESSES, MATERIALS ETC. AS LISTED IN THE SPECIFICATIONS.

ALL DIMENSIONS

INFORMATION ON

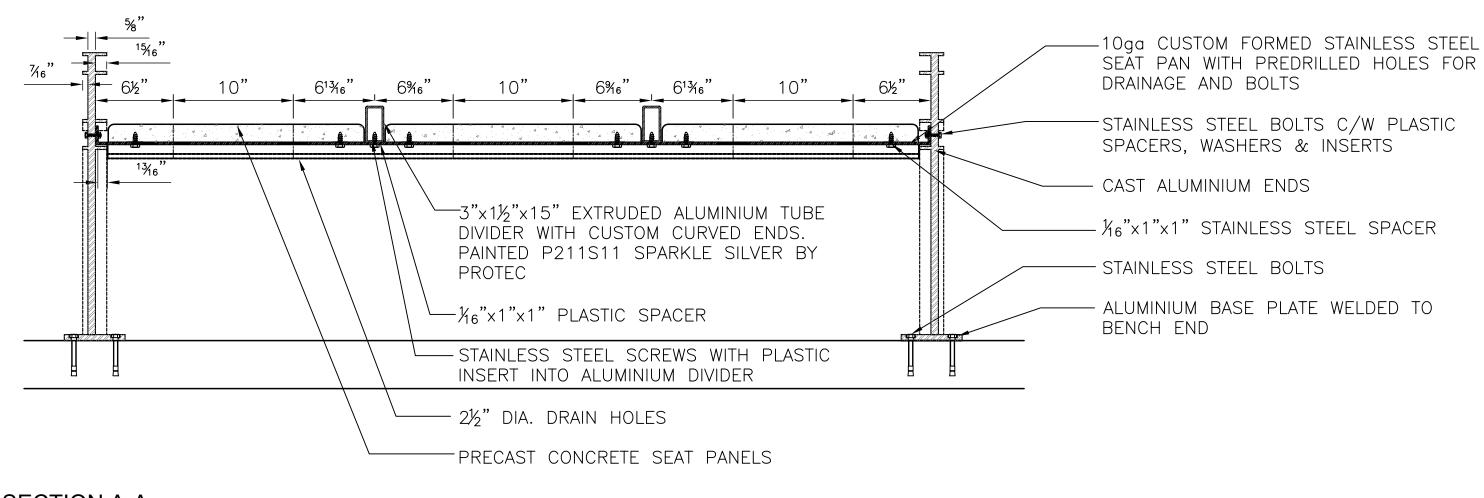
PROVIDED FOR

DESIGN INTENT.

CONTACTOR TO SUPPLY SHOP DRAWINGS

LICENSED TO PRACTICE IN THE PROVINCE

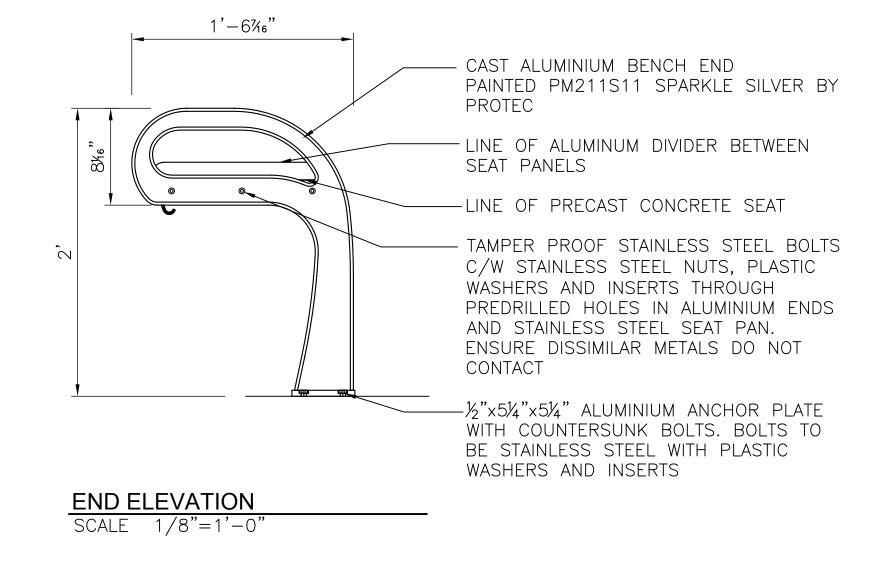
STAMPED BY A STRUCTURAL ENGINEER

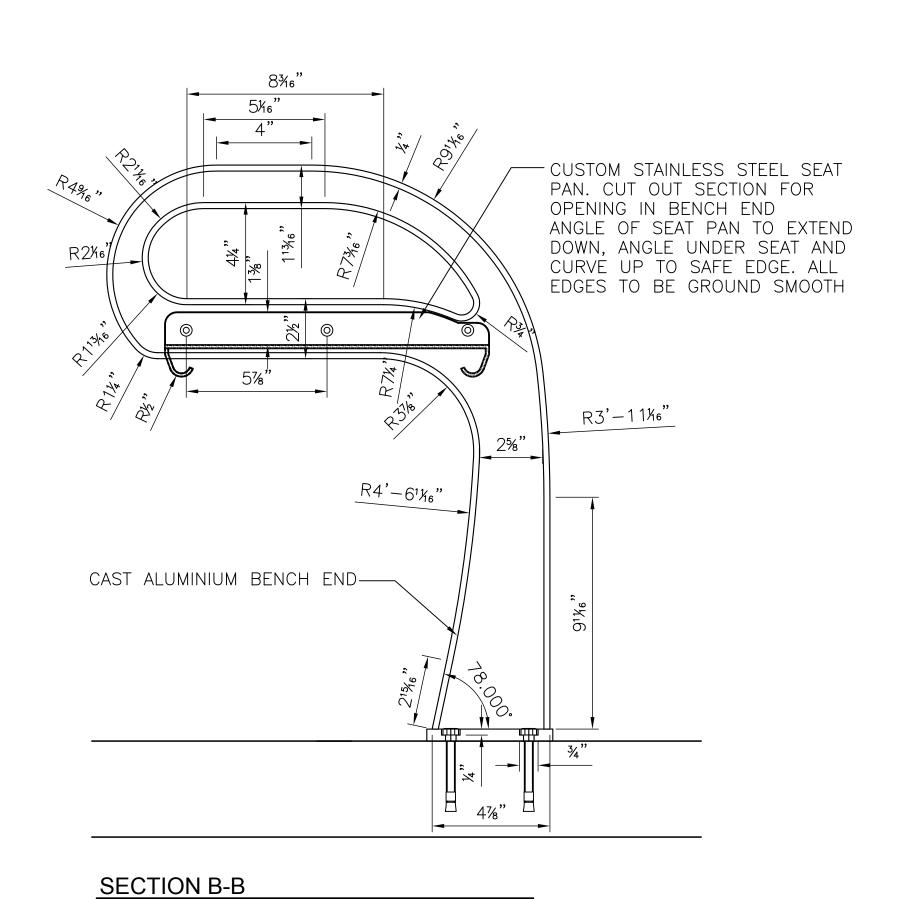


SECTION C-C

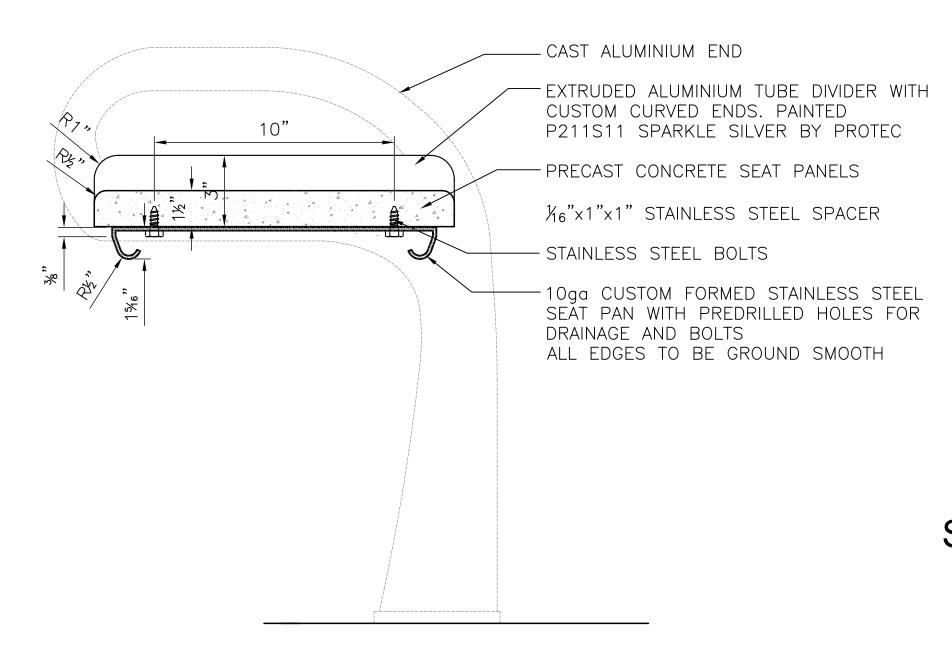
SCALE 1/4"=1'-0"

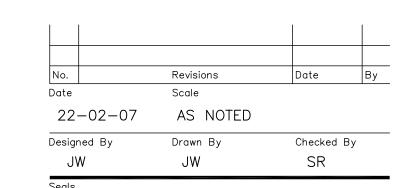
SECTION A-A SCALE 1/8"=1'-0"





SCALE 1/4"=1'-0"







WINNIPEG TRANSIT

SUPPLY & INSTALLATION OF BENCHES FOR **WINNIPEG TRANSIT**

BACKLESS BENCH DETAILS

Drawing No. Project No. 06-029

FILE: B1-BACKLESS BENCH.dwg