

THE CITY OF WINNIPEG

BID OPPORTUNITY

BID OPPORTUNITY NO. 1-2010

PROVINCE OF MANITOBA/CITY OF WINNIPEG 2010 RESIDENTIAL STREET RENEWAL PROGRAM POLSON AVENUE AND VARIOUS OTHER LOCATIONS

TABLE OF CONTENTS

PART A - BID SUBMISSION	
Form A: Bid Form B: Prices Form G1: Bid Bond and Agreement to Bond Form G2: Irrevocable Standby Letter of Credit and Undertaking	1 4 41 43
PART B - BIDDING PROCEDURES	
B1. Contract Title B2. Submission Deadline B3. Enquiries B4. Addenda B5. Substitutes B6. Bid Components B7. Bid B8. Prices B9. Qualification B10. Bid Security B11. Opening of Bids and Release of Information B12. Irrevocable Bid B13. Withdrawal of Bids B14. Evaluation of Bids B15. Award of Contract	1 1 1 1 2 3 3 4 4 4 5 6 6 6
PART C - GENERAL CONDITIONS	
C0. General Conditions	1
PART D - SUPPLEMENTAL CONDITIONS General D1. General Conditions D2. Scope of Work D3. Contract Administrator D4. Contractor's Supervisor D5. Notices D6. Furnishing of Documents	1 1 2 3 3 3
Submissions D7. Authority to Carry on Business D8. Safe Work Plan D9. Insurance D10. Performance Security D11. Subcontractor List D12. Detailed Work Schedule	4 4 4 5 5
Schedule of Work D13. Commencement D14. Working Days D15. Restricted Work Hours D16. Work By Others D17. Sequence of Work D18. Substantial Performance D19. Total Performance D20. Liquidated Damages D21. Scheduled Maintenance Control of Work	5 6 6 6 7 7 7 8
D22. Job Meetings	8

D23. Prime Contractor – The Workplace Safety and Health Act (Manitoba)	8
Warranty D24. Warranty	8
Form H1: Performance Bond	9
Form H2: Irrevocable Standby Letter of Credit	11
Form J: Subcontractor List	13
PART E - SPECIFICATIONS	
General	
E1. Applicable Specifications and Drawings	1
E2. Geotechnical Report	2
E3. Protection Of Existing Trees	2 2
E4. Traffic Control	2 3
E5. Traffic Management	
E6. Refuse and Recycling Collection	3
E9. Water Obtained From The City	5
E10. Infrastructure Signs	5
E11. Crack and Seating of Existing Concrete Pavement	5
E12. Supply and Installation of Moisture Barrier/Stress Absorption Geotextile Fabric	7
E13. Patching of Existing Pavement	8
E14. Supply and Installation of Pavement Repair Fabric	9
E15. Supply and Install Detectable Warning Surface Tiles	10
E16. Recycled Concrete Base Course Material	19
E17. Partial Depth Patching of Existing Joints	20

APPENDIX 'A'

PART B - BIDDING PROCEDURES

B1. CONTRACT TITLE

B1.1 Province of Manitoba/City of Winnipeg 2010 Residential Street Renewal Program Polson Avenue and Various Other Locations

B2. SUBMISSION DEADLINE

- B2.1 The Submission Deadline is 12:00 noon Winnipeg time, March 30, 2010.
- B2.2 Bids determined by the Manager of Materials to have been received later than the Submission Deadline will not be accepted and will be returned upon request.
- B2.3 The Contract Administrator or the Manager of Materials may extend the Submission Deadline by issuing an addendum at any time prior to the time and date specified in B2.1.

B3. ENQUIRIES

- B3.1 All enquiries shall be directed to the Contract Administrator identified in D3.1.
- B3.2 If the Bidder finds errors, discrepancies or omissions in the Bid Opportunity, or is unsure of the meaning or intent of any provision therein, the Bidder shall notify the Contract Administrator of the error, discrepancy or omission, or request a clarification as to the meaning or intent of the provision at least five (5) Business Days prior to the Submission Deadline.
- B3.3 Responses to enquiries which, in the sole judgment of the Contract Administrator, require a correction to or a clarification of the Bid Opportunity will be provided by the Contract Administrator to all Bidders by issuing an addendum.
- B3.4 Responses to enquiries which, in the sole judgment of the Contract Administrator, do not require a correction to or a clarification of the Bid Opportunity will be provided by the Contract Administrator only to the Bidder who made the enquiry.
- B3.5 The Bidder shall not be entitled to rely on any response or interpretation received pursuant to B3 unless that response or interpretation is provided by the Contract Administrator in writing.

B4. ADDENDA

- B4.1 The Contract Administrator may, at any time prior to the Submission deadline, issue addenda correcting errors, discrepancies or omissions in the Bid Opportunity, or clarifying the meaning or intent of any provision therein.
- B4.2 The Contract Administrator will issue each addendum at least two (2) Business Days prior to the Submission Deadline, or provide at least two (2) Business Days by extending the Submission Deadline.
- B4.2.1 Addenda will be available on the Bid Opportunities page at The City of Winnipeg, Corporate Finance, Materials Management Division website at http://www.winnipeg.ca/matmgt/bidopp.asp
- B4.2.2 The Bidder is responsible for ensuring that he has received all addenda and is advised to check the Materials Management Division website for addenda regularly and shortly before the Submission Deadline, as may be amended by addendum.
- B4.3 The Bidder shall acknowledge receipt of each addendum in Paragraph 10 of Form A: Bid. Failure to acknowledge receipt of an addendum may render a Bid non-responsive.

B5. SUBSTITUTES

- B5.1 The Work is based on the Plant, Materials and methods specified in the Bid Opportunity.
- B5.2 Substitutions shall not be allowed unless application has been made to and prior approval has been granted by the Contract Administrator in writing.
- B5.3 Requests for approval of a substitute will not be considered unless received in writing by the Contract Administrator at least five (5) Business Days prior to the Submission Deadline.
- B5.4 The Bidder shall ensure that any and all requests for approval of a substitute:
 - (a) provide sufficient information and details to enable the Contract Administrator to determine the acceptability of the Plant, Material or method as either an approved equal or alternative;
 - (b) identify any and all changes required in the applicable Work, and all changes to any other Work, which would become necessary to accommodate the substitute:
 - (c) identify any anticipated cost or time savings that may be associated with the substitute;
 - (d) certify that, in the case of a request for approval as an approved equal, the substitute will fully perform the functions called for by the general design, be of equal or superior substance to that specified, is suited to the same use and capable of performing the same function as that specified and can be incorporated into the Work, strictly in accordance with the proposed work schedule and the dates specified in the Supplemental Conditions for Substantial Performance and Total Performance;
 - (e) certify that, in the case of a request for approval as an approved alternative, the substitute will adequately perform the functions called for by the general design, be similar in substance to that specified, is suited to the same use and capable of performing the same function as that specified and can be incorporated into the Work, strictly in accordance with the proposed work schedule and the dates specified in the Supplemental Conditions for Substantial Performance and Total Performance.
- B5.5 The Contract Administrator, after assessing the request for approval of a substitute, may in his sole discretion grant approval for the use of a substitute as an "approved equal" or as an "approved alternative", or may refuse to grant approval of the substitute.
- B5.6 The Contract Administrator will provide a response in writing, at least two (2) Business Days prior to the Submission Deadline, only to the Bidder who requested approval of the substitute.
- B5.6.1 The Bidder requesting and obtaining the approval of a substitute shall be entirely responsible for disseminating information regarding the approval to any person or persons he wishes to inform.
- B5.7 If the Contract Administrator approves a substitute as an "approved equal", any Bidder may use the approved equal in place of the specified item.
- B5.8 If the Contract Administrator approves a substitute as an "approved alternative", any Bidder bidding that approved alternative may base his Total Bid Price upon the specified item but may also indicate an alternative price based upon the approved alternative. Such alternatives will be evaluated in accordance with B14.
- B5.9 No later claim by the Contractor for an addition to the Total Bid Price because of any other changes in the Work necessitated by the use of an approved equal or an approved alternative will be considered.
- B5.10 Notwithstanding B5.2 to B5.9, in accordance with B6.6, deviations inconsistent with the Bid Opportunity document shall be evaluated in accordance with B14.1(a).

B6. BID COMPONENTS

- B6.1 The Bid shall consist of the following components:
 - (a) Form A: Bid;
 - (b) Form B: Prices, hard copy;
 - (c) Bid Security;
 - Form G1: Bid Bond and Agreement to Bond, or Form G2: Irrevocable Standby Letter of Credit and Undertaking, or a certified cheque or draft;
- B6.2 Further to B6.1, the Bidder should include the written correspondence from the Contract Administrator approving a substitute in accordance with B5.
- B6.3 All components of the Bid shall be fully completed or provided, and submitted by the Bidder no later than the Submission Deadline, with all required entries made clearly and completely, to constitute a responsive Bid.
- B6.4 The Bid shall be submitted enclosed and sealed in an envelope clearly marked with the Bid Opportunity number and the Bidder's name and address.
- B6.4.1 Samples or other components of the Bid which cannot reasonably be enclosed in the envelope may be packaged separately, but shall be clearly marked with the Bid Opportunity number, the Bidder's name and address, and an indication that the contents are part of the Bidder's Bid.
- B6.4.2 A hard copy of Form B: Prices must be submitted with the Bid. If there is any discrepancy between the Adobe PDF version of Form B: Prices and the Microsoft Excel version of Form B: Prices, the PDF version shall take precedence.
- B6.5 Bidders are advised not to include any information/literature except as requested in accordance with B6.1.
- B6.6 Bidders are advised that inclusion of terms and conditions inconsistent with the Bid Opportunity document, including the General Conditions, will be evaluated in accordance with B14.1(a).
- B6.7 Bids submitted by facsimile transmission (fax) or internet electronic mail (e-mail) will not be accepted.
- B6.8 Bids shall be submitted to:

The City of Winnipeg Corporate Finance Department Materials Management Division 185 King Street, Main Floor Winnipeg MB R3B 1J1

B7. BID

- B7.1 The Bidder shall complete Form A: Bid, making all required entries.
- B7.2 Paragraph 2 of Form A: Bid shall be completed in accordance with the following requirements:
 - (a) if the Bidder is a sole proprietor carrying on business in his own name, his name shall be inserted;
 - (b) if the Bidder is a partnership, the full name of the partnership shall be inserted;
 - (c) if the Bidder is a corporation, the full name of the corporation shall be inserted;

- (d) if the Bidder is carrying on business under a name other than his own, the business name and the name of every partner or corporation who is the owner of such business name shall be inserted.
- B7.2.1 If a Bid is submitted jointly by two or more persons, each and all such persons shall identify themselves in accordance with B7.2.
- B7.3 In Paragraph 3 of Form A: Bid, the Bidder shall identify a contact person who is authorized to represent the Bidder for purposes of the Bid.
- B7.4 Paragraph 12 of Form A: Bid shall be signed in accordance with the following requirements:
 - (a) if the Bidder is a sole proprietor carrying on business in his own name, it shall be signed by the Bidder;
 - (b) if the Bidder is a partnership, it shall be signed by the partner or partners who have authority to sign for the partnership;
 - (c) if the Bidder is a corporation, it shall be signed by its duly authorized officer or officers and the corporate seal, if the corporation has one, shall be affixed;
 - (d) if the Bidder is carrying on business under a name other than his own, it shall be signed by the registered owner of the business name, or by the registered owner's authorized officials if the owner is a partnership or a corporation.
- B7.4.1 The name and official capacity of all individuals signing Form A: Bid should be printed below such signatures.
- B7.5 If a Bid is submitted jointly by two or more persons, the word "Bidder" shall mean each and all such persons, and the undertakings, covenants and obligations of such joint Bidders in the Bid and the Contract, when awarded, shall be both joint and several.

B8. PRICES

- B8.1 The Bidder shall state a price in Canadian funds for each item of the Work identified on Form B: Prices.
- B8.1.1 For the convenience of Bidders, and pursuant to B6.4.2 and B14.4.3, an electronic spreadsheet Form B: Prices in Microsoft Excel (.xls) format is available along with the Adobe PDF documents for this Bid Opportunity on the Bid Opportunities page at the Materials Management Division website at http://www.winnipeg.ca/matmgt
- B8.2 The quantities listed on Form B: Prices are to be considered approximate only. The City will use said quantities for the purpose of comparing Bids.
- B8.3 The quantities for which payment will be made to the Contractor are to be determined by the Work actually performed and completed by the Contractor, to be measured as specified in the applicable Specifications.
- B8.4 Prices from Non-Resident Bidders are subject to a Non-Resident Withholding Tax pursuant to the Income Tax Act (Canada).

B9. QUALIFICATION

- B9.1 The Bidder shall:
 - (a) undertake to be in good standing under The Corporations Act (Manitoba), or properly registered under The Business Names Registration Act (Manitoba), or otherwise properly registered, licensed or permitted by law to carry on business in Manitoba; and
 - (b) be financially capable of carrying out the terms of the Contract; and
 - (c) have all the necessary experience, capital, organization, and equipment to perform the Work in strict accordance with the terms and provisions of the Contract.

- B9.2 The Bidder and any proposed Subcontractor (for the portion of the Work proposed to be subcontracted to them) shall:
 - (a) be responsible and not be suspended, debarred or in default of any obligations to the City. A list of suspended or debarred individuals and companies is available on the Information Connection page at The City of Winnipeg, Corporate Finance, Materials Management Division website at http://www.winnipeg.ca/matmgt/debar.stm
- B9.3 The Bidder and/or any proposed Subcontractor (for the portion of the Work proposed to be subcontracted to them) shall:
 - (a) have successfully carried out work similar in nature, scope and value to the Work; and
 - (b) be fully capable of performing the Work required to be in strict accordance with the terms and provisions of the Contract; and
 - (c) have a written workplace safety and health program if required pursuant to The Workplace Safety and Health Act (Manitoba);
- B9.4 Further to B9.3(c), the Bidder shall, within five (5) Business Days of a request by the Contract Administrator, provide proof satisfactory to the Contract Administrator that the Bidder/Subcontractor has a workplace safety and health program meeting the requirements of The Workplace Safety and Health Act (Manitoba), by providing:
 - (a) a valid COR certification number under the Certificate of Recognition (COR) Program administered by the Manitoba Construction Safety Association or by the Manitoba Heavy Construction Association's Safety, Health and Environment Program; or
 - (b) a report or letter to that effect from an independent reviewer acceptable to the City. (A list of acceptable reviewers and the review template are available on the Information Connection page at The City of Winnipeg, Corporate Finance, Materials Management Division website at http://www.winnipeg.ca/matmgt)
- B9.5 The Bidder shall submit, within three (3) Business Days of a request by the Contract Administrator, proof satisfactory to the Contract Administrator of the qualifications of the Bidder and of any proposed Subcontractor.
- B9.6 The Bidder shall provide, on the request of the Contract Administrator, full access to any of the Bidder's equipment and facilities to confirm, to the Contract Administrator's satisfaction, that the Bidder's equipment and facilities are adequate to perform the Work.

B10. BID SECURITY

- B10.1 The Bidder shall provide bid security in the form of:
 - (a) a bid bond, in the amount of at least ten percent (10%) of the Total Bid Price, and agreement to bond of a company registered to conduct the business of a surety in Manitoba, in the form included in the Bid Submission (Form G1: Bid Bond and Agreement to Bond); or
 - (b) an irrevocable standby letter of credit, in the amount of at least ten percent (10%) of the Total Bid Price, and undertaking issued by a bank or other financial institution registered to conduct business in Manitoba and drawn on a branch located in Winnipeg, in the form included in the Bid Submission (Form G2: Irrevocable Standby Letter of Credit and Undertaking); or
 - (c) a certified cheque or draft payable to "The City of Winnipeg", in the amount of at least fifty percent (50%) of the Total Bid Price, drawn on a bank or other financial institution registered to conduct business in Manitoba.
- B10.1.1 If the Bidder submits alternative bids, the bid security shall be in the amount of the specified percentage of the highest Total Bid Price submitted.
- B10.1.2 All signatures on bid securities shall be original.
- B10.1.3 The Bidder shall sign the Bid Bond.

- B10.1.4 The Surety shall sign and affix its corporate seal on the Bid Bond and the Agreement to Bond.
- B10.2 The bid security of the successful Bidder and the next two lowest evaluated responsive and responsible Bidders will be released by the City when a Contract for the Work has been duly executed by the successful Bidder and the performance security furnished as provided herein. The bid securities of all other Bidders will be released when a Contract is awarded.
- B10.2.1 Where the bid security provided by the successful Bidder is in the form of a certified cheque or draft pursuant to B10.1(c), it will be deposited and retained by the City as the performance security and no further submission is required.
- B10.2.2 The City will not pay any interest on certified cheques or drafts furnished as bid security or subsequently retained as performance security.
- B10.3 The bid securities of all Bidders will be released by the City as soon as practicable following notification by the Contract Administrator to the Bidders that no award of Contract will be made pursuant to the Bid Opportunity.

B11. OPENING OF BIDS AND RELEASE OF INFORMATION

- B11.1 Bids will be opened publicly, after the Submission Deadline has elapsed, in the office of the Corporate Finance Department, Materials Management Division, or in such other office as may be designated by the Manager of Materials.
- B11.1.1 Bidders or their representatives may attend.
- B11.1.2 Bids determined by the Manager of Materials, or his designate, to not include the bid security specified in B10 will not be read out.
- B11.2 Following the submission deadline, the names of the Bidders and their Total Bid Prices (unevaluated, and pending review and verification of conformance with requirements) will be available on the Closed Bid Opportunities (or Public/Posted Opening & Award Results) page at The City of Winnipeg, Corporate Finance, Materials Management Division website at http://www.winnipeg.ca/matmgt
- B11.3 After award of Contract, the name(s) of the successful Bidder(s) and the Contract Amount(s) will be available on the Closed Bid Opportunities (or Public/Posted Opening & Award Results) page at The City of Winnipeg, Corporate Finance, Materials Management Division website at http://www.winnipeg.ca/matmgt
- B11.4 The Bidder is advised that any information contained in any Bid may be released if required by City policy or procedures, by The Freedom of Information and Protection of Privacy Act (Manitoba), by other authorities having jurisdiction, or by law.

B12. IRREVOCABLE BID

- B12.1 The Bid(s) submitted by the Bidder shall be irrevocable for the time period specified in Paragraph 11 of Form A: Bid.
- B12.2 The acceptance by the City of any Bid shall not release the Bids of the next two lowest evaluated responsive Bidders and these Bidders shall be bound by their Bids on such Work until a Contract for the Work has been duly executed and the performance security furnished as herein provided, but any Bid shall be deemed to have lapsed unless accepted within the time period specified in Paragraph 11 of Form A: Bid.

B13. WITHDRAWAL OF BIDS

B13.1 A Bidder may withdraw his Bid without penalty by giving written notice to the Manager of Materials at any time prior to the Submission Deadline.

- B13.1.1 Notwithstanding C23.3, the time and date of receipt of any notice withdrawing a Bid shall be the time and date of receipt as determined by the Manager of Materials.
- B13.1.2 The City will assume that any one of the contact persons named in Paragraph 3 of Form A: Bid or the Bidder's authorized representatives named in Paragraph 12 of Form A: Bid, and only such person, has authority to give notice of withdrawal.
- B13.1.3 If a Bidder gives notice of withdrawal prior to the Submission Deadline, the Manager of Materials will:
 - (a) retain the Bid until after the Submission Deadline has elapsed;
 - (b) open the Bid to identify the contact person named in Paragraph 3 of Form A: Bid and the Bidder's authorized representatives named in Paragraph 12 of Form A: Bid; and
 - (c) if the notice has been given by any one of the persons specified in B13.1.3(b), declare the Bid withdrawn.
- B13.2 A Bidder who withdraws his Bid after the Submission Deadline but before his Bid has been released or has lapsed as provided for in B12.2 shall be liable for such damages as are imposed upon the Bidder by law and subject to such sanctions as the Chief Administrative Officer considers appropriate in the circumstances. The City, in such event, shall be entitled to all rights and remedies available to it at law, including the right to retain the Bidder's bid security.

B14. EVALUATION OF BIDS

- B14.1 Award of the Contract shall be based on the following bid evaluation criteria:
 - (a) compliance by the Bidder with the requirements of the Bid Opportunity, or acceptable deviation therefrom (pass/fail):
 - (b) qualifications of the Bidder and the Subcontractors, if any, pursuant to B9 (pass/fail);
 - (c) Total Bid Price:
 - (d) economic analysis of any approved alternative pursuant to B5.
- B14.2 Further to B14.1(a), the Award Authority may reject a Bid as being non-responsive if the Bid is incomplete, obscure or conditional, or contains additions, deletions, alterations or other irregularities. The Award Authority may reject all or any part of any Bid, or waive technical requirements or minor informalities or irregularities, if the interests of the City so require.
- B14.3 Further to B14.1(b), the Award Authority shall reject any Bid submitted by a Bidder who does not demonstrate, in his Bid or in other information required to be submitted, that he is responsible and qualified.
- B14.4 Further to B14.1(c), the Total Bid Price shall be the sum of the quantities multiplied by the unit prices for each item shown on Form B: Prices.
- B14.4.1 If there is any discrepancy between the Total Bid Price written in figures, the Total Bid Price written in words and the sum of the quantities multiplied by the unit prices for each item, the sum of the quantities multiplied by the unit prices for each item shall take precedence.
- B14.4.2 Further to B14.1(a), in the event that a unit price is not provided on Form B: Prices, the City will determine the unit price by dividing the Amount (extended price) by the approximate quantity, for the purposes of evaluation and payment.
- B14.4.3 The electronic Form B: Prices and the formulas imbedded in that spreadsheet are only provided for the convenience of Bidders. The City makes no representations or warranties as to the correctness of the imbedded formulas. It is the Bidder's responsibility to ensure the extensions of the unit prices and the sum of Total Bid Price performed as a function of the formulas within the electronic Form B: Prices are correct.

B15. AWARD OF CONTRACT

- B15.1 The City will give notice of the award of the Contract or will give notice that no award will be made.
- B15.2 The City will have no obligation to award a Contract to a Bidder, even though one or all of the Bidders are determined to be responsible and qualified, and the Bids are determined to be responsive.
- B15.2.1 Without limiting the generality of B15.2, the City will have no obligation to award a Contract where:
 - (a) the prices exceed the available City funds for the Work;
 - (b) the prices are materially in excess of the prices received for similar work in the past;
 - (c) the prices are materially in excess of the City's cost to perform the Work, or a significant portion thereof, with its own forces;
 - (d) only one Bid is received; or
 - (e) in the judgment of the Award Authority, the interests of the City would best be served by not awarding a Contract.
- B15.3 Where an award of Contract is made by the City, the award shall be made to the responsible and qualified Bidder submitting the lowest evaluated responsive Bid, in accordance with B14.
- B15.3.1 Following the award of contract, a Bidder will be provided with information related to the evaluation of his Bid upon written request to the Contract Administrator.

PART C - GENERAL CONDITIONS

CO. GENERAL CONDITIONS

- C0.1 The General Conditions for Construction (Revision 2006 12 15) are applicable to the Work of the Contract.
- C0.1.1 The General Conditions for Construction are available on the Information Connection page at The City of Winnipeg, Corporate Finance, Materials Management Division website at http://www.winnipeg.ca/matmgt/gen_cond.stm
- C0.2 A reference in the Bid Opportunity to a section, clause or subclause with the prefix "C" designates a section, clause or subclause in the *General Conditions for Construction*.

PART D - SUPPLEMENTAL CONDITIONS

GENERAL

D1. GENERAL CONDITIONS

D1.1 In addition to the General Conditions for Construction, these Supplemental Conditions are applicable to the Work of the Contract.

D2. SCOPE OF WORK

- D2.1 The Work to be done under the Contract shall consist of:
 - (a) Asphalt Pavement Reconstruction
 - (i) Duncan Street from Galt Avenue to George Avenue
 - (b) Concrete Pavement Reconstruction
 - (i) Hallet Street from Rover Avenue to Rover Avenue
 - (c) Crack & Seating of Existing Concrete Pavement
 - (i) Polson Avenue from Airlies Street to Sinclair Street
 - (d) Major Rehabilitation
 - (i) Donwood Drive from Pinecrest Bay West Leg to Rothesay Street
 - (ii) Kimberly Avenue from Henderson Highway to Brazier Street
 - (iii) Gilmore Avenue from Melonlea Cove East Leg to Raleigh Street
 - (iv) Polson Bay 1st West of Sinclair
 - (v) Polson Bay 2nd West of Sinclair
 - (vi) Polson Bay 1st East of McPhillips
 - (vii) Polson Bay 2nd East of McPhillips
 - (viii) Polson Bay 3rd East of McPhillips
- D2.2 The major components of the Work are as follows:
 - (a) Asphalt Pavement Reconstruction
 - (i) Renewal of existing concrete sidewalk
 - (ii) Planning of existing asphalt at intersections for tie-ins as required
 - (iii) Remove existing pavement
 - (iv) Excavation
 - (v) Compaction of existing sub-grade
 - (vi) Installation of catch basins and sewer service pipes
 - (vii) Installation of subdrains (Hallet Street)
 - (viii) Placement of separation geotextile fabric
 - (ix) Placement of sub-base and base course materials
 - (x) Adjustment of existing pavement and boulevard structures
 - (xi) Construct 180mm curb and gutter utilizing slip form paving equipment
 - (xii) Placement of asphalt (100mm average thickness)
 - (xiii) Boulevard restoration
 - (xiv) Placement of asphalt paving at tie-ins as required
 - (b) Concrete Pavement Reconstruction
 - (i) Renewal of existing concrete sidewalk
 - (ii) Installation of new concrete sidewalk
 - (iii) Planning of existing asphalt at intersections for tie-ins as required

- (iv) Remove existing pavement
- (v) Excavation
- (vi) Compaction of existing sub-grade
- (vii) Installation of catch basins and sewer service pipes
- (viii) Placement of separation geotextile fabric
- (ix) Placement of clay borrow sub-base and base course materials
- (x) Adjustment of existing pavement and boulevard structures
- (xi) Construct 150mm concrete pavement (reinforced)
- (xii) Construct 180mm barrier curb (separate) utilizing slip form paving equipment
- (xiii) Boulevard restoration
- (xiv) Placement of asphalt paving at tie-ins as required
- (c) Crack & Seating of Existing Concrete Pavement
 - (i) Complete sidewalk renewal
 - (ii) Complete removal of curb
 - (iii) Crack and seat existing pavement
 - (iv) Installation of catch basins/ catch pits, drainage connection pipe
 - (v) Complete curb renewal
 - (vi) Complete pavement patching/repairs
 - (vii) Planning of asphalt at intersections for tie-ins
 - (viii) Complete curb renewal at intersections
 - (ix) Placement of asphalt overlay complete with moisture/stress absorption fabric (115mm average thickness)
 - (x) Boulevard restoration
- (d) Major Rehabilitation
 - (i) Renewal of existing concrete sidewalk
 - (ii) Planning of existing asphalt at intersections for tie-ins as required
 - (iii) Installation of catch pits/catch basins and drainage connection/sewer service pipes
 - (iv) Concrete pavement repairs
 - (v) Renewal of existing curb
 - (vi) Renewal of existing curb utilizing slip form paving (Kimberly Avenue)
 - (vii) Adjustment of existing pavement and boulevard structures
 - (viii) Boulevard restoration
 - (ix) Placement asphalt overlay

(Kimberley Avenue and Gilmore Avenue average thickness – 75mm)

(Polson Bays average thickness - 90mm)

(Donwood Drive average thickness – 115mm)

(x) Placement of asphalt pavement tie-ins and approaches as required

D3. CONTRACT ADMINISTRATOR

D3.1 The Contract Administrator is:

Gary Campbell, C.E.T. Technologist III 106-1155 Pacific Avenue

Telephone No. (204) 794-4379 Facsimile No. (204) 986-5302

D3.2 At the pre-construction meeting, the Contract Administrator will identify additional personnel representing the Contract Administrator and their respective roles and responsibilities for the Work.

D4. CONTRACTOR'S SUPERVISOR

- D4.1 At the pre-construction meeting, the Contractor shall identify his designated supervisor and any additional personnel representing the Contractor and their respective roles and responsibilities for the Work.
- D4.2 At least two (2) business days prior to the commencement of any Work on the site, the Contractor shall provide the Contract Administrator with a phone number where the supervisor identified in D4.1 or an alternate can be contacted twenty-four (24) hours a day to respond to an emergency.

D5. NOTICES

- D5.1 Except as provided for in C23.2.2, all notices, requests, nominations, proposals, consents, approvals, statements, authorizations, documents or other communications to the Contractor shall be sent to the address or facsimile number identified by the Contractor in Paragraph 2 of Form A: Bid.
- D5.2 All notices, requests, nominations, proposals, consents, approvals, statements, authorizations, documents or other communications to the City, except as expressly otherwise required in D5.3, D5.4 or elsewhere in the Contract, shall be sent to the attention of the Contract Administrator at the address or facsimile number identified in D3.1.
- D5.3 Notwithstanding C21., all notices of appeal to the Chief Administrative Officer shall be sent to the attention of the Chief Financial Officer at the following address or facsimile number:

The City of Winnipeg Chief Financial Officer Administration Building, 3rd Floor 510 Main Street Winnipeg MB R3B 1B9

Facsimile No.: (204) 949-1174

D5.4 All notices, requests, nominations, proposals, consents, approvals, statements, authorizations, documents or other communications required to be submitted or returned to the City Solicitor shall be sent to the following address or facsimile number:

The City of Winnipeg Internal Services Department Legal Services Division Attn: City Solicitor 185 King Street, 3rd Floor Winnipeg MB R3B 1J1

Facsimile No.: (204) 947-9155

D6. FURNISHING OF DOCUMENTS

D6.1 Upon award of the Contract, the Contractor will be provided with five (5) complete sets of the Bid Opportunity. If the Contractor requires additional sets of the Bid Opportunity, they will be supplied to him at cost.

SUBMISSIONS

D7. AUTHORITY TO CARRY ON BUSINESS

D7.1 The Contractor shall be in good standing under The Corporations Act (Manitoba), or properly registered under The Business Names Registration Act (Manitoba), or otherwise properly registered, licensed or permitted by law to carry on business in Manitoba, or if the Contractor does not carry on business in Manitoba, in the jurisdiction where the Contractor does carry on business, throughout the term of the Contract, and shall provide the Contract Administrator with evidence thereof upon request.

D8. SAFE WORK PLAN

- D8.1 The Contractor shall provide the Contract Administrator with a Safe Work Plan at least five (5) Business Days prior to the commencement of any Work on the Site but in no event later than the date specified in C4.1 for the return of the executed Contract.
- D8.2 The Safe Work Plan shall be prepared and submitted in the format shown in the City's template which is available on the Information Connection page at The City of Winnipeg, Corporate Finance, Materials Management Division website at http://www.winnipeg.ca/matmgt/safety/default.stm

D9. INSURANCE

- D9.1 The Contractor shall provide and maintain the following insurance coverage:
 - (a) commercial general liability insurance, in the amount of at least two million dollars (\$2,000,000.00) inclusive, with The City of Winnipeg added as an additional insured, with a cross-liability clause, such liability policy to also contain contractual liability, unlicensed motor vehicle liability, non-owned automobile liability, broad form property damage cover and products and completed operations, to remain in place at all times during the performance of the Work and throughout the warranty period;
 - (b) automobile liability insurance for owned automobiles used for or in connection with the Work in the amount of at least two million dollars (\$2,000,000.00) at all times during the performance of the Work and until the date of Total Performance;
 - (c) an all risks Installation Floater carrying adequate limits to cover all machinery, equipment, supplies and/or materials intended to enter into and form part of any installation.
- D9.2 Deductibles shall be borne by the Contractor.
- D9.3 The Contractor shall provide the City Solicitor with a certificate(s) of insurance, in a form satisfactory to the City Solicitor, at least two (2) Business Days prior to the commencement of any Work but in no event later than the date specified in the C4.1 for the return of the executed Contract.
- D9.4 The Contractor shall not cancel, materially alter, or cause each policy to lapse without providing at least thirty (30) Calendar Days prior written notice to the Contract Administrator.

D10. PERFORMANCE SECURITY

- D10.1 The Contractor shall provide and maintain performance security until the expiration of the warranty period in the form of:
 - (a) a performance bond of a company registered to conduct the business of a surety in Manitoba, in the form attached to these Supplemental Conditions (Form H1: Performance Bond), in the amount of fifty percent (50%) of the Contract Price; or
 - (b) an irrevocable standby letter of credit issued by a bank or other financial institution registered to conduct business in Manitoba and drawn on a branch located in Winnipeg, in

- the form attached to these Supplemental Conditions (Form H2: Irrevocable Standby Letter of Credit), in the amount of fifty percent (50%) of the Contract Price; or
- (c) a certified cheque or draft payable to "The City of Winnipeg", drawn on a bank or other financial institution registered to conduct business in Manitoba, in the amount of fifty percent (50%) of the Contract Price.
- D10.1.1 Where the performance security is in the form of a certified cheque or draft, it will be deposited by the City. The City will not pay any interest on certified cheques or drafts furnished as performance security.
- D10.2 If the bid security provided in his Bid was not a certified cheque or draft pursuant to B10.1(c), the Contractor shall provide the City Solicitor with the required performance security within seven (7) Calendar Days of notification of the award of the Contract by way of letter of intent and prior to the commencement of any Work on the Site and in no event later than the date specified in the C4.1 for the return of the executed Contract.

D11. SUBCONTRACTOR LIST

D11.1 The Contractor shall provide the Contract Administrator with a complete list of the Subcontractors whom the Contractor proposes to engage (Form J: Subcontractor List) at or prior to a pre-construction meeting, or at least two (2) Business Days prior to the commencement of any Work on the Site but in no event later than the date specified in the C4.1 for the return of the executed Contract.

D12. DETAILED WORK SCHEDULE

- D12.1 The Contractor shall provide the Contract Administrator with a detailed work schedule at least two (2) Business Days prior to the commencement of any Work on the Site but in no event later than the date specified in the General Conditions for the return of the executed Contract.
- D12.2 The detailed work schedule shall consist of the following:
 - (a) a Gantt chart for the Work acceptable to the Contract Administrator.
- D12.3 Further to D12.2(a), the Gantt chart shall show the time on a weekly basis, required to carry out the Work of each trade, or specification division. The time shall be on the horizontal axis, and the type of trade shall be on the vertical axis.

SCHEDULE OF WORK

D13. COMMENCEMENT

- D13.1 The Contractor shall not commence any Work until he is in receipt of a letter of intent from the Award Authority authorizing the commencement of the Work.
- D13.2 The Contractor shall not commence any Work on the Site until:
 - (a) the Contract Administrator has confirmed receipt and approval of:
 - (i) evidence of authority to carry on business specified in D7;
 - (ii) evidence of the workers compensation coverage specified in C6.15;
 - (iii) the twenty-four (24) hour emergency response phone number specified in D4.2.
 - (iv) the Safe Work Plan specified in D8;
 - (v) evidence of the insurance specified in D9;
 - (vi) the performance security specified in D10;
 - (vii) the subcontractor list specified in D11;
 - (viii) the detailed work schedule specified in D12.

- (b) the Contractor has attended a pre-construction meeting with the Contract Administrator, or the Contract Administrator has waived the requirement for a pre-construction meeting.
- D13.3 The Contractor shall commence the Work on the Site within seven (7) Working Days of receipt of the letter of intent.
- D13.4 The City intends to award this Contract by April 30, 2010.
- D13.4.1 If the actual date of award is later than the intended date, the dates specified for Substantial Performance and Total Performance will be adjusted by the difference between the aforementioned intended and actual dates.

D14. WORKING DAYS

- D14.1 Further to C1.1(gg);
- D14.1.1 The Contract Administrator will determine daily if a Working Day has elapsed and will record his assessment. On a weekly basis the Contract Administrator will provide the Contractor with a record of the Working Days assessed for the preceding week. The Contractor shall sign each report signifying that he agrees with the Contract Administrator's determination of the Working Days assessed for the report period.
- D14.1.2 Work done to restore the Site to a condition suitable for Work, shall not be considered "work" as defined in the definition of a Working Day.
- D14.1.3 When the Work includes two or more major types of Work that can be performed under different atmospheric conditions, the Contract Administrator shall consider all major types of Work in determining whether the Contractor was able to work in assessing Working Days.

D15. RESTRICTED WORK HOURS

D15.1 Further to clause 3.10 of CW 1130, the Contractor shall require written permission forty-eight (48) hours in advance from the Contract Administrator for any work to be performed between 2000 hours and 0700 hours, or on Saturdays, Sundays, Statutory Holidays and or Civic Holidays.

D16. WORK BY OTHERS

- D16.1 Work by others on or near the Site will include but not necessarily be limited to:
 - (a) Various works on survey monuments by Geomatics Services Branch of the Planning Property and Development at various locations throughout the sites;
 - (b) Temporary overhead street lighting cables, moving of poles/bases and repair/relocation of underground street lighting cable if required by Manitoba Hydro;
 - (c) Water and Waste Department performing watermain renewal Work on Polson Bay 1st East of McPhillips Street, Polson Bay 1st West of Sinclair Street, Donwood Drive from Pinecrest Bay W. Leg to Rothesay Street and Kimberly Avenue from Henderson Highway to Brazier Street:
 - (d) Water and Waste Department performing sewer repairs on Polson Avenue;
 - (e) Parking Authority to relocate a parking pay station on Duncan Street.

D17. SEQUENCE OF WORK

- D17.1 Further to C6.1, the sequence of work shall comply with the following:
- D17.1.1 Providing that the Work on each street is completed in a similar order to the order that the Work was commenced in, the Contractor will be permitted to have a maximum of three (3) streets under construction at any one time. Completion of a street means that all of the

- necessary concrete, asphalt including approaches and landscaping Work is completed to the satisfaction of the Contract Administrator.
- D17.1.2 Where the Contractor utilizes two (2) or more crews that work independently on the same major component of the Work as identified in D2, the Contract Administrator may approve an increase to the maximum number of streets under construction at any time.
- D17.1.3 Placing the topsoil and finished grading of all boulevard and median areas shall be completed prior to commencing construction of asphaltic concrete overlays, including scratch courses.
- D17.1.4 Construction activity on Polson Bay 1st East of McPhillips Street shall not commence until construction of a watermain renewal, by others, is completed. This Work is expected to be completed by June14, 2010.
- D17.1.5 Construction activity on Polson Bay 1st West of Sinclair Street shall not commence until construction of a watermain renewal, by others, is completed. This Work is expected to be completed by June 14, 2010.
- D17.1.6 Construction activity on Donwood Drive from Pinecrest Bay W. Leg to Rothesay Street shall not commence until construction of a watermain renewal, by others, is completed. This Work is expected to be completed by July 19, 2010.
- D17.1.7 Construction activity on Kimberly Ave from Henderson Highway to Brazier Street shall not commence until construction of watermain renewal, by others, is completed. The Contract Administrator for this Work is Genivar (477-6650) and construction start dates are to be determined.

D18. SUBSTANTIAL PERFORMANCE

- D18.1 The Contractor shall achieve Substantial Performance within seventy-five (75) consecutive Working Days of the commencement of the Work as specified in D13.
- D18.2 When the Contractor considers the Work to be substantially performed, the Contractor shall arrange, attend and assist in the inspection of the Work with the Contract Administrator for purposes of verifying Substantial Performance. Any defects or deficiencies in the Work noted during that inspection shall be remedied by the Contractor at the earliest possible instance and the Contract Administrator notified so that the Work can be re-inspected.
- D18.3 The date on which the Work has been certified by the Contract Administrator as being substantially performed to the requirements of the Contract through the issue of a certificate of Substantial Performance is the date on which Substantial Performance has been achieved.

D19. TOTAL PERFORMANCE

- D19.1 The Contractor shall achieve Total Performance within eighty (80) consecutive Working Days of the commencement of the Work as specified in D13.
- D19.2 When the Contractor or the Contract Administrator considers the Work to be totally performed, the Contractor shall arrange, attend and assist in the inspection of the Work with the Contract Administrator for purposes of verifying Total Performance. Any defects or deficiencies in the Work noted during that inspection shall be remedied by the Contractor at the earliest possible instance and the Contract Administrator notified so that the Work can be re-inspected.
- D19.3 The date on which the Work has been certified by the Contract Administrator as being totally performed to the requirements of the Contract through the issue of a certificate of Total Performance is the date on which Total Performance has been achieved.

D20. LIQUIDATED DAMAGES

D20.1 If the Contractor fails to achieve Total Performance in accordance with the Contract by the day fixed herein for Total Performance, the Contractor shall pay the City one thousand five hundred

- dollars (\$1500.00) per Working Day for each and every Working Day following the day fixed herein for Total Performance during which such failure continues.
- D20.2 The amount specified for liquidated damages in D20.1 is based on a genuine pre-estimate of the City's damages in the event that the Contractor does not achieve Total Performance by the day fixed herein for same.
- D20.3 The City may reduce any payment to the Contractor by the amount of any liquidated damages assessed.

D21. SCHEDULED MAINTENANCE

- D21.1 The Contractor shall perform the following scheduled maintenance in the manner and within the time periods required by the Specifications:
 - (a) Sod Maintenance as specified in CW 3510-R9;
 - (b) Reflective Crack Maintenance as specified in CW 3250-R7.
- D21.2 Determination of Substantial Performance and Total Performance shall be exclusive of scheduled maintenance identified herein. All scheduled maintenance shall be completed prior to the expiration of the warranty period. Where the scheduled maintenance cannot be completed during the warranty period, the warranty period shall be extended for such period of time as it takes the Contractor to complete the scheduled maintenance.

CONTROL OF WORK

D22. JOB MEETINGS

- D22.1 Regular weekly job meetings will be held at the Site or location agreed to by both the Contract Administrator and the Contractor. These meetings shall be attended by a minimum of one representative of the Contract Administrator and one representative of the Contractor. Each representative shall be a responsible person capable of expressing the position of the Contract Administrator and the Contractor respectively on any matter discussed at the meeting including the Work schedule and the need to make any revisions to the Work schedule. The progress of the Work will be reviewed at each of these meetings.
- D22.2 The Contract Administrator reserves the right to cancel any job meeting or call additional job meetings whenever he deems it necessary.

D23. PRIME CONTRACTOR – THE WORKPLACE SAFETY AND HEALTH ACT (MANITOBA)

D23.1 Further to C6.24, the Contractor shall be the Prime Contractor and shall serve as, and have the duties of the Prime Contractor in accordance with The Workplace Safety and Health Act (Manitoba).

WARRANTY

D24. WARRANTY

D24.1 Notwithstanding C13.2, the warranty period shall begin on the date of Total Performance and shall expire one (1) years thereafter for Donwood Drive, Gilmore Avenue, Hallet Street, Polson Avenue, Polson Bays and Kimberly Avenue, and two (2) years thereafter for pavement reconstruction works, unless extended pursuant to C13.2.1 or C13.2.2, in which case it shall expire when provided for thereunder.

FORM H1: PERFORMANCE BOND (See D10)

KNOW ALL MEN BY THESE PRESENTS THAT				
(hereinafter called the "Principal"), and	(hereinafter called the "Principal"), and			
(hereinafter called the "Surety"), are held and firmly bound unto THE CITY OF WINNIPEG (hereinafter called the "Obligee"), in the sum of				
dollars (\$)			
of lawful money of Canada to be paid to the Obligee, or its successors or assigns, for the payr sum the Principal and the Surety bind themselves, their heirs, executors, administrators, successors, jointly and severally, firmly by these presents.				
WHEREAS the Principal has entered into a written contract with the Obligee for				
BID OPPORTUNITY NO. 1-2010				
Province of Manitoba/City of Winnipeg 2010 Residential Street Renewal Program Polson Aver Various Other Locations which is by reference made part hereof and is hereinafter referred to as the "Contract".	nue and			
NOW THEREFORE the condition of the above obligation is such that if the Principal shall:				
 (a) carry out and perform the Contract and every part thereof in the manner and within forth in the Contract and in accordance with the terms and conditions specified in the Contract and in a good, proper, workmanlike manner; (b) perform the Work in a good, proper, workmanlike manner; (c) make all the payments whether to the Obligee or to others as therein provided; (d) in every other respect comply with the conditions and perform the covenants con Contract; and (e) indemnify and save harmless the Obligee against and from all loss, costs, damages demands of every description as set forth in the Contract, and from all penalties, a claims, actions for loss, damages or compensation whether arising under "Total contract and the contract	contract; tained in the c, claims, and assessments, The Workers			
Compensation Act", or any other Act or otherwise arising out of or in any way conne performance or non-performance of the Contract or any part thereof during the Contract and the warranty period provided for therein;				
THEN THIS OBLIGATION SHALL BE VOID, but otherwise shall remain in full force and effect shall not, however, be liable for a greater sum than the sum specified above.	The Surety			
AND IT IS HEREBY DECLARED AND AGREED that the Surety shall be liable as Princi nothing of any kind or matter whatsoever that will not discharge the Principal shall operate as or release of liability of the Surety, any law or usage relating to the liability of Sureties to notwithstanding.	s a discharge			
IN WITNESS WHEREOF the Principal and Surety have signed and sealed this bond the				

_____ day of _____ , 20___ .

The City of Winnipeg Bid Opportunity No. 1-2010 Supplemental Conditions Page 10 of 13

Template Version: C420100203 - RW

SIGNED AND SEALED in the presence of:		
·	(Name of Principal)	
	Per:	(Seal)
(Witness as to Principal if no seal)	Per:	
	(Name of Surety)	
	By:(Attorney-in-Fact)	(Seal)

FORM H2: IRREVOCABLE STANDBY LETTER OF CREDIT (PERFORMANCE SECURITY) (See D10)

(Date)	
The City of Winnipeg Internal Services Department Legal Services Division 185 King Street, 3rd Floor Winnipeg MB R3B 1J1	
RE: PERFORMANCE SECURITY – BID OPPORTUNITY NO. 1-2010	
Province of Manitoba/City of Winnipeg 2010 Residential Street Renewal Program and Various Other Locations	Polson Avenue
Pursuant to the request of and for the account of our customer,	
(Name of Contractor)	,
(Address of Contractor)	
WE HEREBY ESTABLISH in your favour our irrevocable Standby Letter of Credit for a sin the aggregate	um not exceeding
	Canadian dollars.
This Standby Letter of Credit may be drawn on by you at any time and from time to demand for payment made upon us by you. It is understood that we are obligated un Letter of Credit for the payment of monies only and we hereby agree that we shall honour payment without inquiring whether you have a right as between yourself and our custom demand and without recognizing any claim of our customer or objection by the customer to	nder this Standby r your demand for ner to make such
The amount of this Standby Letter of Credit may be reduced from time to time only by amount by you or by formal notice in writing given to us by you if you desire such reduction or an made.	
Partial drawings are permitted.	
We engage with you that all demands for payment made within the terms and currence Letter of Credit will be duly honoured if presented to us at:	y of this Standby
(Address)	
and we confirm and hereby undertake to ensure that all demands for payment will be duly	honoured by us.

Subject to the condition hereinafter set forth, this Standby Letter of Credit will expire on

(Date)

It is a condition of this Standby Letter of Credit that it shall be deemed to be automatically extended from year to year without amendment from the present or any future expiry date, unless at least 30 days prior to the present or any future expiry date, we notify you in writing that we elect not to consider this Standby Letter of Credit to be renewable for any additional period.

This Standby Letter of Credit may not be revoked or amended without your prior written approval.

This credit is subject to the Uniform Customs and Practice for Documentary Credit (1993 Revision), International Chamber of Commerce Publication Number 500.

(Name	e of bank or financial institution)
Per:	
	(Authorized Signing Officer)
Per:	
	(Authorized Signing Officer)

FORM J: SUBCONTRACTOR LIST

(See D11)

Province of Manitoba/City of Winnipeg 2010 Residential Street Renewal Program Polson Avenue and Various Other Locations

Portion of the Work	<u>Name</u>	<u>Address</u>	
SURFACE WORKS:			
Supply of Materials:			
Geotextile Fabrics			
Sub-base and Base Course			
Concrete			
Top Soil/Sod			
Installation/Placement:			
Geotextile Fabrics			
Sub-base and Base Course			
Concrete			
Asphalt			
Top Soil/Sod			
Joint Sealant			
UNDERGROUND WORKS:			
Supply of Materials:			
Pre-cast Concrete Catch Pit/Catch Ba	asin/Risers		
Catch Pit/Catch Basin/Manhole Fram	es, Covers and Boxes		
Drainage Connection Pipes/Sewer Se	ervice Pipes/Corrugated Ste	el Pipes	
Watermain Valve/Service Boxes			
Subdrains			
Installation/Placement:			
Pre-cast Concrete Catch Pit/Catch Ba	asin/Risers		
Catch Pit/Catch Basin/Manhole Frames, Covers and Boxes			
Drainage Connection Pipes/Sewer Service Pipes/Corrugated Steel Pipes			

PART E - SPECIFICATIONS

GENERAL

E1. APPLICABLE SPECIFICATIONS AND DRAWINGS

- E1.1 These Specifications shall apply to the Work.
- E1.2 The City of Winnipeg Standard Construction Specifications in its entirety, whether or not specifically listed on Form B: Prices, shall apply to the Work.
- E1.2.1 The City of Winnipeg Standard Construction Specifications is available on the Information Connection page at The City of Winnipeg, Corporate Finance, Materials Management Division website at http://www.winnipeg.ca/matmgt/Spec/Default.stm
- E1.2.2 The version in effect three (3) Business Days before the Submission Deadline shall apply.
- E1.2.3 Further to C2.4(d), Specifications included in the Bid Opportunity shall govern over *The City of Winnipeg Standard Construction Specifications*.

E1.3 The following are applicable to the Work:

Drawing No.	Drawing Name/Title	Drawing (Original) Sheet
	Cover Sheet	<u>Size</u> A1
SE-10-15	Duncan Street from Galt Avenue to George Avenue – Asphalt Pavement Reconstruction and Associated Works From Sta. 0+92 to 1+97	A1
SE-10-6	Hallet Street from Rover Avenue to Rover Avenue - Concrete Pavement Reconstruction and Associated Works From Sta. 1+00 to 2+04	A1
SE-10-26	Polson Avenue from Airlies Street to Sinclair Street – Crack & Seating of Existing Concrete Pavement and Associated Works From Sta. 0+90 to 2+50	A1
SE-10-27	Polson Avenue from Airlies Street to Sinclair Street – Crack & Seating of Existing Concrete Pavement and Associated Works From Sta. 2+50 to 4+00	A1
SE-10-28	Polson Avenue from Airlies Street to Sinclair Street – Crack & Seating of Existing Concrete Pavement and Associated Works From Sta. 4+00 to 5+12	A1
SE-10-29	Polson Avenue Bays from McPhillips Street to Airlies Street – Major Rehabilitation and Associated Works	A1
SE-10-17	Donwood Drive from Pinecrest Bay West Leg to Rothesay Street - Major Rehabilitation and Associated Works From Sta. 1+00 to 2+50	A1
SE-10-18	Donwood Drive from Pinecrest Bay West Leg to Rothesay Street - Major Rehabilitation and Associated Works From Sta. 2+50 to 3+38	A1
SE-10-21	Gilmore Avenue from Melonlea Cove East Leg to Raleigh Street - Major Rehabilitation and Associated Works From Sta. 1+00 to 2+50	A1
SE-10-22	Gilmore Avenue from Melonlea Cove East Leg to Raleigh Street - Major Rehabilitation and Associated Works From Sta. 2+50 to 4+02	A1
SE-10-23	Kimberly Avenue from Henderson Highway to Brazier Street - Major Rehabilitation and Associated Works From Sta. 0+96 to Sta. 2+00	A1
SE-10-24	Kimberly Avenue from Henderson Highway to Brazier Street - Major Rehabilitation and Associated Works	A1

Drawing No.

Drawing Name/Title

Drawing (Original) Sheet
Size

From Sta. 2+00 to Sta. 3+50

SE-10-25

Kimberly Avenue from Henderson Highway to Brazier Street - A1

Major Rehabilitation and Associated Works
From Sta. 3+50 to Sta. 4+47

E2. GEOTECHNICAL REPORT

E2.1 Further to C3.1, the geotechnical report is provided to aid the Contractor's evaluation of the pavement structure and/or existing soil conditions. The geotechnical report is contained in Appendix 'A'.

E3. PROTECTION OF EXISTING TREES

- E3.1 The Contractor shall take the following precautionary steps to prevent damage from construction activities to existing boulevard trees within the limits of the construction area:
 - (a) The Contractor shall not stockpile materials and soil or park vehicles and equipment on boulevards within 2 metres of trees.
 - (b) Trees identified to be at risk by the Contract Administrator are to be strapped with 25 x 100 x 2400mm wood planks, or suitably protected as approved by the Contract Administrator.
 - (c) Excavation shall be performed in a manner that minimizes damage to the existing root systems. Where possible, excavation shall be carried out such that the edge of the excavation shall be a minimum of 1.5 times the diameter (measured in inches), with the outcome read in feet, from the closest edge of the trunk. Where roots must be cut to facilitate excavation, they shall be pruned neatly at the face of excavation.
 - (d) Operation of equipment within the dripline of the trees shall be kept to the minimum required to perform the work required. Equipment shall not be parked, repaired, refuelled; construction materials shall not be stored, and earth materials shall not be stockpiled within the driplines of trees. The dripline of a tree shall be considered to be the ground surface directly beneath the tips of its outermost branches. The Contractor shall ensure that the operations do not cause flooding or sediment deposition on areas where trees are located.
 - (e) Work on-site shall be carried out in such a manner so as to minimize damage to existing tree branches. Where damage to branches does occur, they shall be neatly pruned.
- E3.2 All damage to existing trees caused by the Contractor's activities shall be repaired to the requirements and satisfaction of the Contract Administrator and the City Forester or his designate.
- E3.3 No separate measurement or payment will be made for the protection of trees.
- E3.4 Except as required in clause E3.1(c) and E3.1(e), Elm trees shall not be pruned at any time between April 1 and July 31.

E4. TRAFFIC CONTROL

- E4.1 Further to clauses 3.6 and 3.7 of CW 1130:
 - (a) Where directed, the Contractor shall construct and maintain temporary asphalt ramps to alleviate vertical pavement obstructions such as manholes and planing drop-offs to the satisfaction of the Contract Administrator. Payment shall be in accordance with CW3410.
 - (b) In accordance with the Manual of Temporary Traffic Control in Work Areas on City Streets, the Contractor ("Agency" in the manual) shall make arrangements with the Traffic Services Branch of the City of Winnipeg to place all temporary regulatory signs. The Contractor shall bear all costs associated with the placement of temporary traffic control devices by

the Traffic Services Branch of the City of Winnipeg in connection with the works undertaken by the Contractor.

E5. TRAFFIC MANAGEMENT

- E5.1 Further to clause 3.7 of CW 1130:
- E5.1 Further to clause 3.7 of CW 1130:
- E5.1.1 The Contractor shall schedule construction activities to meet the following:
 - (a) Polson Avenue, Polson Avenue Bays, Donwood Drive and Gilmore Avenue at least one lane for local access traffic shall be maintained along this street during construction. At least one intersection on adjacent bays shall be open at a time.
 - (b) Polson Avenue, Polson Avenue Bays, Donwood Drive and Gilmore Avenue local access and/or bus traffic shall be maintained when possible as determined by the Contract Administrator. The road shall be closed to traffic only with the approval of the Contract Administrator.
 - (c) All streets will be closed to through traffic. Local access and/or bus traffic shall be maintained. The Contractor shall sign the street "Road Closed Local Access Only" in accordance with the Manual of Temporary Traffic Control.
 - (d) Hallet Street and Duncan Street will be closed to all traffic. The Contractor shall sign the street "Road Closed" in accordance with the Manual of Temporary Traffic Control.
 - (e) Kimberly Avenue from Henderson Highway to Brazier Street the Contractor shall schedule construction activities to meet the following:
 - Maintain one lane of one-way traffic (westbound) during westbound construction and eastbound construction;
 - Detour signs shall be placed at the Henderson Highway end directing traffic wishing to travel eastbound to take detour via Helmsdale Avenue and Brazier Street;
 - iii) Intersecting streets access shall be maintained at all times.
 - (f) Intersecting street and private approach access shall be maintained at all times.
- E5.1.2 Should the Contractor be unable to maintain an existing access to a residence or business, he shall review the planned disruption with the business or residence and the Contract Administrator, and take reasonable measures to minimize the impact. The Contractor shall provide a minimum of 24 hours notification to the affected residence or business and the Contract Administrator, prior to disruption of access.
- E5.1.3 Pedestrian and ambulance/emergency vehicle access must be maintained at all times.

E6. REFUSE AND RECYCLING COLLECTION

E6.1 While access to refuse and/or recycling collection vehicles is restricted, on collection day(s) the Contractor shall move all of the affected property owners refuse and/or recycling materials to a nearby common area, prior to an established time, in accordance with E6.2 to permit the normal collection vehicles to collect the materials. Immediately following recycling collection the Contractor shall return recycling receptacles to the addresses marked on the receptacles.

E6.2 Collection Schedule:

Duncan Street from Galt Avenue to George Avenue (Asphalt Reconstruction).

No garbage pick up on Duncan (private) George Ave Recycling day 5, Cart pick for

residential garbage on Wednesday.- carts to be accessible and placed for pick up

Collection Time: 7:00 am to 6:00 pm

Collection Day(s):

Common Collection Area: Front street pick up north of George Ave.

Hallet Street from Rover Avenue to Rover Avenue (Concrete Reconstruction)

Collection Day(s): Recycling day 5, residential garbage when required (autobin)

Collection Time: 7:00 am to 6:00 pm for recycling, residential garbage when required

Common Collection Area: Back lane pick up

Donwood Drive from Pinecrest Bay West Leg to Rothesay Street (Major Rehabilitation with Asphalt Overlay)

Collection Day(s): Garbage day and recycling day 1

Collection Time: 7:00 am to 6:00 pm

Front street pick up, access required on Pinecrest bay or move for pick up access.

Common Collection Area: Access required north Donwood for pick up or move for pick up access

Kimberly Avenue from Henderson Highway to Brazier Street (Major Rehabilitation with Asphalt Overlay)

Collection Day(s): Garbage day and recycling day 2

Collection Time: 7:00 am to 6:00 pm

Common Collection Area: Pick up in back lane.

Gilmore Avenue from Melonlea Cove East Leg to Raleigh Street (Major Rehabilitation with Asphalt Overlay)

Collection Day(s): Garbage day and recycling day 1

Collection Time: 7:00 am to 6:00 pm

Pick up in front street, access required along Gilmore Ave north and south sides,

Common Collection Area: access to Serenity cove required or move for pick up access

Polson Avenue from Airlies Street to Sinclair Street (Crack and Seat with Asphalt Overlay)

Collection Day(s): Recycling day 3, residential garbage when required (autobin)

Collection Time: 7:00 am to 6:00 pm

Common Collection Area: Back lane pick up

Polson Bay – 1st West of Sinclair (Major Rehabilitation with Asphalt Overlay)

Collection Day(s): Recycling day 3, residential garbage when required (autobin)

Collection Time: 7:00 am to 6:00 pm

Common Collection Area: Back lane pick up

Polson Bay – 2nd West of Sinclair (Major Rehabilitation with Asphalt Overlay)

Collection Day(s): Recycling day 3, residential garbage when required (autobin)

Collection Time: 7:00 am to 6:00 pm

Common Collection Area: Back lane pick up

Polson Bay – 1st East of McPhillips (Major Rehabilitation with Asphalt Overlay)

Collection Day(s): Recycling day 3, residential garbage when required (autobin)

Collection Time: 7:00 am to 6:00 pm

Common Collection Area: Back lane pick up

Polson Bay – 2nd East of McPhillips (Major Rehabilitation with Asphalt Overlay)

Collection Day(s): Recycling day 3, residential garbage when required (autobin)

Collection Time: 7:00 am to 6:00 pm

Common Collection Area: Back lane pick up

Polson Bay – 3rd East of McPhillips (Major Rehabilitation with Asphalt Overlay)

Collection Day(s): Recycling day 3, residential garbage when required (autobin)

Collection Time: 7:00 am to 6:00 pm

Common Collection Area: Back lane pick up

E6.3 No measurement or payment will be made for the work associated with this specification.

E9. WATER OBTAINED FROM THE CITY

E9.1 Further to clause 3.7 of CW 1120, the Contractor shall pay for all costs, including sewer charges, associated with obtaining water from the City in accordance with the Waterworks and Sewer By-laws.

E10. INFRASTRUCTURE SIGNS

E10.1 The Contractor shall obtain infrastructure signs from the Traffic Services Sign Shop at 421 Osborne Street. The Contractor shall mount each sign securely to a rigid backing material approved by the Contract Administrator. The Contractor shall fasten each sign to a suitable support and erect and maintain one sign at each street as directed by the Contract Administrator. When the Contract Administrator considers the Work on the street complete, the Contractor shall remove and dispose of the signs and supports. No measurement for payment will be made for performing all operations herein described and all other items incidental to the work described

E11. CRACK AND SEATING OF EXISTING CONCRETE PAVEMENT

DESCRIPTION

E11.1 General

E11.1.1 This specification covers the crack and seating of existing concrete pavements.

E11.2 Definitions

- E11.2.1 Proof Rolling applying of a dynamic load to a concrete pavement with the intent of cracking and embedding the cracked concrete into the existing base.
- E11.3 Referenced Standard Construction Specifications
 - (a) CW 3110 Sub-Grade, Sub-Base and Base Course Construction.
 - (b) CW 3240 Renewal of Existing Curbs
 - (c) CW 3310 Portland Cement Concrete Pavement Works

CONSTRUCTION METHODS

- E11.4 Curb Removal and Saw-Cutting
- E11.4.1 Remove curb flush with existing pavement.
- E11.4.2 Saw cut full depth at approaches and intersections to isolate approaches and intersections from pavement to be cracked and seated. Saw cut full depth along longitudinal joint.
- E11.5 Crack and Seating
- E11.5.1 The equipment for the crack and seating will be a roller having a single axle, unless approved otherwise by the Contract Administrator. The single axle roller will have a maximum of four (4) pneumatic tire wheels and the wheels will be evenly spaced in one line across the width of the roller and be arranged so that each wheel will carry an approximate equal load when operated over an uneven surface. The centre-to-centre spacing between adjacent wheels will not exceed 800 millimetres. The roller equipment will have a suitable body for ballast loading with a minimum capacity of 40 tonnes and the ability to add additional ballast to a max capacity of 60 tonnes.
- E11.5.2 Complete initial proof rolling of the concrete pavement with the equipment specified in accordance with Clause E11.5.1 of this specification.
- E11.5.3 Complete passes as necessary to ensure that the equipment has contacted the entire pavement surface.
- E11.5.4 Undertake second proof rolling as directed by the Contract Administrator.
- E11.5.5 Loading requirements for each proof rolling will be identified by the Contract Administrator.
- E11.5.6 Avoid proof rolling in areas of instability. Remove existing concrete pavement in areas of instability in accordance with the drawings and with Section 3.1 of CW 3110.
- E11.5.7 One rolling cycle will consist of two complete proof rolling applications to the pavement surface.
- E11.5.8 Complete partial depth saw-cuts at 2/3 the depth of the existing concrete pavement at locations as directed by the Contract Administrator.
- E11.5.9 Complete additional rolling cycles and partial depth saw-cuts until the existing concrete pavement has been cracked to a minimum of 300 millimetres to a maximum of 600 millimetres pieces and the pavement has been seated into the sub-base, as directed by the Contract Administrator.
- E11.5.10 Install curb in accordance with CW 3240.

MEASUREMENT AND PAYMENT

- E11.6 Crack and Seating Pavement
- E11.6.1 Crack and seating of existing concrete pavement will be measured on an area basis and paid for at the Contract Unit Price per square metre for "Crack and Seating Pavement".

 The area to be paid for will be the total number of square metres of existing concrete

- pavement cracked and seated in one rolling cycle, in accordance with this specification, accepted and measured by the Contract Administrator.
- E11.6.2 Additional rolling cycles will be measured and paid for as "Crack and Seating Pavement" in accordance with Section E11.6.1 of this specification.
- E11.6.3 Saw-cutting of the existing concrete pavement along the longitudinal joint and at approaches and intersections will be included in the payment for "Crack and Seating Pavement".
- E11.7 Partial Depth Saw-Cutting
- E11.7.1 Partial depth saw-cutting will be measured on a length basis and paid for at the Contract Unit Price per metre for "Partial Depth Saw-Cutting". The length to be paid for will be the total number of metres of existing concrete pavement saw-cut in accordance with this specification, accepted and measured by the Contract Administrator.
- E11.8 Curb Renewal
- E11.8.1 Curb renewal will be paid in accordance with CW 3240.

E12. SUPPLY AND INSTALLATION OF MOISTURE BARRIER/STRESS ABSORPTION GEOTEXTILE FABRIC

DESCRIPTION

- E12.1 General
- E12.1.1 This specification covers the supply and installation of Moisture Barrier/Stress Absorption Geotextile.
- E12.1.2 Referenced Standard Construction Specifications
 - (a) CW 3130 Supply and Installation of Geotextile Fabrics.
 - (b) CW 3410 Asphaltic Concrete Pavement Works.

MATERIALS

- E12.2 Mill Certificate and Bill of Lading
- E12.2.1 Provide mill certificate and bill of lading in accordance with Section 2 of CW 3130.
- E12.3 Storage and Handling
- E12.3.1 Store and handle material in accordance with Section 2 of CW 3130.
- E12.4 Moisture Barrier/Stress Absorption Geotextile Fabric
- E12.4.1 Geotextile fabric will be non-woven.
- E12.4.2 All physical property requirements are minimum average roll values determined in accordance with ASTM 4759. The moisture barrier/stress absorption geotextile fabric will meet or exceed the standards as follows:

PROPERTY	STANDARD	TEST METHOD
Grab Tensile Strength	0.40 kN	ASTM D4632
Grab Elongation	50%	ASTM D4632
Mullen Burst	1240 kPa	ASTM D3786

E12.4.3 Acceptable products will be Amoco-Petromat 4599, MIRAFI MIRAPAVE 400, NILEX-9W99 or an approved equal.

Specifications Page 8 of 21

E12.5 Tack Coat

E12.5.1 Tack coat will be 150 – 200 asphalt cement supplied in accordance with Clause 5.4.2 of CW 3410.

CONSTRUCTION METHODS

F126 G	en	ρr	·a
--------	----	----	----

- E12.6.1 Install moisture barrier/stress absorption geotextile fabric at the locations as shown on the Drawings or as directed by the Contract Administrator.
- E12.6.2 Proceed with installation upon completion and acceptance of the asphalt levelling course.
- E12.6.3 Ensure pavement surface is clean and free of all dirt, water, oil or foreign materials.
- E12.6.4 Apply tack coat with a distribution truck in accordance with manufacturer's specifications and recommendations. Ensure uniform coverage of entire pavement surface.
- E12.6.5 Install geotextile fabric in accordance with the manufacturer's specifications and recommendations.
- E12.6.6 Only construction equipment required to place the final asphalt surface course will be allowed to travel on the exposed geotextile fabric.
- E12.6.7 Replace damaged or improperly placed geotextile fabric.
- E12.6.8 All fabric installed must be covered with asphalt the same day.
- E12.6.9 Commence placement of asphalt material after the fabric has been placed over the full width of the pavement surface and accepted by the Contract Administrator.
- E12.6.10 Ensure temperature of asphalt material does not exceed the melting point of the fabric.

MEASUREMENT AND PAYMENT

- E12.7 Moisture Barrier/Stress Absorption Geotextile Fabric
- E12.7.1 Supply and installation of Moisture Barrier/Stress Absorption Geotextile Fabric will be measured on an area basis and paid for at the Contract Unit Price per square metre for "Moisture Barrier/Stress Absorption Geotextile Fabric". The area to be paid for will be the total number of square metres of geotextile fabric supplied and installed in accordance with this specification, accepted and measured by the Contract Administrator.
- E12.7.2 The supply and application of the tack coat will be included in the payment for "Moisture Barrier/Stress Absorption Geotextile Fabric".

E13. PATCHING OF EXISTING PAVEMENT

DESCRIPTION

- E13.1 General
- E13.1.1 This specification covers patching of existing concrete pavement in preparation for an asphalt overlay.
- E13.1.2 Referenced Standard Construction Specifications
 - (a) CW 3110 Sub-Grade, Sub-Base and Base Course Construction.
 - (b) CW 3130 Supply and Installation of Geotextile Fabrics.
 - (c) CW 3410 Asphaltic Concrete Pavement Works.

The City of Winnipeg Specifications
Bid Opportunity No. 1-2010 Page 9 of 21

MATERIALS

- E13.2 Crushed Sub-Base Material
- E13.2.1 Crushed Sub-base material will have a maximum aggregate size of 50 millimetre and be supplied in accordance with Section 2.1 of CW 3110.
- E13.3 Geotextile Fabric
- E13.3.1 Geotextile fabric will be supplied in accordance with Section 2 of CW 3130.
- E13.4 Asphalt Material
- E13.4.1 Asphalt material will be Type 1A and will be supplied in accordance with Sections 5 and 6 of CW 3410.

CONSTRUCTION METHODS

- E13.5 General
- E13.5.1 Remove existing concrete pavement to a minimum width of 1.5 metres at locations as shown on the Drawings or as directed by the Contract Administrator in accordance with Section 3.1 of Specification CW 3110.
- E13.5.2 Excavate to a depth of 350 millimetres below the top of the existing pavement.
- E13.5.3 Compact existing sub-grade to a minimum of 95% Standard Proctor Density.
- E13.5.4 Place separation/reinforcement geotextile fabric in accordance with Specification CW 3130.
- E13.5.5 Place and compact crushed sub-base material in accordance with CW 3110 to a 300 millimetres compacted depth. Compact to a minimum of 100% Standard Proctor Density.
- E13.5.6 Place and compact asphalt material to a 50 millimetres compacted depth matching the top of the existing concrete pavement. Compact to an average of 95% percent of the 75 Blow Marshall Density of the paving mixture with no individual test being less than 90% percent.
- E13.5.7 Each layer must be levelled and accepted by the Contract Administrator before the succeeding layer may be placed.
- E13.5.8 Additional excavation and placement of sub-base material beyond the identified pavement structure will be completed in accordance with CW 3110 as directed by the Contract Administrator.

MEASUREMENT AND PAYMENT

- E13.6 Pavement Patching
- E13.6.1 Pavement patching will be measured on an area basis and paid for at the Contract Unit Price per square metre for "Pavement Patching". The area to be paid for will be the total number of square metres of pavement patched in accordance with this specification, accepted and measured by the Contract Administrator.

E14. SUPPLY AND INSTALLATION OF PAVEMENT REPAIR FABRIC

DESCRIPTION

- E14.1 General
- E14.1.1 This specification covers the supply and installation of pavement repair fabric.
- E14.1.2 Referenced Standard Construction
 - (a) CW 3130 Supply and Installation of Geotextile Fabrics.

MATERIALS

- E14.2 Storage and Handling
- E14.2.1 Store and handle material in accordance with Section 2 of CW 3130.
- E14.3 Pavement Repair Fabric
- E14.3.1 Pavement repair fabric will be Glas Grid Road Reinforcement Mesh Style 8501 or approved equal.

CONSTRUCTION METHODS

- E14.4 General
- E14.4.1 Install pavement repair fabric at random locations as directed by the Contract Administrator.
- E14.4.2 The extent of the placement limits and quantities required will be determined by the Contract Administrator and provided 48 hours prior to the placement of asphalt.
- E14.4.3 Proceed with installation upon completion and acceptance of the asphalt levelling course.
- E14.4.4 Install fabric in accordance with the manufacturer's specifications and recommendations.
- E14.4.5 Only construction equipment required to place the final asphalt surface course will be allowed to travel on the exposed fabric.
- E14.4.6 Replace damaged or improperly placed fabric.
- E14.4.7 Ensure temperature of the asphalt material does not exceed the melting point of the fabric.

MEASUREMENT AND PAYMENT

- E14.5 Pavement Repair Fabric
- E14.5.1 The supply and installation of the pavement repair fabric will be measured on an area basis and paid for at the Contract Unit Price per square metre for "Pavement Repair Fabric".

 The area to be paid for will be the total number of square metres of pavement repair fabric supplied and installed in accordance with this specification, accepted and measured by the Contract Administrator.

E15. SUPPLY AND INSTALL DETECTABLE WARNING SURFACE TILES

DESCRIPTION

E15.1 This specification covers the supply and installation of detectable warning surface tiles in sidewalk ramps and multi-use path ramps.

SPECIFICATIONS AND DRAWINGS

- E15.2 Referenced Standard Construction Specifications and Standard Details
 - (a) CW 3235 Renewal of Existing Miscellaneous Concrete Slabs
 - (b) CW 3240 Renewal of Existing Curbs
 - (c) CW 3310 Portland Cement Concrete Pavement Works
 - (d) CW 3325 Portland Cement Concrete Sidewalk
 - (e) SD-229C Curb Ramp for Concrete Pavement
 - (f) SD-229D Curb Ramp for Asphalt Overlay
- E15.3 Attached; SDE Drawings and Installation Manual
 - (a) SDE-229A Curb Ramp Layout for Intersections

- (b) SDE-229AA Detectable Warning Surface in Curb Ramps for Intersections
- (c) SDE-229AB Curb Ramp Layout for Offset Intersections
- (d) SDE-229BB Detectable Warning Surface in Curb Ramps for Medians
- (e) SDE-229E Curb Ramp Depressed Curb
- (f) Manufacturer's Installation Manual Armor-Tile Cast in Place Inline Dome Detectable/Tactile Warning Surface Tile.

MATERIALS

E15.4 Acceptable products for:

Sidewalks: 2'x 4' (610 x 1220mm) Armor-Tile Cast in Place (yellow) Multi-use paths: 2'x 5' (610 x 1520mm) Armor-Tile Cast in Place (yellow)

Available from:

Engineered Plastics Inc. 1400 Cornwall Road Unit 6 Oakville, Ontario L6J 7W5

Attention: Manny Burgio

Ph: 800-682-2525 Fax: 800-769-4463

or

Alsip's Building Products 1 Cole Avenue Winnipeg, Manitoba

Attention: Jason Alsip

Ph. 204-667-3330

- E15.4.1 Detectable warning surface tiles shall be Highway Yellow (USA) or Safety Yellow (Canada).
- E15.4.2 Detectable warning surface tiles shall be cast in place type.
- E15.4.3 Truncated domes on detectable warning surface tiles shall be in accordance with ADA Accessibility Guidelines (ADAAG).

CONSTRUCTION METHODS

E15.5	General
-------	---------

- E15.5.1 Construct curb ramps, sidewalk ramps and multi-use path in accordance with referenced Standard Construction Specifications, Standard Details, and SDE drawings (attached).
- E15.5.2 Construct the lip of the depressed curb in accordance with SDE 229E.
- E15.5.3 Construct sidewalk ramp grades in accordance with SD-229C and SD-229D.
- E15.5.4 Install one 610x1220mm tile for each curb ramp for sidewalks.
- E15.5.5 Install the detectable warning surface tile in accordance with the amended Manufacturer's Installation Manual (attached). Drill additional 6mm air vent holes in ribs under the tile as required and use vibration to help seat the tile and to facilitate the installation process.
- E15.5.6 Orient the detectable warning surface tiles according to the referenced drawings in this specification or as directed by the Contract Administrator.

- E15.6 Medians and Refuge Islands:
- E15.6.1 Where the distance from back of curb to back of curb is 1.8m or greater, install one detectable warning surface tile 50mm from each curb.
- E15.6.2 Where the distance from back of curb to back of curb is less than 1.32m, fill the area between the curbs with detectable warning surface tile(s).
- E15.7 Multi-use Paths
- E15.7.1 Construct a curb ramp with a 2.0m depressed curb in accordance with SDE-229E.
- E15.7.2 Construct a concrete sidewalk ramp 2.0m wide and 0.90m deep in accordance with SD-229C and SD-229D, to receive the tile.
- E15.7.3 Install one 610 x 1520mm tile for each curb ramp for multi-use paths.
- E15.7.4 Place the short edge of the tile parallel to the path and 50mm from the back of the depressed curb, centered on the depressed curb
- E15.7.5 If the width of the asphalt path is greater than the width of the concrete sidewalk ramp, path Construct a 1m long taper, or other length as required, to narrow the width of the asphalt path to meet the 2.0m wide concrete sidewalk ramp, as directed by the Contract Administrator.

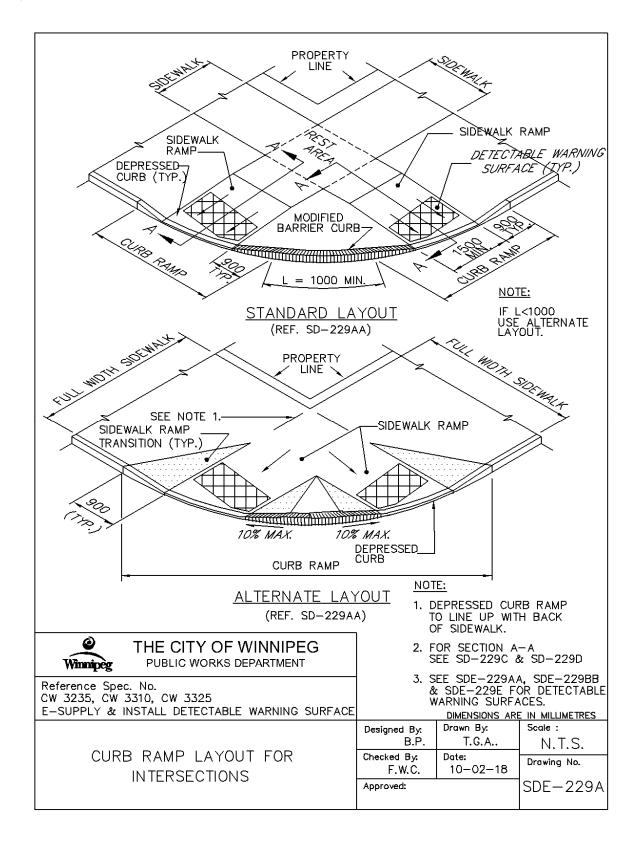
MEASUREMENT AND PAYMENT

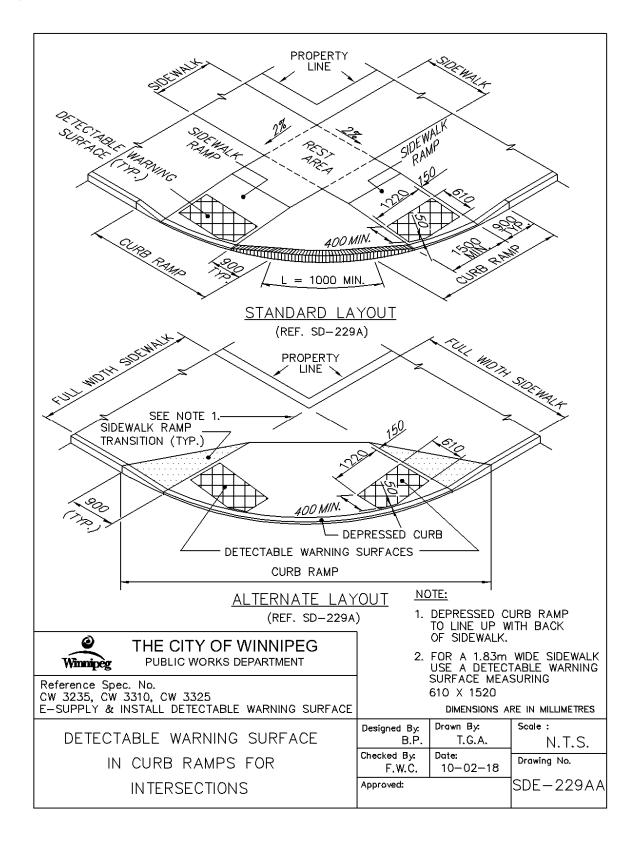
E15.8 Supply and installation of detectable warning surface tiles will be measured on a unit basis and paid for at the Contract Unit Price per unit for "Items of work" listed here below. The number of units to be paid for will be the total number of detectable warning surfaces supplied and installed in accordance with this specification, accepted and measured by the Contract Administrator.

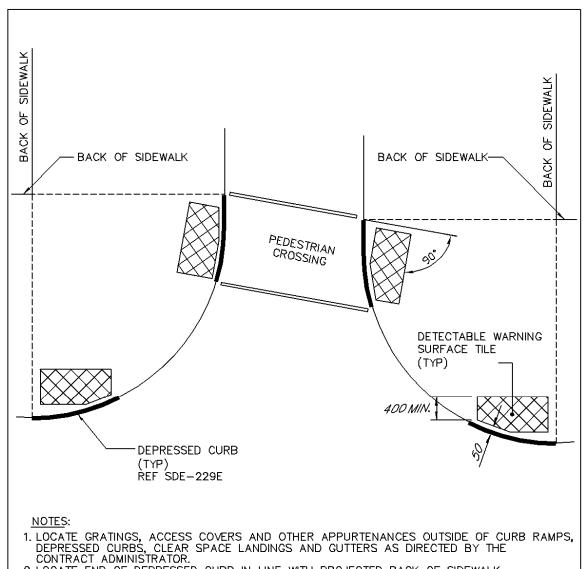
Detectable Warning Surfaces:

- (a) 2' x 4' Armor Tile Cast in Place (Yellow)
- (b) 2' x 5' Armor Tile Cast in Place (Yellow)
- E15.8.1 The area under the detectable warning surface tile is part of the sidewalk ramp and will be paid in accordance with CW 3235 and CW 3325.
- E15.8.2 The sidewalk ramp will be paid as 100mm sidewalk in accordance with CW 3235 or CW 3325.
- E15.8.3 Curb ramp will be paid in accordance with CW 3240 or CW 3310.

DRAWINGS AND INSTALLATION MANUAL

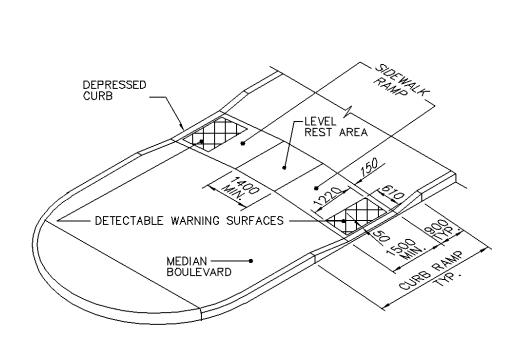






2. LOCATE END OF DEPRESSED CURB IN LINE WITH PROJECTED BACK OF SIDEWALK.

THE CITY OF WINNIPEG Winnipeg PUBLIC WORKS DEPARTMENT			
Reference Spec. No. CW 3235, CW 3310, CW 3325 E-SUPPLY & INSTALL DETECTABLE WARNING SURFACE		DIMENSIONS	ARE IN MILLIMETRES
	Designed By: B.P.	Drawn By: T.G.A.	Scale : N.T.S.
CURB RAMP LAYOUT FOR OFFSET INTERSECTIONS	Checked By: F.W.C.	Date: 10-02-18	Drawing No.
	Approved:		SDE-229AB



MEDIAN SIDEWALK CROSSING (REF. SD-229B)

NOTE:

- 1. FOR NARROW MEDIANS AND REFUGE ISLANDS < 1.32m IN WIDTH, PLACE PLACE DETECTABLE WARNING SURFACE FULL WIDTH BETWEEN CURBS.
- 2. DETECTABLE WARNING SURFACE SHALL NOT BE PLACED AT PRIVATE APPROACHES OR ALLEYS.
- 3. FOR A 1.83m WIDE SIDEWALK, USE A DETECTABLE WARNING SURFACE TILE MEASURING 610 X 1520.



THE CITY OF WINNIPEG

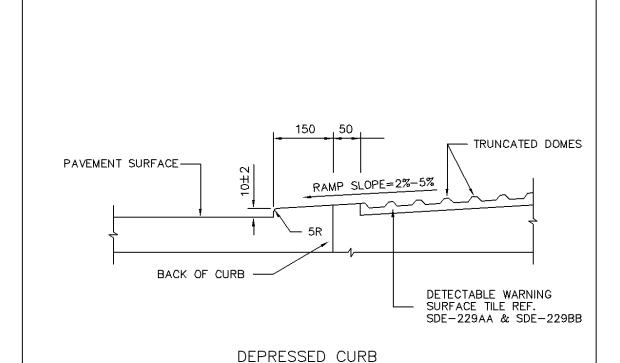
PUBLIC WORKS DEPARTMENT

Reference Spec. No. CW 3235, CW 3310, CW 3325 E-SUPPLY & INSTALL DETECTABLE WARNING SURFACE

DIMENSIONS ARE IN MILLIMETRES

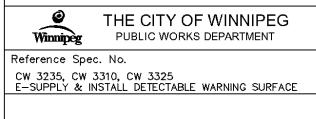
DETECTABLE WARNING SURFACE
IN CURB RAMPS FOR
MEDIANS

Designed By: B.P.	Drawn By: T.G.A.	Scale: N.T.S.
Checked By: F.W.C.	Date: 10-12-18	Drawing No.
Approved:		SDE-229BB



NOTES:

- 1) SIDEWALK RAMP SURFACE SHALL BE GIVEN A PARALLEL TEXTURED BROOM FINISH.
- 2) INSTALL DETECTABLE WARNING SURFACE SO THAT THE TOP OF THE TRUNCATED DOMES ARE FLUSH WITH THE SURFACE FO THE ADJACENT SIDEWALK.



CURB RAMP
DEPRESSED CURB

DIMENSIONS ARE IN MILLIMETRES

Designed By: B.P.	Drawn By: T.G.A.	Scale : N.T.S.
Checked By: F.W.C.	Date: 10-02-18	Drawing No.
Approved:		SDE-229E

Manufacturer's Installation Manual Armor-Tile Cast In Place Inline Dome Detectable/Tactile Warning Surface Tile

- A. During Cast In Place Detectable/Tactile Warning Surface Tile installation procedures, ensure adequate safety guidelines are in place and that they are in accordance with the applicable industry and government standards.
- B. The specifications of the structural embedment flange system and related materials shall be in strict accordance with the contract documents and the guidelines set by their respective manufacturers. Not recommended for asphalt applications.
- C. The physical characteristics of the concrete shall be consistent with the contract specifications while maintaining a slump range of 4 7 to permit solid placement of the Cast In Place Detectable/Tactile Warning Surface Tile system. An overly wet mix will cause the tile to float. Under these conditions, suitable weights such as 2 concrete blocks or sandbags (25 lb) shall be placed on each tile.
- D. Prior to placement of the Cast In Place Detectable/Tactile Warning Surface Tile system, the contract drawings shall be reviewed.
- E. The concrete pouring and finishing operations require typical mason's tools, however, a 4' long level with electronic slope readout, 25 lb. weights, and a large non-marring rubber mallet are specific to the installation of the Cast In Place Detectable/Tactile Warning Surface Tile system. A vibrating mechanism such as that manufactured by Vibco can be employed, if desired. The vibrating unit should be fixed to a soft base such as wood, at least 1 foot square.
- F. The factory-installed plastic sheeting must remain in place during the entire installation process to prevent the splashing of concrete onto the finished surface of the tile.
- G. When preparing to set the tile, it is important that NO concrete be removed in the area to accept the tile. It is imperative that the installation technique eliminates any air voids under the tile. Holes in the tile perimeter allow air to escape during the installation process. Concrete will flow through the large holes in each embedment flange on the underside of the tile. This will lock the tile solidly into the cured concrete.
- H. The concrete shall be poured and finished true and smooth to the required dimensions and slope prior to the tile placement. Immediately after finishing concrete, the electronic level should be used to check that the required slope is achieved. The tile shall be placed in accordance with the contract drawings. The Cast In Place Detectable/Tactile Warning Surface Tiles shall be tamped (or vibrated) into the fresh concrete to ensure that the field level of the tile is flush to the adjacent concrete surface. The embedment process should not be accomplished by stepping on the tile as this may cause uneven setting which can result in air voids under the tile surface. The contract drawings indicate that the tile field level (base of truncated dome) is flush to adjacent surfaces to permit proper water drainage and eliminate tripping hazards between adjacent finishes.
- I. In cold weather climates it is recommended that the Cast In Place Detectable/Tactile Warning Surface Tiles be set deeper such that the top of domes are level to the adjacent concrete on the top and sides of ramp and that the base of domes to allow water drainage. This installation will reduce the possibility of damage due to snow clearing operations.
- J. Immediately after placement, the tile elevation is to be checked to adjacent concrete. The elevation and slope should be set consistent with contract drawings to permit water drainage to curb as the design dictates.
- K. While concrete is workable, a 3/8" radius edging tool shall be used to create a finished edge of concrete, then a steel trowel shall be used to finish the concrete around the tile's perimeter, flush to the field level of the tile.
- L. During and after the tile installation and the concrete curing stage, it is imperative that there is no walking, leaning or external force placed on the tile that may rock the tile causing a void between the underside of tile and concrete.
- M. Following tile placement, review installation tolerances to contract drawings and adjust tile before the concrete sets. Two suitable weights of 25 lb each shall be placed on each tile as necessary to ensure solid contact of the underside of tile to concrete.
- N. Following the concrete curing stage, protective plastic wrap is to be removed from the tile surface by cutting the plastic with a sharp knife, tight to the concrete/tile interface. If concrete bled under the plastic, a soft brass wire brush will clean the residue without damage to the tile surface.
- O. If desired, individual tiles can be bolted together using ¼ inch or equivalent hardware. This can help to ensure that adjacent tiles are flush to each other during the installation process. Tape or caulking can be placed on the underside of the bolted butt joint to ensure that concrete does not rise up between the tiles during installation. Any protective plastic wrap which was peeled back to facilitate bolting or cutting, should be replaced and taped to ensure that the tile surface remains free of concrete during the installation process.
- P. Tiles can be cut to custom sizes, or to make a radius, using a continuous rim diamond blade in a circular saw or minigrinder. Use of a straightedge to guide the cut is advisable where appropriate.
- Q. Any sound-amplifying plates on the underside of the tile, which are dislodged during handling or cutting, should be replaced and secured with construction adhesive. The air gap created between these plates and the bottom of the tile is important in preserving the detectability properties of the Armor-Tile system as required in various jurisdictions.

E16. RECYCLED CONCRETE BASE COURSE MATERIAL

DESCRIPTION

- E16.1 General
- E16.1.1 Further to CW 3110, this specification covers supply and placement of recycled concrete base course material for Full-Depth Partial Slab Patches (Class A, B, C, & D), miscellaneous concrete slabs and sidewalks.
- E16.2 Definitions
- E16.2.1 Deleterious material are materials such as vegetation, organic material, wood, glass, plastic, metal, reinforcing steel, building rubble, brick, salvaged asphalt materials, clay, shale, and friable particles.
- E16.3 Referenced Standard Construction Specifications
 - (a) CW 3110 Sub-Grade. Sub-Base and Base Course Construction.
 - (b) CW 3230 Full-Depth Patching of Existing Pavement Slabs and Joints.
 - (c) CW 3235 Renewal of Existing Miscellaneous Concrete Slabs.
 - (d) CW 3325 Portland Cement Concrete Sidewalk.

MATERIALS

- E16.4 Recycled Concrete Base Course Material
- E16.4.1 Recycled concrete base course material when used for Full-Depth Partial Slab Patches (Class A, B, C, & D), miscellaneous concrete slabs and sidewalks will be considered equal to granular or limestone base course material specified in Section 2.2 of CW 3110.
- E16.4.2 Recycled concrete base course material will be approved by the Contract Administrator.
- E16.4.3 Recycled concrete base course material will consist of sound durable particles produced by crushing, screening, and grading of recovered concrete materials, free from soft material that would disintegrate through decay or weathering.
- E16.4.4 The recycled concrete base course material will be well graded and conform to the following grading requirements:

Recycled Concrete Base Course Material Grading Requirements

CANADIAN METRIC	PERCENT OF TOTAL DRY
SIEVE SIZE	WEIGHT PASSING EACH SIEVE
20 000	100%
5 000	40% - 70%
2 500	25% - 60%
315	8% - 25%
80	6% - 17%

- E16.4.5 Recycled concrete base course material when subjected to the abrasion test will have a loss of not more than 35% when tested in accordance with <u>grading B</u> of ASTM C131, Test for Resistance to Degradation of Small-Size Coarse Aggregate by Abrasion and Impact in the Los Angeles Machine.
- E16.4.6 The amount of deleterious material will be limited to a maximum of two percent of the total dry weight.

The City of Winnipeg Specifications
Bid Opportunity No. 1-2010 Page 20 of 21

Template Version: C420100203 - RW

CONSTRUCTION METHODS

- E16.5 Placement of Recycled Concrete Base Course Material
- E16.5.1 Place and compact recycled concrete base course material as a levelling course to a maximum thickness of 50 millimetres.
- E16.5.2 Spread materials uniformly to avoid segregation free of pockets of fine and coarse material.
- E16.5.3 Level and compact to the finished elevation. Compact to 100% Standard Proctor Density for Full-Depth Partial Slab Patches (Class A, B, C, & D) and 90% Standard Proctor Density for miscellaneous concrete slabs and sidewalks.
- E16.5.4 Maintain the finished material until the pavement or sidewalk is placed.

MEASUREMENT AND PAYMENT

- E16.6 Recycled Concrete Base Course Material
- E16.6.1 The supplying, placing and compaction of recycled concrete base course material will be measured on a volume basis and paid for at the Contract Unit Price per cubic metre for the "Supplying and Placing Base Course Material" as specified in accordance with CW 3110.
- E16.6.2 No measurement or payment will be made for material placed as a levelling course under miscellaneous concrete slabs and sidewalks where the costs are included in accordance with CW 3235 and CW 3325.
- E16.6.3 No measurement or payment will be made for materials rejected by the Contract Administrator.

E17. PARTIAL DEPTH PATCHING OF EXISTING JOINTS

DESCRIPTION

- E17.1 General
- E17.1.1 This specification covers the Partial Depth Patching of existing concrete pavement joints.
- E17.2 Referenced Standard Construction Specifications
 - (a) CW 3230 Full-Depth Patching of Existing Slabs and Joints
 - (b) CW 3410 Asphalt Concrete Pavement Works
 - (c) CW 3450 Planing of Pavement

MATERIALS

- E17.3 Asphalt Materials
- E17.3.1 Asphalt material will be Type 1A supplied in accordance with Sections 5 and 6 of CW 3410.
- E17.4 Tack Coat
- E17.4.1 Tack Coat will be undiluted SS-1 emulsified asphalt or approval equal.

CONSTRUCTION METHODS

- E17.5 Planing of Joints
- E17.5.1 Plane existing joints designated by the Contract Administrator to a minimum depth of 50 mm and a maximum of depth 90 mm to remove ravelled or deteriorated concrete. Width of joint to be planed will vary with depth.

- E17.5.2 Should the depth of joint deterioration exceed the maximum indicated, as determined by the Contract Administrator, the entire joint shall be renewed and paid for in accordance with CW 3230 as a full depth joint repair. Planing completed shall be paid for in accordance with Section 14.7 of this specification
- E17.5.3 Dispose of material in accordance with Section 3.4 of CW 1130.
- E17.6 Placement of Asphalt Material
- E17.6.1 Prior to placement of asphalt material, the planed joint shall be swept or blow clean of any loose material.
- E17.6.2 Apply Tack Coat uniformly on the entire surface of the planed joint. The application rate shall not exceed 0.23 litres per square metre. The planed joint shall be dry prior to applying the tack coat.
- E17.6.3 Place and compact asphalt material in accordance with Section 9.3 of CW 3410 to the satisfaction of the Contract Administrator. The finished elevation of the patch shall be flush with surrounding pavement surface.
- E17.6.4 Compact the asphalt material to an average 95% of the 75 blow Marshall Density of the paving mixture with no individual test being less than 90 %.
- Ensure that no traffic is allowed to travel over the patched area until the asphalt has cooled to atmospheric temperature.

MEASUREMENT AND PAYMENT

- E17.7 Partial Depth Planing of Existing Joints
- E17.7.1 Partial Depth Planing of Existing Joints will be measured on an area basis and paid for at the Contract Unit Price per square metre for "Partial Depth Planing of Existing Joints". The area to be paid for will be the total number of square metres of joints planed in accordance with this specification, accepted and measured by the Contract Administrator.
- E17.8 Asphalt Patching of Partial Depth Joints
- Asphalt Patching of Partial Depth Joints will be measured on a weight basis and paid for at the Contract Unit Price per tonne for "Asphalt Patching of Partial Depth Joints". The weight to be paid for will be the total number of tonnes of asphalt supplied and placed in accordance with this specification and accepted by the Contract Administrator, as measured on a certified weigh scale.