

# THE CITY OF WINNIPEG

# **BID OPPORTUNITY**

**BID OPPORTUNITY NO. 262-2011** 

CITY OF WINNIPEG 2011 LOCAL STREET RENEWAL PROGRAM: RIDLEY STREET, CAMDEN PLACE, GARRIOCH AVENUE, AND VARIOUS OTHER LOCATIONS

# **TABLE OF CONTENTS**

PARIA	- BID SUBMISSION	
Forn Forn	n A: Bid n B: Prices n G1: Bid Bond and Agreement to Bond n G2: Irrevocable Standby Letter of Credit and Undertaking	1 4 6 8
PART B	- BIDDING PROCEDURES	
B2. B3. B4. B5. B6. B7. B8. B9. B10. B11. B12. B13.	Contract Title Submission Deadline Enquiries Addenda Substitutes Bid Components Bid Prices Qualification Bid Security Opening of Bids and Release of Information Irrevocable Bid Withdrawal of Bids Evaluation of Bids Award of Contract	1 1 1 1 1 2 3 3 4 4 5 6 6 7 7 8
PART C	- GENERAL CONDITIONS	
C0.	General Conditions	1
PART D	- SUPPLEMENTAL CONDITIONS	
D2. D3. D4. D5.	General Conditions Scope of Work Contract Administrator Contractor's Supervisor Notices Furnishing of Documents	1 1 2 2 2 3
Sub D7. D8. D9. D10. D11.	Missions Authority to Carry on Business Safe Work Plan Insurance Performance Security Subcontractor List Detailed Work Schedule	3 3 4 4 4
D13. D14. D15. D16. D17. D18. D19. D20.	edule of Work Commencement Working Days Restricted Work Hours Work By Others Sequence of Work Critical Stages Substantial Performance Total Performance Liquidated Damages Scheduled Maintenance	5 5 6 6 7 7 8

D23.	ol of Work Job Meetings Prime Contractor – The Workplace Safety and Health Act (Manitoba)	8
Meas	urement and Payment Payment	8
<b>Warra</b> D26. Y	<b>unty</b> Warranty	8
Form	H1: Performance Bond H2: Irrevocable Standby Letter of Credit J: Subcontractor List	10 12 14
PART E -	SPECIFICATIONS	
Gene	ral	
	Applicable Specifications and Drawings	1
	Geotechnical Report	2
	Protection Of Existing Trees	2 3
	Traffic Control	
	Traffic Management	3
	Refuse and Recycling Collection	4
	Water Obtained From the City	5
	Surface Restorations	5 6
	Infrastructure Signs	6
	Supply and Install Detectable Warning Surface Tiles Removal of Existing Pipes	19
	Supply and Install New Watermain Valve Box	19
	Adjustment of Sprinkler Heads	20
	Partial Depth Patching of Existing Joints	21
	. a. a.a. = -p a.a	<b>-</b> 1

#### **PART B - BIDDING PROCEDURES**

#### **B1.** CONTRACT TITLE

B1.1 CITY OF WINNIPEG 2011 LOCAL STREET RENEWAL PROGRAM: RIDLEY STREET, CAMDEN PLACE, GARRIOCH AVENUE, AND VARIOUS OTHER LOCATIONS

#### **B2. SUBMISSION DEADLINE**

- B2.1 The Submission Deadline is 12:00 noon Winnipeg time, June 16, 2011.
- B2.2 Bids determined by the Manager of Materials to have been received later than the Submission Deadline will not be accepted and will be returned upon request.
- B2.3 The Contract Administrator or the Manager of Materials may extend the Submission Deadline by issuing an addendum at any time prior to the time and date specified in B2.1.

#### **B3. ENQUIRIES**

- B3.1 All enquiries shall be directed to the Contract Administrator identified in D3.1.
- B3.2 If the Bidder finds errors, discrepancies or omissions in the Bid Opportunity, or is unsure of the meaning or intent of any provision therein, the Bidder shall notify the Contract Administrator of the error, discrepancy or omission, or request a clarification as to the meaning or intent of the provision at least five (5) Business Days prior to the Submission Deadline.
- B3.3 Responses to enquiries which, in the sole judgment of the Contract Administrator, require a correction to or a clarification of the Bid Opportunity will be provided by the Contract Administrator to all Bidders by issuing an addendum.
- B3.4 Responses to enquiries which, in the sole judgment of the Contract Administrator, do not require a correction to or a clarification of the Bid Opportunity will be provided by the Contract Administrator only to the Bidder who made the enquiry.
- B3.5 The Bidder shall not be entitled to rely on any response or interpretation received pursuant to B3 unless that response or interpretation is provided by the Contract Administrator in writing.

#### B4. ADDENDA

- B4.1 The Contract Administrator may, at any time prior to the Submission deadline, issue addenda correcting errors, discrepancies or omissions in the Bid Opportunity, or clarifying the meaning or intent of any provision therein.
- B4.2 The Contract Administrator will issue each addendum at least two (2) Business Days prior to the Submission Deadline, or provide at least two (2) Business Days by extending the Submission Deadline.
- B4.2.1 Addenda will be available on the Bid Opportunities page at The City of Winnipeg, Corporate Finance, Materials Management Division website at http://www.winnipeg.ca/matmgt/bidopp.asp
- B4.2.2 The Bidder is responsible for ensuring that he has received all addenda and is advised to check the Materials Management Division website for addenda regularly and shortly before the Submission Deadline, as may be amended by addendum.
- B4.3 The Bidder shall acknowledge receipt of each addendum in Paragraph 10 of Form A: Bid. Failure to acknowledge receipt of an addendum may render a Bid non-responsive.

#### **B5.** SUBSTITUTES

- B5.1 The Work is based on the Plant, Materials and methods specified in the Bid Opportunity.
- B5.2 Substitutions shall not be allowed unless application has been made to and prior approval has been granted by the Contract Administrator in writing.
- B5.3 Requests for approval of a substitute will not be considered unless received in writing by the Contract Administrator at least five (5) Business Days prior to the Submission Deadline.
- B5.4 The Bidder shall ensure that any and all requests for approval of a substitute:
  - (a) provide sufficient information and details to enable the Contract Administrator to determine the acceptability of the Plant, Material or method as either an approved equal or alternative:
  - (b) identify any and all changes required in the applicable Work, and all changes to any other Work, which would become necessary to accommodate the substitute;
  - (c) identify any anticipated cost or time savings that may be associated with the substitute;
  - (d) certify that, in the case of a request for approval as an approved equal, the substitute will fully perform the functions called for by the general design, be of equal or superior substance to that specified, is suited to the same use and capable of performing the same function as that specified and can be incorporated into the Work, strictly in accordance with the proposed work schedule and the dates specified in the Supplemental Conditions for Substantial Performance and Total Performance;
  - (e) certify that, in the case of a request for approval as an approved alternative, the substitute will adequately perform the functions called for by the general design, be similar in substance to that specified, is suited to the same use and capable of performing the same function as that specified and can be incorporated into the Work, strictly in accordance with the proposed work schedule and the dates specified in the Supplemental Conditions for Substantial Performance and Total Performance.
- B5.5 The Contract Administrator, after assessing the request for approval of a substitute, may in his sole discretion grant approval for the use of a substitute as an "approved equal" or as an "approved alternative", or may refuse to grant approval of the substitute.
- B5.6 The Contract Administrator will provide a response in writing, at least two (2) Business Days prior to the Submission Deadline, only to the Bidder who requested approval of the substitute.
- B5.6.1 The Bidder requesting and obtaining the approval of a substitute shall be entirely responsible for disseminating information regarding the approval to any person or persons he wishes to inform.
- B5.7 If the Contract Administrator approves a substitute as an "approved equal", any Bidder may use the approved equal in place of the specified item.
- B5.8 If the Contract Administrator approves a substitute as an "approved alternative", any Bidder bidding that approved alternative may base his Total Bid Price upon the specified item but may also indicate an alternative price based upon the approved alternative. Such alternatives will be evaluated in accordance with B14.
- B5.9 No later claim by the Contractor for an addition to the Total Bid Price because of any other changes in the Work necessitated by the use of an approved equal or an approved alternative will be considered.
- B5.10 Notwithstanding B5.2 to B5.9, in accordance with B6.6, deviations inconsistent with the Bid Opportunity document shall be evaluated in accordance with B14.1(a).

#### **B6. BID COMPONENTS**

- B6.1 The Bid shall consist of the following components:
  - (a) Form A: Bid;
  - (b) Form B: Prices, hard copy;
  - (c) Bid Security;
    - Form G1: Bid Bond and Agreement to Bond, or Form G2: Irrevocable Standby Letter of Credit and Undertaking, or a certified cheque or draft;
- B6.2 Further to B6.1, the Bidder should include the written correspondence from the Contract Administrator approving a substitute in accordance with B5.
- B6.3 All components of the Bid shall be fully completed or provided, and submitted by the Bidder no later than the Submission Deadline, with all required entries made clearly and completely, to constitute a responsive Bid.
- B6.4 The Bid shall be submitted enclosed and sealed in an envelope clearly marked with the Bid Opportunity number and the Bidder's name and address.
- B6.4.1 Samples or other components of the Bid which cannot reasonably be enclosed in the envelope may be packaged separately, but shall be clearly marked with the Bid Opportunity number, the Bidder's name and address, and an indication that the contents are part of the Bidder's Bid.
- B6.4.2 A hard copy of Form B: Prices must be submitted with the Bid. If there is any discrepancy between the Adobe PDF version of Form B: Prices and the Microsoft Excel version of Form B: Prices, the PDF version shall take precedence.
- B6.5 Bidders are advised not to include any information/literature except as requested in accordance with B6.1.
- B6.6 Bidders are advised that inclusion of terms and conditions inconsistent with the Bid Opportunity document, including the General Conditions, will be evaluated in accordance with B14.1(a).
- B6.7 Bids submitted by facsimile transmission (fax) or internet electronic mail (e-mail) will not be accepted.
- B6.8 Bids shall be submitted to:

The City of Winnipeg Corporate Finance Department Materials Management Division 185 King Street, Main Floor Winnipeg MB R3B 1J1

#### B7. BID

- B7.1 The Bidder shall complete Form A: Bid, making all required entries.
- B7.2 Paragraph 2 of Form A: Bid shall be completed in accordance with the following requirements:
  - (a) if the Bidder is a sole proprietor carrying on business in his own name, his name shall be inserted;
  - (b) if the Bidder is a partnership, the full name of the partnership shall be inserted;
  - (c) if the Bidder is a corporation, the full name of the corporation shall be inserted;

- (d) if the Bidder is carrying on business under a name other than his own, the business name and the name of every partner or corporation who is the owner of such business name shall be inserted.
- B7.2.1 If a Bid is submitted jointly by two or more persons, each and all such persons shall identify themselves in accordance with B7.2.
- B7.3 In Paragraph 3 of Form A: Bid, the Bidder shall identify a contact person who is authorized to represent the Bidder for purposes of the Bid.
- B7.4 Paragraph 12 of Form A: Bid shall be signed in accordance with the following requirements:
  - (a) if the Bidder is a sole proprietor carrying on business in his own name, it shall be signed by the Bidder;
  - (b) if the Bidder is a partnership, it shall be signed by the partner or partners who have authority to sign for the partnership;
  - (c) if the Bidder is a corporation, it shall be signed by its duly authorized officer or officers and the corporate seal, if the corporation has one, shall be affixed;
  - (d) if the Bidder is carrying on business under a name other than his own, it shall be signed by the registered owner of the business name, or by the registered owner's authorized officials if the owner is a partnership or a corporation.
- B7.4.1 The name and official capacity of all individuals signing Form A: Bid should be printed below such signatures.
- B7.5 If a Bid is submitted jointly by two or more persons, the word "Bidder" shall mean each and all such persons, and the undertakings, covenants and obligations of such joint Bidders in the Bid and the Contract, when awarded, shall be both joint and several.

# B8. PRICES

- B8.1 The Bidder shall state a price in Canadian funds for each item of the Work identified on Form B: Prices.
- B8.1.1 For the convenience of Bidders, and pursuant to B6.4.2 and B14.4.3, an electronic spreadsheet Form B: Prices in Microsoft Excel (.xls) format is available along with the Adobe PDF documents for this Bid Opportunity on the Bid Opportunities page at the Materials Management Division website at http://www.winnipeg.ca/matmgt
- B8.2 The quantities listed on Form B: Prices are to be considered approximate only. The City will use said quantities for the purpose of comparing Bids.
- B8.3 The quantities for which payment will be made to the Contractor are to be determined by the Work actually performed and completed by the Contractor, to be measured as specified in the applicable Specifications.
- B8.4 Payments to Non-Resident Contractors are subject to Non-Resident Withholding Tax pursuant to the Income Tax Act (Canada).

### **B9. QUALIFICATION**

- B9.1 The Bidder shall:
  - (a) undertake to be in good standing under The Corporations Act (Manitoba), or properly registered under The Business Names Registration Act (Manitoba), or otherwise properly registered, licensed or permitted by law to carry on business in Manitoba; and
  - (b) be financially capable of carrying out the terms of the Contract; and
  - (c) have all the necessary experience, capital, organization, and equipment to perform the Work in strict accordance with the terms and provisions of the Contract.

- B9.2 The Bidder and any proposed Subcontractor (for the portion of the Work proposed to be subcontracted to them) shall:
  - (a) be responsible and not be suspended, debarred or in default of any obligations to the City. A list of suspended or debarred individuals and companies is available on the Information Connection page at The City of Winnipeg, Corporate Finance, Materials Management Division website at <a href="http://www.winnipeg.ca/matmgt/debar.stm">http://www.winnipeg.ca/matmgt/debar.stm</a>
- B9.3 The Bidder and/or any proposed Subcontractor (for the portion of the Work proposed to be subcontracted to them) shall:
  - (a) have successfully carried out work similar in nature, scope and value to the Work; and
  - (b) be fully capable of performing the Work required to be in strict accordance with the terms and provisions of the Contract; and
  - (c) have a written workplace safety and health program if required pursuant to The Workplace Safety and Health Act (Manitoba);
- B9.4 Further to B9.3(c), the Bidder shall, within five (5) Business Days of a request by the Contract Administrator, provide proof satisfactory to the Contract Administrator that the Bidder/Subcontractor has a workplace safety and health program meeting the requirements of The Workplace Safety and Health Act (Manitoba), by providing:
  - (a) a valid COR certification number under the Certificate of Recognition (COR) Program administered by the Manitoba Construction Safety Association or by the Manitoba Heavy Construction Association's Safety, Health and Environment Program; or
  - (b) a report or letter to that effect from an independent reviewer acceptable to the City. (A list of acceptable reviewers and the review template are available on the Information Connection page at The City of Winnipeg, Corporate Finance, Materials Management Division website at http://www.winnipeg.ca/matmgt)
- B9.5 The Bidder shall submit, within three (3) Business Days of a request by the Contract Administrator, proof satisfactory to the Contract Administrator of the qualifications of the Bidder and of any proposed Subcontractor.
- B9.6 The Bidder shall provide, on the request of the Contract Administrator, full access to any of the Bidder's equipment and facilities to confirm, to the Contract Administrator's satisfaction, that the Bidder's equipment and facilities are adequate to perform the Work.

# **B10.** BID SECURITY

- B10.1 The Bidder shall provide bid security in the form of:
  - (a) a bid bond, in the amount of at least ten percent (10%) of the Total Bid Price, and agreement to bond of a company registered to conduct the business of a surety in Manitoba, in the form included in the Bid Submission (Form G1: Bid Bond and Agreement to Bond); or
  - (b) an irrevocable standby letter of credit, in the amount of at least ten percent (10%) of the Total Bid Price, and undertaking issued by a bank or other financial institution registered to conduct business in Manitoba and drawn on a branch located in Winnipeg, in the form included in the Bid Submission (Form G2: Irrevocable Standby Letter of Credit and Undertaking); or
  - (c) a certified cheque or draft payable to "The City of Winnipeg", in the amount of at least fifty percent (50%) of the Total Bid Price, drawn on a bank or other financial institution registered to conduct business in Manitoba.
- B10.1.1 If the Bidder submits alternative bids, the bid security shall be in the amount of the specified percentage of the highest Total Bid Price submitted.
- B10.1.2 All signatures on bid securities shall be original.

- Template Version: C420110321 RW
- B10.1.3 The Bidder shall sign the Bid Bond.
- B10.1.4 The Surety shall sign and affix its corporate seal on the Bid Bond and the Agreement to Bond.
- B10.2 The bid security of the successful Bidder and the next two lowest evaluated responsive and responsible Bidders will be released by the City when a Contract for the Work has been duly executed by the successful Bidder and the performance security furnished as provided herein. The bid securities of all other Bidders will be released when a Contract is awarded.
- B10.2.1 Where the bid security provided by the successful Bidder is in the form of a certified cheque or draft pursuant to B10.1(c), it will be deposited and retained by the City as the performance security and no further submission is required.
- B10.2.2 The City will not pay any interest on certified cheques or drafts furnished as bid security or subsequently retained as performance security.
- B10.3 The bid securities of all Bidders will be released by the City as soon as practicable following notification by the Contract Administrator to the Bidders that no award of Contract will be made pursuant to the Bid Opportunity.

#### B11. OPENING OF BIDS AND RELEASE OF INFORMATION

- B11.1 Bids will be opened publicly, after the Submission Deadline has elapsed, in the office of the Corporate Finance Department, Materials Management Division, or in such other office as may be designated by the Manager of Materials.
- B11.1.1 Bidders or their representatives may attend.
- B11.1.2 Bids determined by the Manager of Materials, or his designate, to not include the bid security specified in B10 will not be read out.
- B11.2 Following the submission deadline, the names of the Bidders and their Total Bid Prices (unevaluated, and pending review and verification of conformance with requirements) will be available on the Closed Bid Opportunities (or Public/Posted Opening & Award Results) page at The City of Winnipeg, Corporate Finance, Materials Management Division website at http://www.winnipeg.ca/matmgt
- B11.3 After award of Contract, the name(s) of the successful Bidder(s) and the Contract amount(s) will be available on the Closed Bid Opportunities (or Public/Posted Opening & Award Results) page at The City of Winnipeg, Corporate Finance, Materials Management Division website at <a href="http://www.winnipeg.ca/matmgt">http://www.winnipeg.ca/matmgt</a>
- B11.4 The Bidder is advised that any information contained in any Bid may be released if required by City policy or procedures, by The Freedom of Information and Protection of Privacy Act (Manitoba), by other authorities having jurisdiction, or by law.

#### **B12. IRREVOCABLE BID**

- B12.1 The Bid(s) submitted by the Bidder shall be irrevocable for the time period specified in Paragraph 11 of Form A: Bid.
- B12.2 The acceptance by the City of any Bid shall not release the Bids of the next two lowest evaluated responsive Bidders and these Bidders shall be bound by their Bids on such Work until a Contract for the Work has been duly executed and the performance security furnished as herein provided, but any Bid shall be deemed to have lapsed unless accepted within the time period specified in Paragraph 11 of Form A: Bid.

#### **B13. WITHDRAWAL OF BIDS**

- B13.1 A Bidder may withdraw his Bid without penalty by giving written notice to the Manager of Materials at any time prior to the Submission Deadline.
- B13.1.1 Notwithstanding C23.3, the time and date of receipt of any notice withdrawing a Bid shall be the time and date of receipt as determined by the Manager of Materials.
- B13.1.2 The City will assume that any one of the contact persons named in Paragraph 3 of Form A: Bid or the Bidder's authorized representatives named in Paragraph 12 of Form A: Bid, and only such person, has authority to give notice of withdrawal.
- B13.1.3 If a Bidder gives notice of withdrawal prior to the Submission Deadline, the Manager of Materials will:
  - (a) retain the Bid until after the Submission Deadline has elapsed;
  - (b) open the Bid to identify the contact person named in Paragraph 3 of Form A: Bid and the Bidder's authorized representatives named in Paragraph 12 of Form A: Bid; and
  - (c) if the notice has been given by any one of the persons specified in B13.1.3(b), declare the Bid withdrawn.
- B13.2 A Bidder who withdraws his Bid after the Submission Deadline but before his Bid has been released or has lapsed as provided for in B12.2 shall be liable for such damages as are imposed upon the Bidder by law and subject to such sanctions as the Chief Administrative Officer considers appropriate in the circumstances. The City, in such event, shall be entitled to all rights and remedies available to it at law, including the right to retain the Bidder's bid security.

#### **B14.** EVALUATION OF BIDS

- B14.1 Award of the Contract shall be based on the following bid evaluation criteria:
  - (a) compliance by the Bidder with the requirements of the Bid Opportunity, or acceptable deviation therefrom (pass/fail);
  - (b) qualifications of the Bidder and the Subcontractors, if any, pursuant to B9 (pass/fail);
  - (c) Total Bid Price;
  - (d) economic analysis of any approved alternative pursuant to B5.
- B14.2 Further to B14.1(a), the Award Authority may reject a Bid as being non-responsive if the Bid is incomplete, obscure or conditional, or contains additions, deletions, alterations or other irregularities. The Award Authority may reject all or any part of any Bid, or waive technical requirements or minor informalities or irregularities, if the interests of the City so require.
- B14.3 Further to B14.1(b), the Award Authority shall reject any Bid submitted by a Bidder who does not demonstrate, in his Bid or in other information required to be submitted, that he is responsible and qualified.
- B14.4 Further to B14.1(c), the Total Bid Price shall be the sum of the quantities multiplied by the unit prices for each item shown on Form B: Prices.
- B14.4.1 If there is any discrepancy between the Total Bid Price written in figures, the Total Bid Price written in words and the sum of the quantities multiplied by the unit prices for each item, the sum of the quantities multiplied by the unit prices for each item shall take precedence.
- B14.4.2 Further to B14.1(a), in the event that a unit price is not provided on Form B: Prices, the City will determine the unit price by dividing the Amount (extended price) by the approximate quantity, for the purposes of evaluation and payment.
- B14.4.3 The electronic Form B: Prices and the formulas imbedded in that spreadsheet are only provided for the convenience of Bidders. The City makes no representations or warranties

as to the correctness of the imbedded formulas. It is the Bidder's responsibility to ensure the extensions of the unit prices and the sum of Total Bid Price performed as a function of the formulas within the electronic Form B: Prices are correct.

# **B15.** AWARD OF CONTRACT

- B15.1 The City will give notice of the award of the Contract or will give notice that no award will be made.
- B15.2 The City will have no obligation to award a Contract to a Bidder, even though one or all of the Bidders are determined to be responsible and qualified, and the Bids are determined to be responsive.
- B15.2.1 Without limiting the generality of B15.2, the City will have no obligation to award a Contract where:
  - (a) the prices exceed the available City funds for the Work;
  - (b) the prices are materially in excess of the prices received for similar work in the past;
  - (c) the prices are materially in excess of the City's cost to perform the Work, or a significant portion thereof, with its own forces;
  - (d) only one Bid is received; or
  - (e) in the judgment of the Award Authority, the interests of the City would best be served by not awarding a Contract.
- B15.3 Where an award of Contract is made by the City, the award shall be made to the responsible and qualified Bidder submitting the lowest evaluated responsive Bid, in accordance with B14.
- B15.3.1 Following the award of contract, a Bidder will be provided with information related to the evaluation of his Bid upon written request to the Contract Administrator.

# **PART C - GENERAL CONDITIONS**

# C0. GENERAL CONDITIONS

- C0.1 The *General Conditions for Construction* (Revision 2006 12 15) are applicable to the Work of the Contract.
- C0.1.1 The General Conditions for Construction are available on the Information Connection page at The City of Winnipeg, Corporate Finance, Materials Management Division website at <a href="http://www.winnipeg.ca/matmgt/gen\_cond.stm">http://www.winnipeg.ca/matmgt/gen\_cond.stm</a>
- C0.2 A reference in the Bid Opportunity to a section, clause or subclause with the prefix "C" designates a section, clause or subclause in the *General Conditions for Construction*.

#### **PART D - SUPPLEMENTAL CONDITIONS**

#### **GENERAL**

#### D1. GENERAL CONDITIONS

D1.1 In addition to the General Conditions for Construction, these Supplemental Conditions are applicable to the Work of the Contract.

#### D2. SCOPE OF WORK

- D2.1 The Work to be done under the Contract shall consist of:
  - (a) Concrete Pavement Reconstruction
    - (i) Camden Place from Wolseley Avenue to Portage Avenue
    - (ii) Ridley Street from Ridley Place (South leg) to Fairlane Avenue.
    - (iii) Hamilton Avenue Southbound from Sonnichsen Place to Saskatchewan Avenue.
  - (b) Asphalt Pavement Reconstruction
    - (i) Garrioch Avenue from Mount Royal Road to Mount Royal Road
  - (c) Pavement Rehabilitation
    - (i) Barker Street South leg from Sinnott Street to Stack Street.
    - (ii) Adsum Drive from Derbyshire Place to Mandalay Drive.
    - (iii) Burrows Avenue Westbound from King Edward Street to Keewatin Street.
    - (iv) Quail Ridge Road from Apple Lane to Saskatchewan Avenue.
- D2.2 The major components of the Work are as follows:
  - (a) Concrete Pavement Reconstruction
    - (i) Remove existing concrete pavement (c/w asphalt overlay if applicable)
    - (ii) Excavation
    - (iii) Installation of sub-drains
    - (iv) Compaction of existing sub-grade
    - (v) Installation of catchbasins and connection pipe
    - (vi) Placement of separation geotextile fabric
    - (vii) Placement of sub-base and base course materials
    - (viii) Adjust existing manholes and appurtenances
    - (ix) Construct 150 mm reinforced concrete pavement (200 mm on Hamilton Avenue)
    - (x) Construct 180 mm barrier curb utilizing slip-form paving equipment
    - (xi) Renewal of existing sidewalk
    - (xii) Boulevard restoration
  - (b) Asphalt Pavement Reconstruction
    - (i) Remove existing asphalt pavement
    - (ii) Excavation
    - (iii) Installation of sub-drains
    - (iv) Compaction of existing sub-grade
    - (v) Installation of catchbasins and connection pipe
    - (vi) Placement of separation fabric
    - (vii) Placement of sub-base and base course materials
    - (viii) Adjust existing manholes and appurtenances
    - (ix) Construct 180 mm barrier curb and gutter utilizing slip-form paving equipment
    - (x) Construct asphalt pavement (100 mm thick)

- (xi) Boulevard restoration
- (c) Pavement Rehabilitation
  - (i) Full depth concrete repairs of existing joints and slabs
  - (ii) Installation of catchbasins and connection pipe
  - (iii) Adjustment of manholes and appurtenances
  - (iv) Renewal of existing concrete curbs
  - (v) Placement of asphalt overlay (average thickness 80 mm)
  - (vi) Renewal of existing sidewalk
  - (vii) Boulevard restoration

#### D3. CONTRACT ADMINISTRATOR

D3.1 The Contract Administrator is Morrison Hershfield, represented by:

Ron Bruce, P.Eng. Senior Project Manager 1-25 Scurfield Boulevard, Winnipeg, MB R3Y 1G4

Telephone No. (204) 977-8370 Facsimile No. (204) 487-7470

D3.2 At the pre-construction meeting, Ron Bruce will identify additional personnel representing the Contract Administrator and their respective roles and responsibilities for the Work.

#### D4. CONTRACTOR'S SUPERVISOR

- D4.1 At the pre-construction meeting, the Contractor shall identify his designated supervisor and any additional personnel representing the Contractor and their respective roles and responsibilities for the Work.
- D4.2 At least two (2) business days prior to the commencement of any Work on the site, the Contractor shall provide the Contract Administrator with a phone number where the supervisor identified in D4.1 or an alternate can be contacted twenty-four (24) hours a day to respond to an emergency.

# D5. NOTICES

- D5.1 Except as provided for in C23.2.2, all notices, requests, nominations, proposals, consents, approvals, statements, authorizations, documents or other communications to the Contractor shall be sent to the address or facsimile number identified by the Contractor in Paragraph 2 of Form A: Bid.
- D5.2 All notices, requests, nominations, proposals, consents, approvals, statements, authorizations, documents or other communications to the City, except as expressly otherwise required in D5.3, D5.4 or elsewhere in the Contract, shall be sent to the attention of the Contract Administrator at the address or facsimile number identified in D3.1.
- D5.3 Notwithstanding C21., all notices of appeal to the Chief Administrative Officer shall be sent to the attention of the Chief Financial Officer at the following facsimile number:

The City of Winnipeg Chief Financial Officer

Facsimile No.: (204) 949-1174

D5.4 All notices, requests, nominations, proposals, consents, approvals, statements, authorizations, documents or other communications required to be submitted or returned to the City Solicitor shall be sent to the following address or facsimile number:

The City of Winnipeg Legal Services Department Attn: Director of Legal Services 185 King Street, 3rd Floor Winnipeg MB R3B 1J1

Facsimile No.: (204) 947-9155

#### D6. FURNISHING OF DOCUMENTS

D6.1 Upon award of the Contract, the Contractor will be provided with five (5) complete sets of the Bid Opportunity. If the Contractor requires additional sets of the Bid Opportunity, they will be supplied to him at cost.

#### **SUBMISSIONS**

#### D7. AUTHORITY TO CARRY ON BUSINESS

D7.1 The Contractor shall be in good standing under The Corporations Act (Manitoba), or properly registered under The Business Names Registration Act (Manitoba), or otherwise properly registered, licensed or permitted by law to carry on business in Manitoba, or if the Contractor does not carry on business in Manitoba, in the jurisdiction where the Contractor does carry on business, throughout the term of the Contract, and shall provide the Contract Administrator with evidence thereof upon request.

# D8. SAFE WORK PLAN

- D8.1 The Contractor shall provide the Contract Administrator with a Safe Work Plan at least five (5) Business Days prior to the commencement of any Work on the Site but in no event later than the date specified in C4.1 for the return of the executed Contract.
- D8.2 The Safe Work Plan shall be prepared and submitted in the format shown in the City's template which is available on the Information Connection page at The City of Winnipeg, Corporate Finance, Materials Management Division website at <a href="http://www.winnipeg.ca/matmgt/safety/default.stm">http://www.winnipeg.ca/matmgt/safety/default.stm</a>

#### D9. INSURANCE

- D9.1 The Contractor shall provide and maintain the following insurance coverage:
  - (a) commercial general liability insurance, in the amount of at least two million dollars (\$2,000,000.00) inclusive, with The City of Winnipeg added as an additional insured, with a cross-liability clause, such liability policy to also contain contractual liability, unlicensed motor vehicle liability, non-owned automobile liability, broad form property damage cover and products and completed operations, to remain in place at all times during the performance of the Work and throughout the warranty period;
  - (b) automobile liability insurance for owned automobiles used for or in connection with the Work in the amount of at least two million dollars (\$2,000,000.00) at all times during the performance of the Work and until the date of Total Performance;
  - (c) an all risks Installation Floater carrying adequate limits to cover all machinery, equipment, supplies and/or materials intended to enter into and form part of any installation.
- D9.2 Deductibles shall be borne by the Contractor.

- D9.3 The Contractor shall provide the City Solicitor with a certificate(s) of insurance, in a form satisfactory to the City Solicitor, at least two (2) Business Days prior to the commencement of any Work but in no event later than the date specified in the C4.1 for the return of the executed Contract.
- D9.4 The Contractor shall not cancel, materially alter, or cause each policy to lapse without providing at least thirty (30) Calendar Days prior written notice to the Contract Administrator.

#### D10. PERFORMANCE SECURITY

- D10.1 The Contractor shall provide and maintain performance security until the expiration of the warranty period in the form of:
  - (a) a performance bond of a company registered to conduct the business of a surety in Manitoba, in the form attached to these Supplemental Conditions (Form H1: Performance Bond), in the amount of fifty percent (50%) of the Contract Price; or
  - (b) an irrevocable standby letter of credit issued by a bank or other financial institution registered to conduct business in Manitoba and drawn on a branch located in Winnipeg, in the form attached to these Supplemental Conditions (Form H2: Irrevocable Standby Letter of Credit), in the amount of fifty percent (50%) of the Contract Price; or
  - (c) a certified cheque or draft payable to "The City of Winnipeg", drawn on a bank or other financial institution registered to conduct business in Manitoba, in the amount of fifty percent (50%) of the Contract Price.
- D10.1.1 Where the performance security is in the form of a certified cheque or draft, it will be deposited by the City. The City will not pay any interest on certified cheques or drafts furnished as performance security.
- D10.2 If the bid security provided in his Bid was not a certified cheque or draft pursuant to B10.1(c), the Contractor shall provide the City Solicitor with the required performance security within seven (7) Calendar Days of notification of the award of the Contract by way of letter of intent and prior to the commencement of any Work on the Site and in no event later than the date specified in the C4.1 for the return of the executed Contract.

# D11. SUBCONTRACTOR LIST

D11.1 The Contractor shall provide the Contract Administrator with a complete list of the Subcontractors whom the Contractor proposes to engage (Form J: Subcontractor List) at or prior to a pre-construction meeting, or at least two (2) Business Days prior to the commencement of any Work on the Site but in no event later than the date specified in the C4.1 for the return of the executed Contract.

# D12. DETAILED WORK SCHEDULE

- D12.1 The Contractor shall provide the Contract Administrator with a detailed work schedule at least two (2) Business Days prior to the commencement of any Work on the Site but in no event later than the date specified in the General Conditions for the return of the executed Contract.
- D12.2 The detailed work schedule shall consist of the following:
  - (a) a Gantt chart for the Work;acceptable to the Contract Administrator.
- D12.3 Further to D12.2(a), the Gantt chart shall show the time on a weekly basis, required to carry out the Work of each trade, or specification division. The time shall be on the horizontal axis, and the type of trade shall be on the vertical axis.

#### SCHEDULE OF WORK

#### D13. COMMENCEMENT

- D13.1 The Contractor shall not commence any Work until he is in receipt of a letter of intent from the Award Authority authorizing the commencement of the Work.
- D13.2 The Contractor shall not commence any Work on the Site until:
  - (a) the Contract Administrator has confirmed receipt and approval of:
    - (i) evidence of authority to carry on business specified in D7;
    - (ii) evidence of the workers compensation coverage specified in C6.15;
    - (iii) the twenty-four (24) hour emergency response phone number specified in D4.2.
    - (iv) the Safe Work Plan specified in D8;
    - (v) evidence of the insurance specified in D9;
    - (vi) the performance security specified in D10;
    - (vii) the subcontractor list specified in D11;
    - (viii) the detailed work schedule specified in D12; and
  - (b) the Contractor has attended a pre-construction meeting with the Contract Administrator, or the Contract Administrator has waived the requirement for a pre-construction meeting.
- D13.3 The Contractor shall commence the Work on the Site within seven (7) Working Days of receipt of the letter of intent.
- D13.4 The City intends to award this Contract by July 7, 2011.
- D13.4.1 If the actual date of award is later than the intended date, the dates specified for Critical Stages, Substantial Performance, and Total Performance will be adjusted by the difference between the aforementioned intended and actual dates.

#### D14. WORKING DAYS

- D14.1 Further to C1.1(gg);
- D14.1.1 The Contract Administrator will determine daily if a Working Day has elapsed and will record his assessment. On a weekly basis the Contract Administrator will provide the Contractor with a record of the Working Days assessed for the preceding week. The Contractor shall sign each report signifying that he agrees with the Contract Administrator's determination of the Working Days assessed for the report period.
- D14.1.2 Work done to restore the Site to a condition suitable for Work, shall not be considered "work" as defined in the definition of a Working Day.
- D14.1.3 When the Work includes two or more major types of Work that can be performed under different atmospheric conditions, the Contract Administrator shall consider all major types of Work in determining whether the Contractor was able to work in assessing Working Days.

#### D15. RESTRICTED WORK HOURS

D15.1 Further to clause 3.10 of CW 1130, the Contractor shall require written permission forty-eight (48) hours in advance from the Contract Administrator for any work to be performed between 2000 hours and 0700 hours, or on Saturdays, Sundays, Statutory Holidays and or Civic Holidays.

#### D16. WORK BY OTHERS

- D16.1 Work by others on or near the Site will include but not necessarily be limited to:
  - (a) Manitoba Hydro installation of temporary street lighting and new street lighting on Camden Place, Ridley Street and Garrioch Avenue;
  - (b) Manitoba Hydro, Gas Division lowering and/or rock wrapping of underground main and services as required;
  - (c) MTS adjustment of manhole frames as required;
  - (d) City of Winnipeg Geomatics Branch various work on survey monuments;
  - (e) Watermain renewal on Ridley Street, Garrioch Avenue by others (Bid Opportunity No. 295-2011);
  - (f) Watermain renewal on Camden Place by others (City of Winnipeg forces).
  - (g) Traffic Signals adjustment of poles at Burrows and Keewatin intersection.
- D16.2 The Contract Administrator will attempt to arrange and coordinate work to be performed by others so that such Work does not interfere with the Work and schedule of the Contractor. Where work by others interferes, as determined by the Contract Administrator, with the Contractor's planned Work, the Contractor shall modify his plans and do other Work. Unless the Contract Administrator determines that there was no opportunity for the Contractor to do a similar amount of work, no consideration will be made to extending the Contract Time.
- D16.3 The City of Winnipeg Water and Waste Department has scheduled a watermain renewal on Ridley Street and Garrioch Avenue (Bid Opportunity 295-2011). It is anticipated that this Work will be completed by August 1, 2011. The Contractor shall not begin any Work in the affected areas until Work by Water and Waste is completed and is instructed of such by the Contract Administrator.
- D16.4 The City of Winnipeg Water and Waste Department has scheduled a watermain renewal on Camden Place (City of Winnipeg forces). It is anticipated that this Work will be completed by July 18, 2011. The Contractor shall not begin any Work in the affected areas until Work by Water and Waste is completed and is instructed of such by the Contract Administrator.

#### D17. SEQUENCE OF WORK

- D17.1 Further to C6.1, the sequence of work shall comply with the following:
- D17.1.1 Providing that the Work on each street is completed in a similar order to the order that the Work was commenced in, the Contractor will be permitted to have a maximum of three (3) streets under construction at any one time. Completion of a street means that all of the necessary concrete, asphalt including approaches and landscaping Work is completed to the satisfaction of the Contract Administrator.
- D17.1.2 Where the Contractor utilizes two (2) or more crews that work independently on the same major component of the Work as identified in D2, the Contract Administrator may approve an increase to the maximum number of streets under construction at any time.
- D17.1.3 Placing the topsoil and finished grading of all boulevard and median areas shall be completed prior to commencing construction of asphaltic concrete overlays, including scratch courses.

#### D18. CRITICAL STAGES

- D18.1 The Contractor shall achieve critical stages of the Work in accordance with the following requirements:
  - (a) Barker Street to be completed before September 1, 2011;
  - (b) Quail Ridge Road to be completed before September 1, 2011.

- D18.2 When the Contractor considers the Work associated with Barker Street and Quail Ridge Road to be completed, the Contractor shall arrange, attend and assist in the inspection of the Work with the Contract Administrator for purposes of verifying Completion. Any defects or deficiencies in the Work noted during that inspection shall be remedied by the Contractor at the earliest possible instance and the Contract Administrator notified so that the Work can be reinspected.
- D18.3 The date on which the Barker Street and Quail Ridge Road Work has been accepted by the Contract Administrator as being completed to the requirements of the Contract is the date on which completion of Barker Street and Quail Ridge Road has been achieved.

#### D19. SUBSTANTIAL PERFORMANCE

- D19.1 The Contractor shall achieve Substantial Performance within seventy (70) consecutive Working Days of the commencement of the Work as specified in D13.
- D19.2 When the Contractor considers the Work to be substantially performed, the Contractor shall arrange, attend and assist in the inspection of the Work with the Contract Administrator for purposes of verifying Substantial Performance. Any defects or deficiencies in the Work noted during that inspection shall be remedied by the Contractor at the earliest possible instance and the Contract Administrator notified so that the Work can be re-inspected.
- D19.3 The date on which the Work has been certified by the Contract Administrator as being substantially performed to the requirements of the Contract through the issue of a certificate of Substantial Performance is the date on which Substantial Performance has been achieved.

## D20. TOTAL PERFORMANCE

- D20.1 The Contractor shall achieve Total Performance within seventy-five (75) consecutive Working Days of the commencement of the Work as specified in D13.
- D20.2 When the Contractor or the Contract Administrator considers the Work to be totally performed, the Contractor shall arrange, attend and assist in the inspection of the Work with the Contract Administrator for purposes of verifying Total Performance. Any defects or deficiencies in the Work noted during that inspection shall be remedied by the Contractor at the earliest possible instance and the Contract Administrator notified so that the Work can be re-inspected.
- D20.3 The date on which the Work has been certified by the Contract Administrator as being totally performed to the requirements of the Contract through the issue of a certificate of Total Performance is the date on which Total Performance has been achieved.

#### D21. LIQUIDATED DAMAGES

- D21.1 If the Contractor fails to achieve Critical Stages, Substantial Performance or Total Performance in accordance with the Contract by the days fixed herein for same, the Contractor shall pay the City the following amounts per working for each and every working following the days fixed herein for same during which such failure continues:
  - (a) Barker Street- one thousand dollars (\$1,000);
  - (b) Quail Ridge Road- one thousand dollars (\$1,000);
  - (c) Substantial Performance three thousand dollars (\$3,000);
  - (d) Total Performance one thousand dollars (\$1,000).
- D21.2 The amounts specified for liquidated damages in D21.1 are based on a genuine pre-estimate of the City's losses in the event that the Contractor does not achieve critical stages, Substantial Performance or Total Performance by the days fixed herein for same.
- D21.3 The City may reduce any payment to the Contractor by the amount of any liquidated damages assessed.

#### D22. SCHEDULED MAINTENANCE

- D22.1 The Contractor shall perform the following scheduled maintenance in the manner and within the time periods required by the Specifications:
  - (a) Sod maintenance as specified in CW 3510;
  - (b) Reflective crack maintenance during one or two year maintenance warranty as specified in CW 3250.
- D22.2 Determination of Substantial Performance and Total Performance shall be exclusive of scheduled maintenance identified herein. All scheduled maintenance shall be completed prior to the expiration of the warranty period. Where the scheduled maintenance cannot be completed during the warranty period, the warranty period shall be extended for such period of time as it takes the Contractor to complete the scheduled maintenance.

#### CONTROL OF WORK

#### D23. JOB MEETINGS

- D23.1 Regular weekly job meetings will be held at the Site. These meetings shall be attended by a minimum of one representative of the Contract Administrator, the City and one representative of the Contractor. Each representative shall be a responsible person capable of expressing the position of the Contract Administrator, the City and the Contractor respectively on any matter discussed at the meeting including the Work schedule and the need to make any revisions to the Work schedule. The progress of the Work will be reviewed at each of these meetings.
- D23.2 The Contract Administrator reserves the right to cancel any job meeting or call additional job meetings whenever he deems it necessary.

#### D24. PRIME CONTRACTOR - THE WORKPLACE SAFETY AND HEALTH ACT (MANITOBA)

D24.1 Further to C6.24, the Contractor shall be the Prime Contractor and shall serve as, and have the duties of the Prime Contractor in accordance with The Workplace Safety and Health Act (Manitoba).

### MEASUREMENT AND PAYMENT

#### D25. PAYMENT

D25.1 Further to C12, the City may at its option pay the Contractor by direct deposit to the Contractor's banking institution.

## WARRANTY

### D26. WARRANTY

- D26.1 Notwithstanding C13.2, the warranty period shall begin on the date of Total Performance and shall expire one (1) years thereafter for pavement rehabilitation , and two (2) years thereafter for pavement reconstruction works, unless extended pursuant to C13.2.1 or C13.2.2, in which case it shall expire when provided for thereunder.
- D26.2 Notwithstanding C13.2 or D26.1, the Contract Administrator may permit the warranty period for a portion or portions of the Work to begin prior to the date of Total Performance if:
  - (a) a portion of the Work cannot be completed because of unseasonable weather or other conditions reasonably beyond the control of the Contractor but that portion does not prevent the balance of the Work from being put to its intended use; or

In such case the date specified by the Contract Administrator for the warranty period to begin shall be substituted for the date specified in C13.2 for the warranty period to begin.

# FORM H1: PERFORMANCE BOND

(See D10)

\_\_\_\_\_ day of \_\_\_\_\_ , 20\_\_\_\_ .

KNOW ALL MEN BY THESE PRESENTS THAT
(hereinafter called the "Principal"), and
(hereinafter called the "Surety"), are held and firmly bound unto <b>THE CITY OF WINNIPEG</b> (hereinafter called the "Obligee"), in the sum of
dollars (\$
of lawful money of Canada to be paid to the Obligee, or its successors or assigns, for the payment of which sum the Principal and the Surety bind themselves, their heirs, executors, administrators, successors and assigns, jointly and severally, firmly by these presents.
WHEREAS the Principal has entered into a written contract with the Obligee for
BID OPPORTUNITY NO. 262-2011
CITY OF WINNIPEG 2011 LOCAL STREET RENEWAL PROGRAM: RIDLEY STREET, CAMDEN PLACE, GARRIOCH AVENUE, AND VARIOUS OTHER LOCATIONS which is by reference made part hereof and is hereinafter referred to as the "Contract".
NOW THEREFORE the condition of the above obligation is such that if the Principal shall:
<ul> <li>(a) carry out and perform the Contract and every part thereof in the manner and within the times set forth in the Contract and in accordance with the terms and conditions specified in the Contract;</li> <li>(b) perform the Work in a good, proper, workmanlike manner;</li> <li>(c) make all the payments whether to the Obligee or to others as therein provided;</li> <li>(d) in every other respect comply with the conditions and perform the covenants contained in the Contract; and</li> </ul>
(e) indemnify and save harmless the Obligee against and from all loss, costs, damages, claims, and demands of every description as set forth in the Contract, and from all penalties, assessments, claims, actions for loss, damages or compensation whether arising under "The Workers Compensation Act", or any other Act or otherwise arising out of or in any way connected with the performance or non-performance of the Contract or any part thereof during the term of the Contract and the warranty period provided for therein;
THEN THIS OBLIGATION SHALL BE VOID, but otherwise shall remain in full force and effect. The Surety shall not, however, be liable for a greater sum than the sum specified above.
AND IT IS HEREBY DECLARED AND AGREED that the Surety shall be liable as Principal, and that nothing of any kind or matter whatsoever that will not discharge the Principal shall operate as a discharge or release of liability of the Surety, any law or usage relating to the liability of Sureties to the contrary notwithstanding.
IN WITNESS WHEREOF the Principal and Surety have signed and sealed this bond the

SIGNED AND SEALED in the presence of:	(Name of Principal)	
	Per:	(Seal)
(Witness as to Principal if no seal)	Per:	_
	(Name of Surety)  By:	(Seal)

# FORM H2: IRREVOCABLE STANDBY LETTER OF CREDIT (PERFORMANCE SECURITY)

(See D10)

(Date)	
Legal S 185 Ki	ty of Winnipeg Services Department ng Street, 3rd Floor neg MB R3B 1J1
RE:	PERFORMANCE SECURITY – BID OPPORTUNITY NO. 262-2011
	CITY OF WINNIPEG 2011 LOCAL STREET RENEWAL PROGRAM: RIDLEY STREET, CAMDEN PLACE, GARRIOCH AVENUE, AND VARIOUS OTHER LOCATIONS
Pursua	ant to the request of and for the account of our customer,
(Name o	of Contractor)
	EREBY ESTABLISH in your favour our irrevocable Standby Letter of Credit for a sum not exceeding aggregate
	Canadian dollars.
deman Letter payme	tandby Letter of Credit may be drawn on by you at any time and from time to time upon writtened for payment made upon us by you. It is understood that we are obligated under this Standby of Credit for the payment of monies only and we hereby agree that we shall honour your demand for nt without inquiring whether you have a right as between yourself and our customer to make such d and without recognizing any claim of our customer or objection by the customer to payment by us.
	nount of this Standby Letter of Credit may be reduced from time to time only by amounts drawn upon ou or by formal notice in writing given to us by you if you desire such reduction or are willing that it be
Partial	drawings are permitted.
	gage with you that all demands for payment made within the terms and currency of this Standby of Credit will be duly honoured if presented to us at:
(Address	s)
and we	e confirm and hereby undertake to ensure that all demands for payment will be duly honoured by us.

All demands for payment shall specifically state that they are drawn under this Standby Letter of Credit.
Subject to the condition hereinafter set forth, this Standby Letter of Credit will expire on
(Date)

It is a condition of this Standby Letter of Credit that it shall be deemed to be automatically extended from year to year without amendment from the present or any future expiry date, unless at least 30 days prior to the present or any future expiry date, we notify you in writing that we elect not to consider this Standby Letter of Credit to be renewable for any additional period.

This Standby Letter of Credit may not be revoked or amended without your prior written approval.

This credit is subject to the Uniform Customs and Practice for Documentary Credit (1993 Revision), International Chamber of Commerce Publication Number 500.

(Name of bank or financial institution)				
Per:				
	(Authorized Signing Officer)			
Per:				
	(Authorized Signing Officer)			

# FORM J: SUBCONTRACTOR LIST

(See D11)

CITY OF WINNIPEG 2011 LOCAL STREET RENEWAL PROGRAM: RIDLEY STREET, CAMDEN PLACE, GARRIOCH AVENUE, AND VARIOUS OTHER LOCATIONS

Portion of the Work	<u>Name</u>	<u>Address</u>	
Supply of Materials:			
Concrete			
Asphalt			
Base & Sub-base			
Sod			
Cathbasin			
Separation Fabric			
Fames & Culverts			
Pipe			
Installation / Placement:			
Concrete			
Asphalt			
Excavation			
Base & Sub-base			
Landscaping			
Catchbasin			
Sewer Televising			

# **PART E - SPECIFICATIONS**

**GENERAL** 

# E1. APPLICABLE SPECIFICATIONS AND DRAWINGS

- E1.1 These Specifications shall apply to the Work.
- E1.2 The City of Winnipeg Standard Construction Specifications in its entirety, whether or not specifically listed on Form B: Prices, shall apply to the Work.
- E1.2.1 The City of Winnipeg Standard Construction Specifications is available on the Information Connection page at The City of Winnipeg, Corporate Finance, Materials Management Division website at <a href="http://www.winnipeg.ca/matmgt/Spec/Default.stm">http://www.winnipeg.ca/matmgt/Spec/Default.stm</a>
- E1.2.2 The version in effect three (3) Business Days before the Submission Deadline shall apply.
- E1.2.3 Further to C2.4(d), Specifications included in the Bid Opportunity shall govern over *The City of Winnipeg Standard Construction Specifications*.

# E1.3 The following are applicable to the Work:

Drawing No.	<u>Drawing Name/Title</u>	<u>Drawing</u> ( <u>Original) Sheet</u> <u>Size</u>
0	Cover Sheet and Location Plan	A1
1	Adsum Dr – Rehabilitation Derbyshire PI to Mandalay St – Sta 0+019 to Sta 0+120	A1
2	Adsum Dr – Rehabilitation Derbyshire PI to Mandalay St – Sta 0+120 to Sta 0+250	A1
3	Adsum Dr – Rehabilitation Derbyshire PI to Mandalay St – Sta 0+250 to Sta 0+380	A1
4	Adsum Dr – Rehabilitation Derbyshire PI to Mandalay St – Sta 0+380 to Sta 0+485	A1
5	Barker Blvd (S.Leg) – Rehabilitation Sinnott St to Stack St – Sta 0+119 to Sta 0+200	A1
6	Barker Blvd (S.Leg) – Rehabilitation Sinnott St to Stack St – Sta 0+200 to Sta 0+330	A1
7	Barker Blvd (S.Leg) – Rehabilitation Sinnott St to Stack St – Sta 0+330 to Sta 0+437	A1
8	Burrows Ave – Rehabilitation King Edward St to Keewatin St – Sta 0+142 to Sta 0+200	A1
9	Burrows Ave – Rehabilitation King Edward St to Keewatin St – Sta 0+200 to Sta 0+330	A1
10	Burrows Ave – Rehabilitation King Edward St to Keewatin St – Sta 0+330 to Sta 0+460	A1
11	Burrows Ave – Rehabilitation King Edward St to Keewatin St – Sta 0+460 to Sta 0+590	A1
12	Burrows Ave – Rehabilitation King Edward St to Keewatin St – Sta 0+590 to Sta 0+720	A1
13	Burrows Ave – Rehabilitation King Edward St to Keewatin St – Sta 0+720 to Sta 0+850	A1
14	Burrows Ave – Rehabilitation King Edward St to Keewatin St – Sta 0+850 to Sta 0+935	A1
15	Camden PI – Reconstruction Wolseley Ave to Portage Ave – Sta 0+105 to Sta 0+190	A1
16	Camden PI – Reconstruction Wolseley Ave to Portage Ave – Sta 0+190 to Sta 0+320	A1
17	Camden PI – Reconstruction Wolseley Ave to	A1

<u>Drawing No.</u>	<u>Drawing Name/Title</u>	<u>Drawing</u> (Original) Sheet Size
	Portage Ave – Sta 0+320 to Sta 0+400	<u>0120</u>
18	Garrioch Ave – Reconstruction Mount Royal Rd to Mount Royal Rd – Sta 0+097 to Sta 0+180	A1
19	Garrioch Ave – Reconstruction Mount Royal Rd to Mount Royal Rd – Sta 0+180 to Sta 0+300	A1
20	Garrioch Áve – Reconstruction Mount Royal Rd to Mount Royal Rd – Sta 0+300 to Sta 0+420	A1
21	Garrioch Áve – Reconstruction Mount Royal Rd to Mount Royal Rd – Sta 0+420 to Sta 0+540	A1
22	Garrioch Ave – Reconstruction Mount Royal Rd to Mount Royal Rd – Sta 0+540 to Sta 0+609	A1
23	Hamilton Ave – Reconstruction Sonnichsen PI to Saskatchewan Ave – Sta 0+077 to Sta 0+170	A1
24	Hamilton Ave – Reconstruction Sonnichsen PI to Saskatchewan Ave – Sta 0+170 to Sta 0+300	A1
25	Hamilton Ave – Reconstruction Sonnichsen PI to Saskatchewan Ave – Sta 0+300 to Sta 0+380	A1
26	Quail Ridge Rd – Rehabilitation Apple Ln to Saskatchewan Ave – Sta 0+090 to Sta 0+160	A1
27	Quail Ridge Rd – Rehabilitation Apple Ln to Saskatchewan Ave – Sta 0+160 to Sta 0+237	A1
28	Ridley Street – Reconstruction Ridley PI to Fairlane Ave – Sta 0+102 to Sta 0+190	A1
29	Ridley Street – Reconstruction Ridley PI to Fairlane Ave – Sta 0+190 to Sta 0+289	A1

#### E2. GEOTECHNICAL REPORT

E2.1 Further to C3.1, the geotechnical report is provided to aid the Contractor's evaluation of the pavement structure and/or existing soil conditions. The geotechnical report is contained in Appendix 'A'.

#### E3. PROTECTION OF EXISTING TREES

- E3.1 The Contractor shall take the following precautionary steps to prevent damage from construction activities to existing boulevard trees within the limits of the construction area:
  - (a) The Contractor shall not stockpile materials and soil or park vehicles and equipment on boulevards within 2 metres of trees.
  - (b) Trees identified to be at risk by the Contract Administrator are to be strapped with 25 x 100 x 2400mm wood planks, or suitably protected as approved by the Contract Administrator.
  - (c) Excavation shall be performed in a manner that minimizes damage to the existing root systems. Where possible, excavation shall be carried out such that the edge of the excavation shall be a minimum of 1.5 times the diameter (measured in inches), with the outcome read in feet, from the closest edge of the trunk. Where roots must be cut to facilitate excavation, they shall be pruned neatly at the face of excavation.
  - (d) Operation of equipment within the dripline of the trees shall be kept to the minimum required to perform the work required. Equipment shall not be parked, repaired, refuelled; construction materials shall not be stored, and earth materials shall not be stockpiled within the driplines of trees. The dripline of a tree shall be considered to be the ground surface directly beneath the tips of its outermost branches. The Contractor shall ensure that the operations do not cause flooding or sediment deposition on areas where trees are located.

- Template Version: C420110321 RW
  - (e) Work on-site shall be carried out in such a manner so as to minimize damage to existing tree branches. Where damage to branches does occur, they shall be neatly pruned.
- E3.2 All damage to existing trees caused by the Contractor's activities shall be repaired to the requirements and satisfaction of the Contract Administrator and the City Forester or his designate.
- E3.3 No separate measurement or payment will be made for the protection of trees.
- E3.4 Except as required in clause E3.1(c) and E3.1(e), Elm trees shall not be pruned at any time between April 1 and July 31.

#### E4. TRAFFIC CONTROL

- E4.1 Further to clauses 3.6 and 3.7 of CW 1130:
  - (a) Where directed, the Contractor shall construct and maintain temporary asphalt ramps to alleviate vertical pavement obstructions such as manholes and planing drop-offs to the satisfaction of the Contract Administrator. Payment shall be in accordance with CW3410.
  - (b) In accordance with the Manual of Temporary Traffic Control in Work Areas on City Streets, the Contractor ("Agency" in the manual) shall make arrangements with the Traffic Services Branch of the City of Winnipeg to place all temporary regulatory signs. The Contractor shall bear all costs associated with the placement of temporary traffic control devices by the Traffic Services Branch of the City of Winnipeg in connection with the works undertaken by the Contractor.

#### E5. TRAFFIC MANAGEMENT

- E5.1 Further to clause 3.7 of CW 1130:
- E5.2 Further to clause 3.7 of CW 1130:
- E5.2.1 The Contractor shall schedule construction activities to meet the following:
  - (a) Camden Place will be closed to all traffic. The Contractor shall sign the street "Road Closed" in accordance with the Manual of Temporary Traffic Control. Local access shall be maintained to either the north or south backlane access at all times. The Contractor shall sign this portion of the street "Road Closed Local Access Only" in accordance with the Manual of Temporary Traffic Control. The Contract Administrator will allow the Contractor to maintain access for vehicles driving on compacted subbase material.
  - (b) Ridley Street between the two legs of Ridley Place will be closed to all traffic. The Contractor shall sign the street "Road Closed" in accordance with the Manual of Temporary Traffic Control. At least one lane shall be maintained for local access on Ridley Street between Ridley Place and Fairlane Avenue at all times during construction as well as the construction of temporary widenings to allow passing vehicles to pull in. The Contractor shall sign this portion of the street "Road Closed Local Access Only" in accordance with the Manual of Temporary Traffic Control.
  - (c) Southbound Hamilton Avenue will be closed to all traffic. Traffic in both directions shall be maintained at all times in the existing northbound lanes. The Contractor shall sign southbound "Road Closed" in accordance with the Manual of Temporary Traffic Control. City of Winnipeg Traffic Services will handle all signage with respect to the median crossovers.
  - (d) Garrioch Avenue will be closed to all traffic for half the length of the bay at a time. The Contractor shall sign half the street "Road Closed" in accordance with the Manual of Temporary Traffic Control.
  - (e) At least one lane for local access traffic shall be maintained along Barker Street during construction. The Contractor shall sign the street "Road Closed Local Access

- Only" in accordance with the Manual of Temporary Traffic Control. Intersecting streets and private approach access shall be maintained at all times.
- (f) At least one lane for local access traffic shall be maintained along Adsum Drive during construction. The Contractor shall sign the street "Road Closed Local Access Only" in accordance with the Manual of Temporary Traffic Control. Intersecting streets and private approach access shall be maintained at all times.
- (g) At least one lane for local access and bus traffic shall be maintained along southbound Hamilton Avenue during construction. The Contractor shall sign the street "Road Closed Local Access Only" in accordance with the Manual of Temporary Traffic Control. Intersecting streets and private approach access shall be maintained at all times.
- (h) At least one lane for local access traffic shall be maintained along Quail Ridge Road during construction. The Contractor shall sign the street "Road Closed Local Access Only" in accordance with the Manual of Temporary Traffic Control. Intersecting streets and private approach access shall be maintained at all times.
- E5.2.2 Should the Contractor be unable to maintain an existing access to a residence or business, he shall review the planned disruption with the business or residence and the Contract Administrator, and take reasonable measures to minimize the impact. The Contractor shall provide a minimum of 24 hours notification to the affected residence or business and the Contract Administrator, prior to disruption of access.
- E5.2.3 Pedestrian and ambulance/emergency vehicle access must be maintained at all times.

# E6. REFUSE AND RECYCLING COLLECTION

While access to refuse and/or recycling collection vehicles is restricted, on collection day(s) the Contractor shall move all of the affected property owners refuse and/or recycling materials to a nearby common area, prior to an established time, in accordance with E6.2 to permit the normal collection vehicles to collect the materials. Immediately following recycling collection the Contractor shall return recycling receptacles to the addresses marked on the receptacles.

# E6.2 Collection Schedule:

# Camden Place.

Collection Day(s): Recycling Day 5, Garbage is Autobin

*Collection Time:* **7:00 – 18:00** 

Garbage and recycling are back lane pickup. Camden east requires access or

Contractor to relocate recycling and bins and give assistance to trucks backing

Common Collection Area: up.

Ridley Street.

Collection Day(s): Garbage and Recycling Day 2

Collection Time: 7:00-18:00

Garbage is cart and recycling is blue box with front street pickup for both.

Contractor to relocate garbage and recycling to the corner of Ridley Place

Common Collection Area: (N.leg) and Ridley Street.

# **Hamilton Avenue Southbound**

Collection Day(s): Garbage and Recycling Day 3

Collection Time: 7:00-18:00

Common Collection Area: Garbage is cart and recycling is blue box. No pickups along Hamilton.

#### **Garrioch Street**

Collection Day(s): Garbage and Recycling Day 4

Collection Time: 7:00-18:00

Garbage is cart and recycling is blue box with front street pickup for both.

Contractor to relocate garbage and recycling to the corner of Garrioch Avenue

Common Collection Area: and Mount Royal Road.

**Barker Street** 

Collection Day(s): Garbage and Recycling Day 2

Collection Time: 7:00-18:00

Garbage and recycling are front street pickup. Contractor to relocate garbage

and recycling to the corner of Barker Street and Stack Street if truck access is

Common Collection Area: limited.

Adsum Drive

Collection Day(s): Garbage and Recycling Day 2

Collection Time: 7:00-18:00

Garbage is cart and recycling is blue box. Access to all intersecting streets will

be required.

**Burrows Avenue Westbound** 

Common Collection Area:

Collection Day(s): Garbage and Recycling Day 2

Collection Time: 7:00-18:00

Garbage is cart and recycling is blue box. Burrows south from Avery to

Common Collection Area: Smithhurst is Autobin back lane pickup.

Quail Ridge Road

Collection Day(s): Garbage and Recycling Day 3

Collection Time: 7:00-18:00

Garbage is cart and recycling is blue box. Access to all intersecting streets will

Common Collection Area: be required.

E6.3 No measurement or payment will be made for the work associated with this specification.

# E7. WATER OBTAINED FROM THE CITY

E7.1 Further to clause 3.7 of CW 1120, the Contractor shall pay for all costs, including sewer charges, associated with obtaining water from the City in accordance with the Waterworks and Sewer By-laws.

# E8. SURFACE RESTORATIONS

E8.1 Further to clause 3.3 of CW 1130, when Total Performance is not achieved in the year the Contract is commenced, the Contractor shall temporarily repair any Work commenced and not completed to the satisfaction of the Contract Administrator. The Contractor shall maintain the temporary repairs in a safe condition as determined by the Contract Administrator until permanent repairs are completed. The Contractor shall bear all costs associated with temporary repairs and their maintenance.

#### E9. INFRASTRUCTURE SIGNS

E9.1 The Contractor shall obtain infrastructure signs from the Traffic Services Sign Shop at 421 Osborne Street. The Contractor shall mount each sign securely to a rigid backing material approved by the Contract Administrator. The Contractor shall fasten each sign to a suitable support and erect and maintain one sign at each street as directed by the Contract Administrator. When the Contract Administrator considers the Work on the street complete, the Contractor shall remove and dispose of the signs and supports. No measurement for payment will be made for performing all operations herein described and all other items incidental to the work described

#### E10. SUPPLY AND INSTALL DETECTABLE WARNING SURFACE TILES

# **DESCRIPTION**

E10.1 This specification covers the supply and installation of detectable warning surface tiles in sidewalk ramps and multi-use path ramps.

#### SPECIFICATIONS AND DRAWINGS

- E10.2 Referenced Standard Construction Specifications and Standard Details
  - (a) CW 3235 Renewal of Existing Miscellaneous Concrete Slabs
  - (b) CW 3240 Renewal of Existing Curbs
  - (c) CW 3310 Portland Cement Concrete Pavement Works
  - (d) CW 3325 Portland Cement Concrete Sidewalk
  - (e) SD-229C Curb Ramp for Concrete Pavement
  - (f) SD-229D Curb Ramp for Asphalt Overlay
- E10.3 Attached; SDE Drawings and Installation Manual
  - (a) SDE-229A Curb Ramp Layout for Intersections
  - (b) SDE-229AA Detectable Warning Surface Tile in Curb Ramps for Intersections, Layout Option 1
  - (c) SDE-229AC 300x300 Detectable Warning Surface Tile, Layout Option 3
  - (d) SDE-229AD 300x300 Detectable Warning Surface Tile, Layout Option 3 DETAIL
  - (e) SDE-229AE Curb Ramp for Pedestrian Corridor with a Traffic Control Device
  - (f) SDE-229AF Detectable Warning Surface Tile Orientation for Offset Intersections
  - (g) SDE-229BB Detectable Warning Surface Tile in Curb Ramps for Medians
  - (h) SDE-229E Curb Ramp Depressed Curb
  - (i) Installation Instructions for Cast in Place Inline Dome Detectable/Tactile Warning Surface Tile

#### **MATERIALS**

- E10.4 Acceptable Detectable Warning Surface Tile product is:
  - (a) 610 x 1220mm (2'x 4') Armor-Tile Cast in Place (Federal Yellow).
  - (b) 300 x 300mm (1'x1') Armor-Tile cast in Place (Federal Yellow).

# Available from:

Engineered Plastics Inc. 1400 Cornwall Road Unit 6 Oakville, Ontario L6J 7W5

Attention: Manny Burgio

Ph: 800-682-2525 Fax: 800-769-4463

or

Alsip's Building Products
1 Cole Avenue
Winnipeg, Manitoba
Attention: Jason Alsip

Ph. 204-667-3330

- E10.4.1 Detectable warning surface tiles shall be Federal Yellow (USA); or Safety Yellow (Canada).
- E10.4.2 Detectable warning surface tiles shall be cast in place type.
- E10.4.3 Truncated domes on detectable warning surface tiles shall be in accordance with ADA Accessibility Guidelines (ADAAG).

#### **CONSTRUCTION METHODS**

- E10.5 Selection of Layout Options
- E10.5.1 Select the appropriate design layout for detectable warning surface tiles according to the following prioritized order:
- E10.5.2 Layout Option One Install detectable warning surface tiles in accordance with SDE-229A and SDE-229AA.
- E10.5.3 If two 610 x 1220mm tiles would physically overlap each other, or would be within 150mm of each other, or if one tile would lie within the circulation path towards the other tile, then install the detectable warning surface tiles according to the following order, Layout Option Two(2) or Three(3).
- E10.5.4 Layout Option Two Separate the tiles by moving either one or both tiles along the curb line in opposite directions, in accordance with this Specification, and keeping the ramp and pedestrian road crossing as perpendicular to the road as is possible, as directed by the Contact Administrator.
- E10.5.5 Layout Option Three Install detectable warning surface tiles in accordance with SDE-229AC and SDE-229AD.
- E10.6 General
- E10.6.1 Construct curb ramps, sidewalk ramps and multi-use paths in accordance with the referenced Standard Construction Specifications, Standard Details, and SDE drawings.
- E10.6.2 Detectable warning surface tile shall not be placed at private approaches or alleys.
- E10.6.3 All curb ramps opposite each other shall have the same width.
- E10.6.4 Construct the lip of the depressed curb in accordance with SDE 229E.
- E10.6.5 Construct ramp slopes in accordance with SD-229C and SD-229D. Use a ramp slope with preference for a slope as close to 5% maximum as possible.
- E10.6.6 Construct flare and curb taper slopes according to the following:
  - (a) If the curb taper is within a grassed area, construct the curb taper 900mm in length.
  - (b) When the flare and curb taper are in a full width sidewalk and the sidewalk area at the top of the ramp is <1500mm in width, construct the flare and curb taper at 5% slope to allow safe passage for wheelchairs in this area.
  - (c) When the flare and curb taper are in a full width sidewalk and the sidewalk area at the top of the ramp is ≥ 1500mm in width, construct the flare and curb taper at 10% slope.

Specifications Page 8 of 22

Template Version: C420110321 - RW

- E10.6.7 Install the detectable warning surface tile in accordance with the attached Installation Instructions. Drill additional 6mm air vent holes in the ribs under the tile as required, and use vibration to help seat the tile, to facilitate the installation process.
- E10.6.8 Trim the corner of the tile at curb radii in accordance with SDE-229AA and SDE-229AD.
- E10.6.9 Install the detectable warning surface tiles as shown on the referenced drawings or as directed by the Contract Administrator.
- E10.6.10 Orient the detectable warning surface tiles perpendicular to the crossing direction.
- E10.6.11 Locate gratings, access covers and other appurtenances outside of the sidewalk ramps, depressed curbs, rest areas, and gutters in front of the depressed curbs, as directed by the Contact Administrator.
- E10.7 Medians and Refuge Islands
- E10.7.1 Where the distance from back of curb to back of curb is 1.32m or greater, install one detectable warning surface tile 50mm from the back of each curb.
- E10.7.2 Where the distance from back of curb to back of curb is less than 1.32m, place the tiles 50mm from the back of curb and cut the tile(s) to fill the remaining area between the curbs.
- E10.8 Multi-Use Paths
- E10.8.1 2.0m Wide Depressed Curb for Multi-use Paths
  - (a) Construct a curb ramp with a 2.0m depressed curb at high volume collector and regional street intersections in accordance with SDE-229E, in accordance with Public Works Department guidelines and as directed by the Contract Administrator.
  - (b) Construct the concrete ramp 2.0m wide and a minimum of 1.50m deep from back of curb
  - (c) Construct the curb ramp in accordance with SD-229C and SD229D.
  - (d) Install one (1) 610mm x 1220mm tile centered to the 2.0m wide depressed curb. The part of the tile nearest the curb must be 50mm form the back of curb similar to tile placement in SDE-229AA.
- E10.8.2 3.5m Wide Depressed Curb for Multi-use Paths
  - (a) Construct a curb ramp with a 3.5m depressed curb at low volume collector and residential street intersections in accordance with SDE-229E, in accordance with Public Works Department guidelines and as directed by the Contact Administrator.
  - (b) Construct the concrete ramp 3.5m wide and a minimum of 1.50m deep from back of curb.
  - (c) Construct the curb ramp in accordance with SD-229C and SD229D.
  - (d) Install two (2) tiles in each concrete ramp, one (1) on each side for each direction. Place the short edge of each tile 150mm from the edge of the concrete ramp, with both tiles in line with each other transversely across the concrete ramp. The tile(s) nearest the curb must be 50mm from back of curb similar to tile placement in SDE-229AA.
  - (e) Saw cut the middle of the concrete slab, perpendicular to the curb and to a depth of D/4. Cut additional sawcuts as directed by the Contract Administrator.

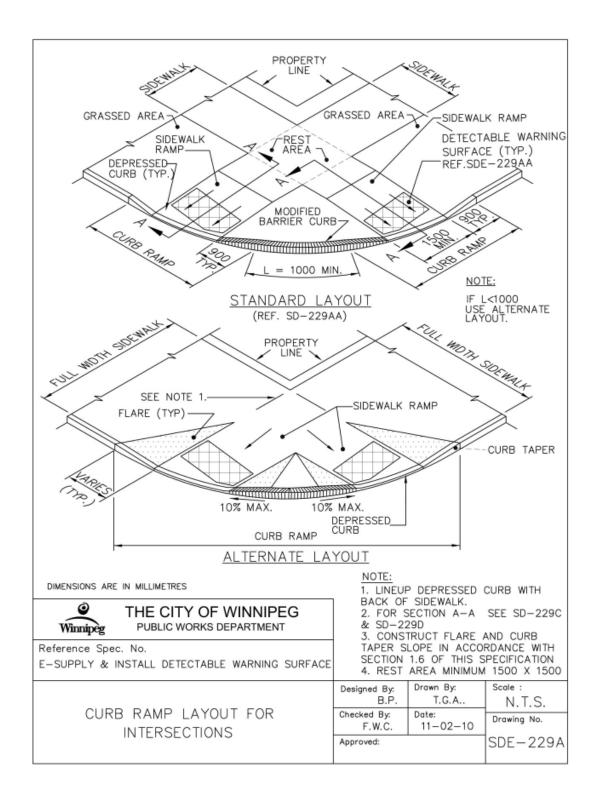
# MEASUREMENT AND PAYMENT

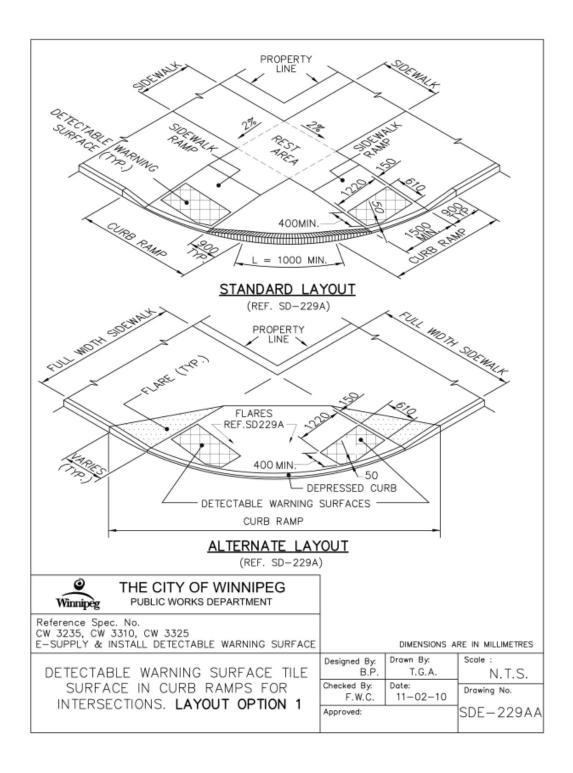
- E10.9 610 x 1220mm Detectable Warning Surface Tiles
- E10.9.1 Supply and installation of detectable warning surface tiles will be measured on a unit basis and paid for at the Contract Unit Price for "610 x 1220mm Detectable Warning Surface Tiles". The number of units to be paid for will be the total number of full or trimmed tiles

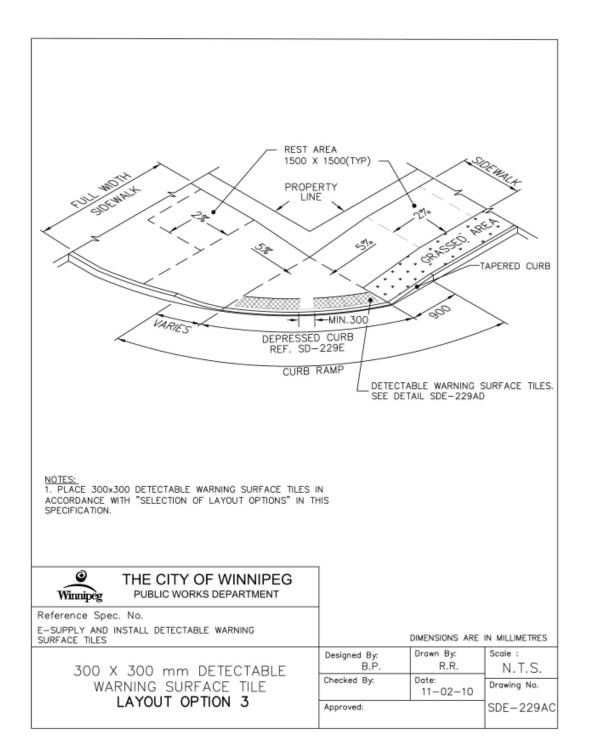
supplied and installed in accordance with this specification, accepted and measured by the Contract Administrator.

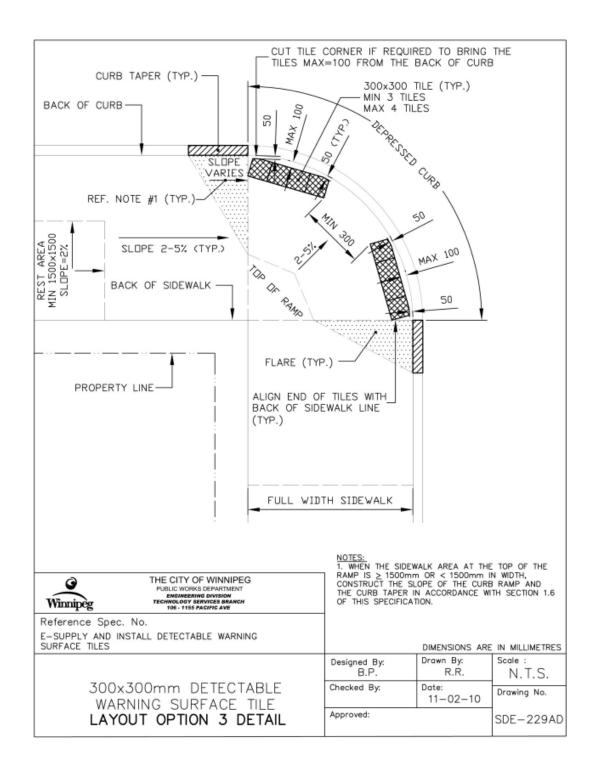
- E10.10 300 x 300mm Detectable Warning Surface Tiles
- E10.10.1 Supply and installation of detectable warning surface tiles will be measured on a unit basis and paid for at the Contract Unit Price for "300 x 300mm Detectable Warning Surface Tiles". The number of units to be paid for will be the total number of full or trimmed tiles supplied and installed in accordance with this specification, accepted and measured by the Contract Administrator.
- E10.10.2 The area under the detectable warning surface tile is part of the concrete sidewalk ramp and will be paid in accordance with CW 3235 or CW 3325.
- E10.10.3 The concrete sidewalk ramp and the concrete ramp for multi-use paths will be paid as 100mm sidewalk in accordance with CW 3235 or CW 3325.
- E10.10.4 Curb ramp will be paid in accordance with CW 3240 or CW 3310.

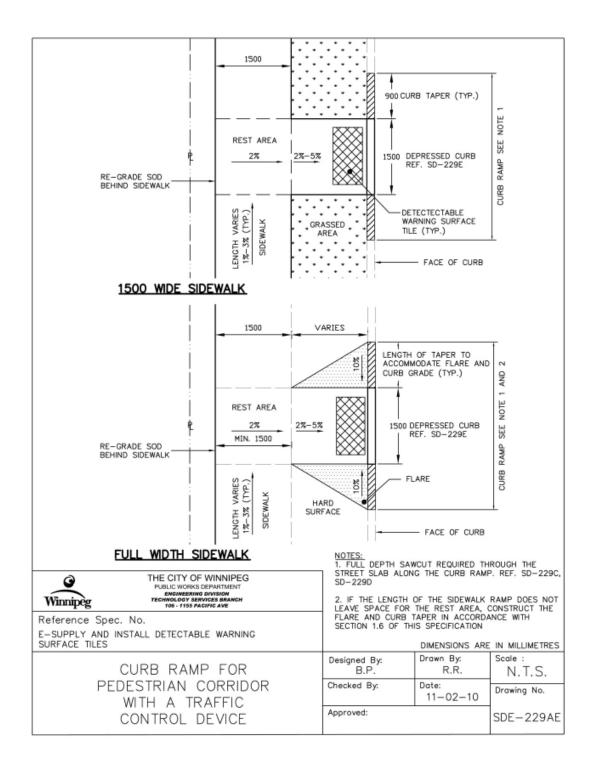
DRAWINGS AND INSTALLATION MANUAL

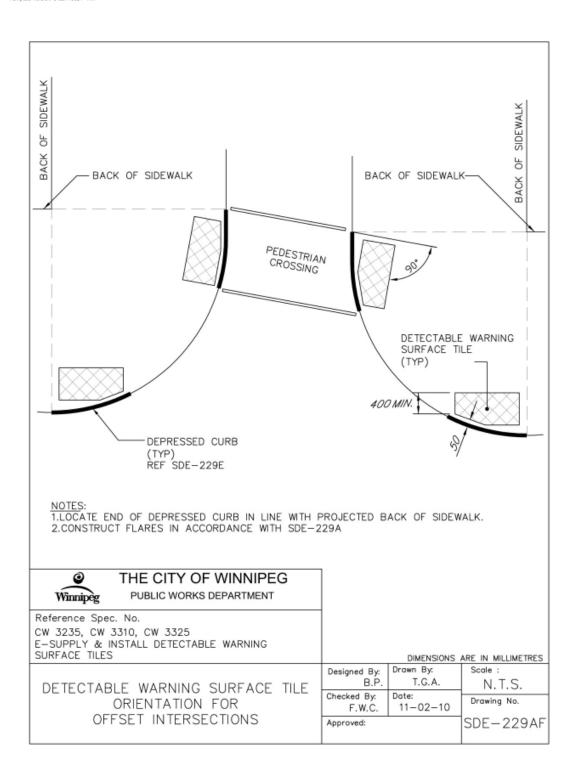


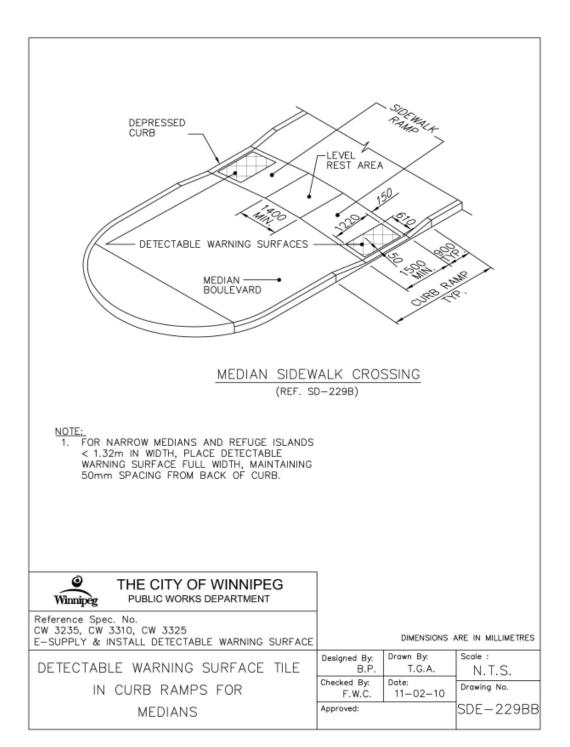


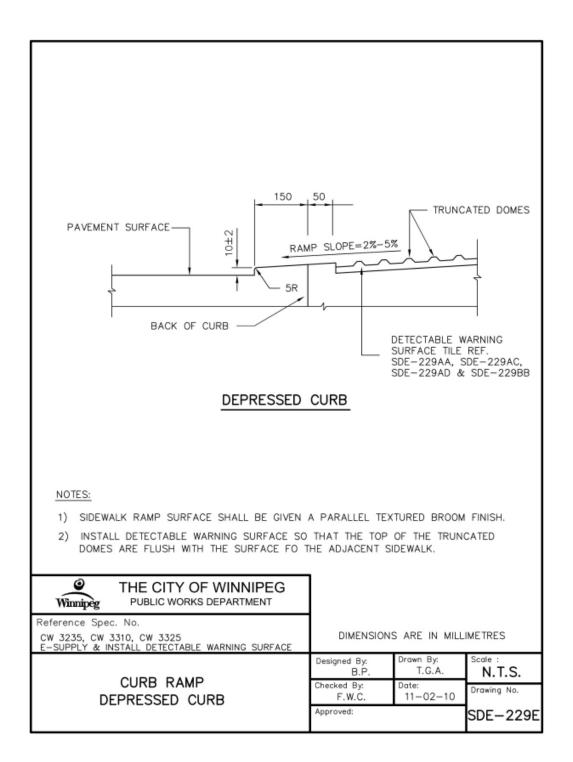












# INSTALLATION INSTRUCTIONS FOR CAST IN PLACE INLINE DOME DETECTABLE/TACTILE WARNING SURFACE TILE

- (a) During Cast In Place Detectable/Tactile Warning Surface Tile installation procedures, ensure adequate safety guidelines are in place and that they are in accordance with the applicable industry and government standards.
- (b) The specifications of the structural embedment flange system and related materials shall be in strict accordance with the contract documents and the guidelines set by their respective manufacturers. Do not set Cast In Place tiles in asphaltic concrete.
- (c) The physical characteristics of the concrete shall be consistent with the contract specifications. An overly wet mix will cause the tile to float. Under these conditions, suitable weights such as 2 concrete blocks or sandbags (12 kg) shall be placed on each tile.
- (d) Prior to placement of the Cast In Place Detectable/Tactile Warning Surface Tile system, the contract drawings shall be reviewed.
- (e) The concrete pouring and finishing operations require typical mason's tools, however, a 4' long level with electronic slope readout, 12 kg weights, and a large non-marring rubber mallet are specific to the installation of the Cast In Place Detectable/Tactile Warning Surface Tile system. A vibrating mechanism can be employed, if desired. The vibrating unit should be fixed to a soft base such as wood, at least 0.3m square.
- (f) The factory-installed plastic sheeting must remain in place during the entire installation process to prevent the splashing of concrete onto the finished surface of the tile.
- (g) When preparing to set the tile, it is important that NO concrete be removed in the area to accept the tile. It is imperative that the installation technique eliminates any air voids under the tile. Holes in the tile perimeter allow air to escape during the installation process. Concrete will flow through the large holes in each embedment flange on the underside of the tile. This will lock the tile solidly into the cured concrete.
- (h) The concrete shall be poured and finished true and smooth to the required dimensions and slope prior to the tile placement. The tile shall be placed in accordance with the contract drawings.
- (i) The Cast In Place Detectable/Tactile Warning Surface Tiles shall be tamped (or vibrated) into the fresh concrete to ensure that the surface of the truncated domes are flush to the adjacent concrete surface. Embedment of the tile so the top of the truncated domes are flush with the adjacent concrete will reduce the possibility of damage due to snow clearing operations. The embedment process should not be accomplished by stepping on the tile as this may cause uneven setting which can result in air voids under the tile surface.
- (j) While concrete is workable, a 3/8" radius edging tool shall be used to create a finished edge of concrete, a steel trowel shall then be used to finish the concrete around the tile's perimeter.
- (k) During and after the tile installation and the concrete curing stage, it is imperative that there is no walking, leaning or external force placed on the tile that may rock the tile causing a void between the underside of tile and concrete.
- (I) Following tile placement, review installation tolerances to contract drawings and adjust tile before the concrete sets. Two suitable weights of 12kg each shall be placed on each tile as necessary to ensure solid contact of the underside of tile to concrete.
- (m) Following the concrete curing stage, protective plastic wrap is to be removed from the tile surface by cutting the plastic with a sharp knife, tight to the concrete/tile interface. If concrete bled under the plastic, a soft brass wire brush will clean the residue without damage to the tile surface.
- (n) If required, individual tiles can be bolted together using ¼ inch or equivalent hardware. This can help to ensure that adjacent tiles are flush to each other during the installation process. Tape or caulking can be placed on the underside of the bolted butt joint to ensure that

- concrete does not rise up between the tiles during installation. Any protective plastic wrap which was peeled back to facilitate bolting or cutting, should be replaced and taped to ensure that the tile surface remains free of concrete during the installation process.
- (o) Tiles can be cut using a continuous rim diamond blade in a circular saw or mini-grinder. Use of a straightedge to guide the cut is advisable where appropriate.

# E11. REMOVAL OF EXISTING PIPES

#### **DESCRIPTION**

E11.1 This specification shall amend and supplement Specification CW 2130 and CW 3210.

#### **CONSTRUCTION METHODS**

E11.2 Removal of existing pipes shall consist of existing catchbasin or curb inlet leads which are to be removed in order to facilitate the installation of new catchbasins or catch pits.

#### **MEASUREMENT AND PAYMENT**

E11.3 The removal of existing pipes by excavating, removing and disposing of existing pipe will be measured on a length basis. The length to be paid for shall be the total number of linear metres of pipe removed from the specified area measured horizontally at grade. Removal of existing pipes will be paid for at the Contract Unit Price for "Removal of Existing Pipes", which price shall be payment in full for the supply of all materials and for performing all operations required to complete the work as specified.

# E12. SUPPLY AND INSTALL NEW WATERMAIN VALVE BOX

# **DESCRIPTION**

E12.1 This specification covers the supply and installation of a new watermain valve box on Hamilton Avenue (NW corner of Hamilton Avenue and Sonnichsen Place) where one is missing.

# **SPECIFICATION AND DRAWINGS**

- E12.2 Referenced Standard Construction Specifications and Standard Details.
  - (a) CW 2100 Watermains
  - (b) SD-016 Standard Watermain Valve Installation
  - (c) AP-001 Standard Valve Box

# **MATERIALS**

E12.3 Use only those products listed as Approved Products for Underground Use in the City of Winnipeg found on the City of Winnipeg, Materials Management web site at: <a href="http://www.winnipeg.ca/matmgt/spc/">http://www.winnipeg.ca/matmgt/spc/</a>

# **CONSTRUCTION METHODS**

- E12.4 Verification of Valve Stem
- E12.4.1 The Contractor shall test the existing valve stem to conform that it is still connected to the watermain gate valve and operating correctly. if the valve stem is not connected properly then the Contractor shall excavate and install a new valve in accordance with CW 2110.
- E12.5 Valve Box
- E12.5.1 The Contractor shall supply a new City of Winnipeg two piece adjustable cast iron valve box with hinged lid in accordance with CW 2110 and AP-001.

- E12.5.2 The Contractor shall install the valve box plumb over the existing valve, centered on the stem with the top of the box at finished grade.
- E12.5.3 The Contractor shall ensure that the inside of the valve box is clean.

#### **MEASUREMENT AND PAYMENT**

- E12.6 New Watermain Valve Box
- E12.6.1 Supply and installation of new watermain valve box will be measured on a unit basis and paid for at the Contract Unit Price for 'New Valve Box". The number of units to be paid for will be the total number of valve boxes supplied and installed in accordance with this specification, accepted and measured by the Contract Administrator.

#### E13. ADJUSTMENT OF SPRINKLER HEADS

#### **DESCRIPTION**

E13.1 Further to CW 3210, this specification covers the adjustment of existing sprinkler heads within the City of Winnipeg right-of-way to match proposed boulevard grading requirements.

# **MATERIALS**

- E13.2 Sprinkler Heads and Irrigation Piping
- E13.2.1 If, in the opinion of the Contract Administrator, new irrigation piping is required it shall be Series 100, High Density Polyethylene pipe and conform to CSA B137.0 and B137.1, CGSB-41-GP-25m and ASTM D-1248-78. Fittings shall be approved brass saddle fittings at head connections and socket-fusion external fittings at pipe connections. All fittings will be sized to fit pipe diameter and of a pressure rating equal to or better than adjacent pipe. Three elbow swing joints shall be unplasticized schedule 80 threaded PVC pipe and schedule 40 fittings.

## CONSTRUCTION METHODS

- E13.3 Contractor to locate and mark existing sprinkler heads and irrigation piping prior to undertaking any excavation of boulevards.
- E13.4 Contractor to verify with Owner that existing sprinkler heads and piping is functional prior to any grade adjustments.
- E13.5 Raise or lower existing sprinkler heads and relocate up to 2.0 metres to match finished grade of grassed area. Ensure sprinkler head is plumb and maintain existing sprinkler head direction.
- E13.6 Adjust existing irrigation lines to maintain existing cover requirements. The Contractor may be required to lower or raise irrigation lines or supplement with additional length of pipe. Pipe material to match or exceed existing pipe material.
- E13.7 Contractor is responsible to replace any damaged sprinkler heads or irrigation lines as a result of construction activities.
- E13.8 Upon completion of adjustments after final acceptance of sodded areas, the Contractor shall arrange for the inspection of sprinkler heads and irrigation system with the Contract Administrator to ensure proper functioning of system.
- E13.9 Contractor to repair any deficiencies to the satisfaction of the Contract Administrator.

#### MEASUREMENT AND PAYMENT

- E13.10 Adjustment of Sprinkler Heads
- E13.10.1 Adjustment of existing sprinkler heads will be measured on a unit basis and paid for at the Contract Unit Price per unit for "Adjustment of Sprinkler Head". The number of units to be paid for will be the total number of sprinkler heads adjusted in accordance with this specification, accepted and measured by the Contract Administrator.
- E13.11 Replace Existing Sprinkler Pipe
- E13.11.1 Replacement of existing sprinkler pipe will be measured on a linear metre basis and paid for at the Contract Unit Price for "Replace Existing Sprinkler Pipe". The length to be paid for shall be the total number of metres of pipe supplied and installed in accordance with this Specification, accepted and measured by the Contract Administrator.

## E14. PARTIAL DEPTH PATCHING OF EXISTING JOINTS

**DESCRIPTION** 

- E14.1 General
- E14.1.1 This specification covers the Partial Depth Patching of existing concrete pavement joints.
- E14.2 Referenced Standard Construction Specifications
  - (a) CW 3230 Full-Depth Patching of Existing Slabs and Joints
  - (b) CW 3410 Asphalt Concrete Pavement Works

**MATERIALS** 

- E14.3 Asphalt Materials
- E14.3.1 Asphalt material will be Type 1A supplied in accordance with Sections 5 and 6 of CW 3410.
- E14.4 Tack Coat
- E14.4.1 Tack Coat will be undiluted SS-1 emulsified asphalt or approval equal.

# CONSTRUCTION METHODS

- E14.5 Planing of Joints
- E14.5.1 Plane existing joints designated by the Contract Administrator to a minimum depth of 50 mm and a maximum of depth 90 mm to remove ravelled or deteriorated concrete. Width of joint to be planed will vary with depth.
- E14.5.2 Should the depth of joint deterioration exceed the maximum indicated, as determined by the Contract Administrator, the entire joint shall be renewed and paid for in accordance with CW 3230 as a full depth joint repair. Planing completed shall be paid for in accordance with Section 14.7 of this specification
- E14.5.3 Dispose of material in accordance with Section 3.4 of CW 1130.
- E14.6 Placement of Asphalt Material
- E14.6.1 Prior to placement of asphalt material, the planed joint shall be swept or blow clean of any loose material.
- E14.6.2 Apply Tack Coat uniformly on the entire surface of the planed joint. The application rate shall not exceed 0.23 litres per square metre. The planed joint shall be dry prior to applying the tack coat.

- E14.6.3 Place and compact asphalt material in accordance with Section 9.3 of CW 3410 to the satisfaction of the Contract Administrator. The finished elevation of the patch shall be flush with surrounding pavement surface.
- E14.6.4 Compact the asphalt material to an average 95% of the 75 blow Marshall Density of the paving mixture with no individual test being less than 90 %.
- E14.6.5 Ensure that no traffic is allowed to travel over the patched area until the asphalt has cooled to atmospheric temperature.

# MEASUREMENT AND PAYMENT

- E14.7 Partial Depth Planing of Existing Joints
- E14.7.1 Partial Depth Planing of Existing Joints will be measured on an area basis and paid for at the Contract Unit Price per square metre for "Partial Depth Planing of Existing Joints". The area to be paid for will be the total number of square metres of joints planed in accordance with this specification, accepted and measured by the Contract Administrator.
- E14.8 Asphalt Patching of Partial Depth Joints
- E14.9 Asphalt Patching of Partial Depth Joints will be measured on an area basis and paid for at the Contract Unit Price per square metre for "Asphalt Patching of Partial Depth Joints". The area to be paid for will be the total number of square metres of joints patched in accordance with this specification, accepted, and measured by the Contract Administrator.