

# THE CITY OF WINNIPEG

# **BID OPPORTUNITY**

**BID OPPORTUNITY NO. 180-2012** 

2012 REGIONAL STREETS MILL AND FILL PROGRAM – ST. ANNE'S ROAD N/B, LAGIMODIERE BOULEVARD S/B, MCPHILLIPS STREET S/B, ST. MARY'S ROAD

The City of Winnipeg Bid Opportunity No. 180-2012

Template Version: C420120228 - RW

## **TABLE OF CONTENTS**

PART A - BID SUBMISSION		
Form A: Bid Form B: Prices Form G1: Bid Bond and Agree Form G2: Irrevocable Standby	ement to Bond y Letter of Credit and Undertaking	1 4 14 16
PART B - BIDDING PROCEDUR	ES	
B1. Contract Title B2. Submission Deadline B3. Enquiries B4. Addenda B5. Substitutes B6. Bid Components B7. Bid B8. Prices B9. Qualification B10. Bid Security B11. Opening of Bids and Re B12. Irrevocable Bid B13. Withdrawal of Bids B14. Evaluation of Bids B15. Award of Contract	elease of Information	1 1 1 2 3 3 4 4 5 6 6 7 7
PART C - GENERAL CONDITION C0. General Conditions	NS	1
PART D - SUPPLEMENTAL COM	NDITIONS	
General D1. General Conditions D2. Scope of Work D3. Contract Administrator D4. Contractor's Supervisor D5. Ownership of Informatio D6. Notices D7. Furnishing of Document	on, Confidentiality and Non Disclosure	1 1 1 2 2 2 2
Submissions  D8. Authority to Carry on Bu  D9. Safe Work Plan  D10. Insurance  D11. Performance Security  D12. Subcontractor List  D13. Detailed Work Schedule		3 3 3 3 4 4
Schedule of Work D14. Commencement D15. Working Days D16. Restricted Work Hours D17. Work By Others D18. Sequence of Work D19. Substantial Performance D20. Total Performance D21. Liquidated Damages D22. Scheduled Maintenance		4 5 5 5 6 6 6 7 7

The City of Winnipeg Bid Opportunity No. 180-2012

Template Version: C420120228 - RW

	D23.	rol of Work Job Meetings Prime Contractor – The Workplace Safety and Health Act (Manitoba)	7 8
		surement and Payment Payment	8
	Warr D26.	<b>anty</b> Warranty	8
	Form	H1: Performance Bond	9
	Form	H2: Irrevocable Standby Letter of Credit	11
	Form	J: Subcontractor List	13
РΑ	RTE	- SPECIFICATIONS	
	Gene	eral	
		Applicable Specifications and Drawings	1
	E2.	Office Facilities	1
	E3.	Protection Of Existing Trees	1
		Traffic Control	2 2 3
		Traffic Management	2
		Operating Constraints for Work in Close Proximity to the McPhillips Street Feedermain	3
		Refuse and Recycling Collection	5
		Pedestrian Safety	6
		Water Obtained From the City	6
		Surface Restorations	6
		Partial Depth Patching of Existing Joints	6
		Salt Tolerant Grass Seeding	8
		Supply and Install Detectable Warning Surface Tiles	8
	<b>∟14</b> .	Infrastructure Signs	21

## **PART B - BIDDING PROCEDURES**

#### **B1.** CONTRACT TITLE

B1.1 2012 REGIONAL STREETS MILL AND FILL PROGRAM – ST. ANNE'S ROAD N/B, LAGIMODIERE BOULEVARD S/B, MCPHILLIPS STREET S/B, ST. MARY'S ROAD

## **B2. SUBMISSION DEADLINE**

- B2.1 The Submission Deadline is 12:00 noon Winnipeg time, April 11, 2012.
- B2.2 Bids determined by the Manager of Materials to have been received later than the Submission Deadline will not be accepted and will be returned upon request.
- B2.3 The Contract Administrator or the Manager of Materials may extend the Submission Deadline by issuing an addendum at any time prior to the time and date specified in B2.1.

#### **B3.** ENQUIRIES

- B3.1 All enquiries shall be directed to the Contract Administrator identified in D3.1.
- B3.2 If the Bidder finds errors, discrepancies or omissions in the Bid Opportunity, or is unsure of the meaning or intent of any provision therein, the Bidder shall notify the Contract Administrator of the error, discrepancy or omission, or request a clarification as to the meaning or intent of the provision at least five (5) Business Days prior to the Submission Deadline.
- B3.3 Responses to enquiries which, in the sole judgment of the Contract Administrator, require a correction to or a clarification of the Bid Opportunity will be provided by the Contract Administrator to all Bidders by issuing an addendum.
- B3.4 Responses to enquiries which, in the sole judgment of the Contract Administrator, do not require a correction to or a clarification of the Bid Opportunity will be provided by the Contract Administrator only to the Bidder who made the enquiry.
- B3.5 The Bidder shall not be entitled to rely on any response or interpretation received pursuant to B3 unless that response or interpretation is provided by the Contract Administrator in writing.

## **B4.** ADDENDA

- B4.1 The Contract Administrator may, at any time prior to the Submission deadline, issue addenda correcting errors, discrepancies or omissions in the Bid Opportunity, or clarifying the meaning or intent of any provision therein.
- B4.2 The Contract Administrator will issue each addendum at least two (2) Business Days prior to the Submission Deadline, or provide at least two (2) Business Days by extending the Submission Deadline.
- B4.2.1 Addenda will be available on the Bid Opportunities page at The City of Winnipeg, Corporate Finance, Materials Management Division website at <a href="http://www.winnipeg.ca/matmgt/bidopp.asp">http://www.winnipeg.ca/matmgt/bidopp.asp</a>
- B4.2.2 The Bidder is responsible for ensuring that he/she has received all addenda and is advised to check the Materials Management Division website for addenda regularly and shortly before the Submission Deadline, as may be amended by addendum.
- B4.3 The Bidder shall acknowledge receipt of each addendum in Paragraph 10 of Form A: Bid. Failure to acknowledge receipt of an addendum may render a Bid non-responsive.

## **B5.** SUBSTITUTES

- B5.1 The Work is based on the Plant, Materials and methods specified in the Bid Opportunity.
- B5.2 Substitutions shall not be allowed unless application has been made to and prior approval has been granted by the Contract Administrator in writing.
- B5.3 Requests for approval of a substitute will not be considered unless received in writing by the Contract Administrator at least five (5) Business Days prior to the Submission Deadline.
- B5.4 The Bidder shall ensure that any and all requests for approval of a substitute:
  - (a) provide sufficient information and details to enable the Contract Administrator to determine the acceptability of the Plant, Material or method as either an approved equal or alternative:
  - (b) identify any and all changes required in the applicable Work, and all changes to any other Work, which would become necessary to accommodate the substitute;
  - (c) identify any anticipated cost or time savings that may be associated with the substitute;
  - (d) certify that, in the case of a request for approval as an approved equal, the substitute will fully perform the functions called for by the general design, be of equal or superior substance to that specified, is suited to the same use and capable of performing the same function as that specified and can be incorporated into the Work, strictly in accordance with the proposed work schedule and the dates specified in the Supplemental Conditions for Substantial Performance and Total Performance;
  - (e) certify that, in the case of a request for approval as an approved alternative, the substitute will adequately perform the functions called for by the general design, be similar in substance to that specified, is suited to the same use and capable of performing the same function as that specified and can be incorporated into the Work, strictly in accordance with the proposed work schedule and the dates specified in the Supplemental Conditions for Substantial Performance and Total Performance.
- B5.5 The Contract Administrator, after assessing the request for approval of a substitute, may in his/her sole discretion grant approval for the use of a substitute as an "approved equal" or as an "approved alternative", or may refuse to grant approval of the substitute.
- B5.6 The Contract Administrator will provide a response in writing, at least two (2) Business Days prior to the Submission Deadline, only to the Bidder who requested approval of the substitute.
- B5.6.1 The Bidder requesting and obtaining the approval of a substitute shall be entirely responsible for disseminating information regarding the approval to any person or persons he/she wishes to inform.
- B5.7 If the Contract Administrator approves a substitute as an "approved equal", any Bidder may use the approved equal in place of the specified item.
- B5.8 If the Contract Administrator approves a substitute as an "approved alternative", any Bidder bidding that approved alternative may base his/her Total Bid Price upon the specified item but may also indicate an alternative price based upon the approved alternative. Such alternatives will be evaluated in accordance with B14.
- B5.9 No later claim by the Contractor for an addition to the Total Bid Price because of any other changes in the Work necessitated by the use of an approved equal or an approved alternative will be considered.
- B5.10 Notwithstanding B5.2 to B5.9, in accordance with B6.6, deviations inconsistent with the Bid Opportunity document shall be evaluated in accordance with B14.1(a).

## **B6.** BID COMPONENTS

- B6.1 The Bid shall consist of the following components:
  - (a) Form A: Bid;
  - (b) Form B: Prices, hard copy;
  - (c) Bid Security;
    - Form G1: Bid Bond and Agreement to Bond, or Form G2: Irrevocable Standby Letter of Credit and Undertaking, or a certified cheque or draft;
- B6.2 Further to B6.1, the Bidder should include the written correspondence from the Contract Administrator approving a substitute in accordance with B5.
- B6.3 All components of the Bid shall be fully completed or provided, and submitted by the Bidder no later than the Submission Deadline, with all required entries made clearly and completely, to constitute a responsive Bid.
- B6.4 The Bid shall be submitted enclosed and sealed in an envelope clearly marked with the Bid Opportunity number and the Bidder's name and address.
- B6.4.1 Samples or other components of the Bid which cannot reasonably be enclosed in the envelope may be packaged separately, but shall be clearly marked with the Bid Opportunity number, the Bidder's name and address, and an indication that the contents are part of the Bidder's Bid.
- B6.4.2 A hard copy of Form B: Prices must be submitted with the Bid. If there is any discrepancy between the Adobe PDF version of Form B: Prices and the Microsoft Excel version of Form B: Prices, the PDF version shall take precedence.
- B6.5 Bidders are advised not to include any information/literature except as requested in accordance with B6.1.
- B6.6 Bidders are advised that inclusion of terms and conditions inconsistent with the Bid Opportunity document, including the General Conditions, will be evaluated in accordance with B14.1(a).
- B6.7 Bids submitted by facsimile transmission (fax) or internet electronic mail (e-mail) will not be accepted.
- B6.8 Bids shall be submitted to:

The City of Winnipeg Corporate Finance Department Materials Management Division 185 King Street, Main Floor Winnipeg MB R3B 1J1

## B7. BID

- B7.1 The Bidder shall complete Form A: Bid, making all required entries.
- B7.2 Paragraph 2 of Form A: Bid shall be completed in accordance with the following requirements:
  - (a) if the Bidder is a sole proprietor carrying on business in his/her own name, his/her name shall be inserted;
  - (b) if the Bidder is a partnership, the full name of the partnership shall be inserted;
  - (c) if the Bidder is a corporation, the full name of the corporation shall be inserted;

Bidding Procedures Page 4 of 8

Template Version: C420120228 - RW

- (d) if the Bidder is carrying on business under a name other than his/her own, the business name and the name of every partner or corporation who is the owner of such business name shall be inserted.
- B7.2.1 If a Bid is submitted jointly by two or more persons, each and all such persons shall identify themselves in accordance with B7.2.
- B7.3 In Paragraph 3 of Form A: Bid, the Bidder shall identify a contact person who is authorized to represent the Bidder for purposes of the Bid.
- B7.4 Paragraph 12 of Form A: Bid shall be signed in accordance with the following requirements:
  - (a) if the Bidder is a sole proprietor carrying on business in his/her own name, it shall be signed by the Bidder;
  - (b) if the Bidder is a partnership, it shall be signed by the partner or partners who have authority to sign for the partnership;
  - (c) if the Bidder is a corporation, it shall be signed by its duly authorized officer or officers and the corporate seal, if the corporation has one, shall be affixed;
  - (d) if the Bidder is carrying on business under a name other than his/her own, it shall be signed by the registered owner of the business name, or by the registered owner's authorized officials if the owner is a partnership or a corporation.
- B7.4.1 The name and official capacity of all individuals signing Form A: Bid should be printed below such signatures.
- B7.5 If a Bid is submitted jointly by two or more persons, the word "Bidder" shall mean each and all such persons, and the undertakings, covenants and obligations of such joint Bidders in the Bid and the Contract, when awarded, shall be both joint and several.

#### B8. PRICES

- B8.1 The Bidder shall state a price in Canadian funds for each item of the Work identified on Form B: Prices.
- B8.1.1 For the convenience of Bidders, and pursuant to B6.4.2 and B14.3.3, an electronic spreadsheet Form B: Prices in Microsoft Excel (.xls) format is available along with the Adobe PDF documents for this Bid Opportunity on the Bid Opportunities page at the Materials Management Division website at <a href="http://www.winnipeg.ca/matmgt/">http://www.winnipeg.ca/matmgt/</a>
- B8.2 The quantities listed on Form B: Prices are to be considered approximate only. The City will use said quantities for the purpose of comparing Bids.
- B8.3 The quantities for which payment will be made to the Contractor are to be determined by the Work actually performed and completed by the Contractor, to be measured as specified in the applicable Specifications.
- B8.4 Payments to Non-Resident Contractors are subject to Non-Resident Withholding Tax pursuant to the Income Tax Act (Canada).

## **B9. QUALIFICATION**

- B9.1 The Bidder shall:
  - (a) undertake to be in good standing under The Corporations Act (Manitoba), or properly registered under The Business Names Registration Act (Manitoba), or otherwise properly registered, licensed or permitted by law to carry on business in Manitoba; and
  - (b) be financially capable of carrying out the terms of the Contract; and
  - (c) have all the necessary experience, capital, organization, and equipment to perform the Work in strict accordance with the terms and provisions of the Contract.

- B9.2 The Bidder and any proposed Subcontractor (for the portion of the Work proposed to be subcontracted to them) shall:
  - (a) be responsible and not be suspended, debarred or in default of any obligations to the City. A list of suspended or debarred individuals and companies is available on the Information Connection page at The City of Winnipeg, Corporate Finance, Materials Management Division website at http://www.winnipeg.ca/matmqt/debar.stm
- B9.3 The Bidder and/or any proposed Subcontractor (for the portion of the Work proposed to be subcontracted to them) shall:
  - (a) have successfully carried out work similar in nature, scope and value to the Work; and
  - (b) be fully capable of performing the Work required to be in strict accordance with the terms and provisions of the Contract; and
  - (c) have a written workplace safety and health program if required pursuant to The Workplace Safety and Health Act (Manitoba).
- B9.4 Further to B9.3(c), the Bidder shall, within five (5) Business Days of a request by the Contract Administrator, provide proof satisfactory to the Contract Administrator that the Bidder/Subcontractor has a workplace safety and health program meeting the requirements of The Workplace Safety and Health Act (Manitoba), by providing:
  - (a) a valid COR certification number under the Certificate of Recognition (COR) Program administered by the Manitoba Construction Safety Association or by the Manitoba Heavy Construction Association's Safety, Health and Environment Program; or
  - (b) a report or letter to that effect from an independent reviewer acceptable to the City. (A list of acceptable reviewers and the review template are available on the Information Connection page at The City of Winnipeg, Corporate Finance, Materials Management Division website at <a href="http://www.winnipeg.ca/matmgt/">http://www.winnipeg.ca/matmgt/</a>
- B9.5 The Bidder shall submit, within three (3) Business Days of a request by the Contract Administrator, proof satisfactory to the Contract Administrator of the qualifications of the Bidder and of any proposed Subcontractor.
- B9.6 The Bidder shall provide, on the request of the Contract Administrator, full access to any of the Bidder's equipment and facilities to confirm, to the Contract Administrator's satisfaction, that the Bidder's equipment and facilities are adequate to perform the Work.

## **B10.** BID SECURITY

- B10.1 The Bidder shall provide bid security in the form of:
  - (a) a bid bond, in the amount of at least ten percent (10%) of the Total Bid Price, and agreement to bond of a company registered to conduct the business of a surety in Manitoba, in the form included in the Bid Submission (Form G1: Bid Bond and Agreement to Bond); or
  - (b) an irrevocable standby letter of credit, in the amount of at least ten percent (10%) of the Total Bid Price, and undertaking issued by a bank or other financial institution registered to conduct business in Manitoba and drawn on a branch located in Winnipeg, in the form included in the Bid Submission (Form G2: Irrevocable Standby Letter of Credit and Undertaking); or
  - (c) a certified cheque or draft payable to "The City of Winnipeg", in the amount of at least fifty percent (50%) of the Total Bid Price, drawn on a bank or other financial institution registered to conduct business in Manitoba.
- B10.1.1 If the Bidder submits alternative bids, the bid security shall be in the amount of the specified percentage of the highest Total Bid Price submitted.
- B10.1.2 All signatures on bid securities shall be original.

- B10.1.3 The Bidder shall sign the Bid Bond.
- B10.1.4 The Surety shall sign and affix its corporate seal on the Bid Bond and the Agreement to Bond.
- B10.2 The bid security of the successful Bidder and the next two lowest evaluated responsive and responsible Bidders will be released by the City when a Contract for the Work has been duly executed by the successful Bidder and the performance security furnished as provided herein. The bid securities of all other Bidders will be released when a Contract is awarded.
- B10.2.1 Where the bid security provided by the successful Bidder is in the form of a certified cheque or draft pursuant to B10.1(c), it will be deposited and retained by the City as the performance security and no further submission is required.
- B10.2.2 The City will not pay any interest on certified cheques or drafts furnished as bid security or subsequently retained as performance security.
- B10.3 The bid securities of all Bidders will be released by the City as soon as practicable following notification by the Contract Administrator to the Bidders that no award of Contract will be made pursuant to the Bid Opportunity.

#### B11. OPENING OF BIDS AND RELEASE OF INFORMATION

- B11.1 Bids will be opened publicly, after the Submission Deadline has elapsed, in the office of the Corporate Finance Department, Materials Management Division, or in such other office as may be designated by the Manager of Materials.
- B11.1.1 Bidders or their representatives may attend.
- B11.1.2 Bids determined by the Manager of Materials, or his/her designate, to not include the bid security specified in B10 will not be read out.
- B11.2 Following the submission deadline, the names of the Bidders and their Total Bid Prices (unevaluated, and pending review and verification of conformance with requirements) will be available on the Closed Bid Opportunities (or Public/Posted Opening & Award Results) page at The City of Winnipeg, Corporate Finance, Materials Management Division website at <a href="http://www.winnipeg.ca/matmgt/">http://www.winnipeg.ca/matmgt/</a>
- B11.3 After award of Contract, the name(s) of the successful Bidder(s) and the Contract amount(s) will be available on the Closed Bid Opportunities (or Public/Posted Opening & Award Results) page at The City of Winnipeg, Corporate Finance, Materials Management Division website at <a href="http://www.winnipeg.ca/matmgt/">http://www.winnipeg.ca/matmgt/</a>
- B11.4 The Bidder is advised that any information contained in any Bid may be released if required by City policy or procedures, by The Freedom of Information and Protection of Privacy Act (Manitoba), by other authorities having jurisdiction, or by law.

#### **B12.** IRREVOCABLE BID

- B12.1 The Bid(s) submitted by the Bidder shall be irrevocable for the time period specified in Paragraph 11 of Form A: Bid.
- B12.2 The acceptance by the City of any Bid shall not release the Bids of the next two lowest evaluated responsive Bidders and these Bidders shall be bound by their Bids on such Work until a Contract for the Work has been duly executed and the performance security furnished as herein provided, but any Bid shall be deemed to have lapsed unless accepted within the time period specified in Paragraph 11 of Form A: Bid.

## **B13. WITHDRAWAL OF BIDS**

- B13.1 A Bidder may withdraw his/her Bid without penalty by giving written notice to the Manager of Materials at any time prior to the Submission Deadline.
- B13.1.1 Notwithstanding C23.3, the time and date of receipt of any notice withdrawing a Bid shall be the time and date of receipt as determined by the Manager of Materials.
- B13.1.2 The City will assume that any one of the contact persons named in Paragraph 3 of Form A: Bid or the Bidder's authorized representatives named in Paragraph 12 of Form A: Bid, and only such person, has authority to give notice of withdrawal.
- B13.1.3 If a Bidder gives notice of withdrawal prior to the Submission Deadline, the Manager of Materials will:
  - (a) retain the Bid until after the Submission Deadline has elapsed;
  - (b) open the Bid to identify the contact person named in Paragraph 3 of Form A: Bid and the Bidder's authorized representatives named in Paragraph 12 of Form A: Bid; and
  - (c) if the notice has been given by any one of the persons specified in B13.1.3(b), declare the Bid withdrawn.
- B13.2 A Bidder who withdraws his/her Bid after the Submission Deadline but before his/her Bid has been released or has lapsed as provided for in B12.2 shall be liable for such damages as are imposed upon the Bidder by law and subject to such sanctions as the Chief Administrative Officer considers appropriate in the circumstances. The City, in such event, shall be entitled to all rights and remedies available to it at law, including the right to retain the Bidder's bid security.

## **B14. EVALUATION OF BIDS**

- B14.1 Award of the Contract shall be based on the following bid evaluation criteria:
  - (a) compliance by the Bidder with the requirements of the Bid Opportunity, or acceptable deviation therefrom (pass/fail);
  - (b) qualifications of the Bidder and the Subcontractors, if any, pursuant to B9 (pass/fail);
  - (c) Total Bid Price;
  - (d) economic analysis of any approved alternative pursuant to B5.
- B14.2 Further to B14.1(b), the Award Authority shall reject any Bid submitted by a Bidder who does not demonstrate, in his/her Bid or in other information required to be submitted, that he/she is responsible and qualified.
- B14.3 Further to B14.1(c), the Total Bid Price shall be the sum of the quantities multiplied by the unit prices for each item shown on Form B: Prices.
- B14.3.1 If there is any discrepancy between the Total Bid Price written in figures, the Total Bid Price written in words and the sum of the quantities multiplied by the unit prices for each item, the sum of the quantities multiplied by the unit prices for each item shall take precedence.
- B14.3.2 Further to B14.1(a), in the event that a unit price is not provided on Form B: Prices, the City will determine the unit price by dividing the Amount (extended price) by the approximate quantity, for the purposes of evaluation and payment.
- B14.3.3 The electronic Form B: Prices and the formulas imbedded in that spreadsheet are only provided for the convenience of Bidders. The City makes no representations or warranties as to the correctness of the imbedded formulas. It is the Bidder's responsibility to ensure the extensions of the unit prices and the sum of Total Bid Price performed as a function of the formulas within the electronic Form B: Prices are correct.

## **B15.** AWARD OF CONTRACT

- B15.1 The City will give notice of the award of the Contract or will give notice that no award will be made.
- B15.2 The City will have no obligation to award a Contract to a Bidder, even though one or all of the Bidders are determined to be responsible and qualified, and the Bids are determined to be responsive.
- B15.2.1 Without limiting the generality of B15.2, the City will have no obligation to award a Contract where:
  - (a) the prices exceed the available City funds for the Work;
  - (b) the prices are materially in excess of the prices received for similar work in the past;
  - (c) the prices are materially in excess of the City's cost to perform the Work, or a significant portion thereof, with its own forces;
  - (d) only one Bid is received; or
  - (e) in the judgment of the Award Authority, the interests of the City would best be served by not awarding a Contract.
- B15.3 Where an award of Contract is made by the City, the award shall be made to the responsible and qualified Bidder submitting the lowest evaluated responsive Bid, in accordance with B14.
- B15.3.1 Following the award of contract, a Bidder will be provided with information related to the evaluation of his/her Bid upon written request to the Contract Administrator.

## **PART C - GENERAL CONDITIONS**

## CO. GENERAL CONDITIONS

- C0.1 The *General Conditions for Construction* (Revision 2006 12 15) are applicable to the Work of the Contract.
- C0.1.1 The General Conditions for Construction are available on the Information Connection page at The City of Winnipeg, Corporate Finance, Materials Management Division website at <a href="http://www.winnipeg.ca/matmgt/gen">http://www.winnipeg.ca/matmgt/gen</a> cond.stm
- C0.2 A reference in the Bid Opportunity to a section, clause or subclause with the prefix "C" designates a section, clause or subclause in the *General Conditions for Construction*.

## **PART D - SUPPLEMENTAL CONDITIONS**

#### **GENERAL**

## D1. GENERAL CONDITIONS

D1.1 In addition to the General Conditions for Construction, these Supplemental Conditions are applicable to the Work of the Contract.

## D2. SCOPE OF WORK

- D2.1 The Work to be done under the Contract shall consist of:
  - (a) Asphalt Mill and Fill (Average Thickness 55mm)
    - (i) St. Anne's Road N/B Fernwood Avenue and Fermor Avenue
      - (ii) Lagimodiere Boulevard S/B Reenders Drive to Concordia Avenue Bridge
    - (iii) McPhillips Street S/B Notre Dame Avenue to Logan Avenue
    - (iv) St. Mary's Road Eugenie Street to Tache Street
    - (v) Left turn lane McPhillips Street S/B at Pacific Avenue
- D2.2 The major components of the Work are as follows
  - (a) Asphalt Mill and Fill and Related Works
    - (i) Planing Existing Asphalt (40-60mm)
    - (ii) Concrete repairs of existing slabs, joints, sidewalks and curbs
    - (iii) Curb and sidewalk renewal
    - (iv) Construction of 200mm reinforced concrete pavement
    - (v) Removal and replacement of catchbasin(s)
    - (vi) Adjustments of drainage inlets, water valves, manholes, and catchbasins
    - (vii) Placement of asphalt overlay
    - (viii) Joint Sealing
    - (ix) Boulevard Restoration

#### D3. CONTRACT ADMINISTRATOR

D3.1 The Contract Administrator is MMM Group Limited, represented by:

Wally Jackson, P.Eng., CIM Suite 111 – 93 Lombard Avenue Winnipeg MB R3B 3B1

Telephone No. 204 272-2004 Facsimile No. 204 943-4948

- D3.2 At the pre-construction meeting, Wally Jackson, P.Eng., CIM will identify additional personnel representing the Contract Administrator and their respective roles and responsibilities for the Work.
- D3.3 Bids Submissions must be submitted to the address in B6.8

## D4. CONTRACTOR'S SUPERVISOR

- D4.1 At the pre-construction meeting, the Contractor shall identify his/her designated supervisor and any additional personnel representing the Contractor and their respective roles and responsibilities for the Work.
- D4.2 At least two (2) business days prior to the commencement of any Work on the site, the Contractor shall provide the Contract Administrator with a phone number where the supervisor identified in D4.1 or an alternate can be contacted twenty-four (24) hours a day to respond to an emergency.

## D5. OWNERSHIP OF INFORMATION. CONFIDENTIALITY AND NON DISCLOSURE

- D5.1 The Contract, all deliverables produced or developed, and information provided to or acquired by the Contractor are the property of the City and shall not be appropriated for the Contractors own use, or for the use of any third party.
- D5.2 The Contractor shall not make any public announcements or press releases regarding the Contract, without the prior written authorization of the Contract Administrator.
- D5.3 The following shall be confidential and shall not be disclosed by the Contractor to the media or any member of the public without the prior written authorization of the Contract Administrator;
  - (a) information provided to the Contractor by the City or acquired by the Contractor during the course of the Work;
  - (b) the Contract, all deliverables produced or developed; and
  - (c) any statement of fact or opinion regarding any aspect of the Contract.
- D5.4 A Contractor who violates any provision of D5 may be determined to be in breach of Contract.

## D6. NOTICES

- D6.1 Except as provided for in C23.2.2, all notices, requests, nominations, proposals, consents, approvals, statements, authorizations, documents or other communications to the Contractor shall be sent to the address or facsimile number identified by the Contractor in Paragraph 2 of Form A: Bid.
- D6.2 All notices, requests, nominations, proposals, consents, approvals, statements, authorizations, documents or other communications to the City, except as expressly otherwise required in D6.3 or elsewhere in the Contract, shall be sent to the attention of the Contract Administrator at the facsimile number identified in D3.1.
- D6.3 All notices, requests, nominations, proposals, consents, approvals, statements, authorizations, documents or other communications required to be submitted or returned to the City Solicitor shall be sent to the following facsimile number:

The City of Winnipeg Legal Services Department Attn: Director of Legal Services Facsimile No.: 204-947-9155

#### D7. FURNISHING OF DOCUMENTS

D7.1 Upon award of the Contract, the Contractor will be provided with five (5) complete sets of the Bid Opportunity. If the Contractor requires additional sets of the Bid Opportunity, they will be supplied to him/her at cost.

#### **SUBMISSIONS**

## D8. AUTHORITY TO CARRY ON BUSINESS

D8.1 The Contractor shall be in good standing under The Corporations Act (Manitoba), or properly registered under The Business Names Registration Act (Manitoba), or otherwise properly registered, licensed or permitted by law to carry on business in Manitoba, or if the Contractor does not carry on business in Manitoba, in the jurisdiction where the Contractor does carry on business, throughout the term of the Contract, and shall provide the Contract Administrator with evidence thereof upon request.

## D9. SAFE WORK PLAN

- D9.1 The Contractor shall provide the Contract Administrator with a Safe Work Plan at least five (5) Business Days prior to the commencement of any Work on the Site but in no event later than the date specified in C4.1 for the return of the executed Contract.
- D9.2 The Safe Work Plan shall be prepared and submitted in the format shown in the City's template which is available on the Information Connection page at The City of Winnipeg, Corporate Finance, Materials Management Division website at <a href="http://www.winnipeg.ca/matmgt/safety/default.stm">http://www.winnipeg.ca/matmgt/safety/default.stm</a>

## D10. INSURANCE

- D10.1 The Contractor shall provide and maintain the following insurance coverage:
  - (a) commercial general liability insurance, in the amount of at least two million dollars (\$2,000,000.00) inclusive, with The City of Winnipeg added as an additional insured, with a cross-liability clause, such liability policy to also contain contractual liability, unlicensed motor vehicle liability, non-owned automobile liability, broad form property damage cover and products and completed operations, to remain in place at all times during the performance of the Work and throughout the warranty period;
  - (b) if applicable, Automobile Liability Insurance covering all motor vehicles, owned and operated and used or to be used by the Contractor directly or indirectly in the performance of the Work. The Limit of Liability shall not be less than \$2,000,000 inclusive for loss or damage including personal injuries and death resulting from any one accident or occurrence;
  - (c) an all risks Installation Floater carrying adequate limits to cover all machinery, equipment, supplies and/or materials intended to enter into and form part of any installation.
- D10.2 Deductibles shall be borne by the Contractor.
- D10.3 The Contractor shall provide the City Solicitor with a certificate(s) of insurance, in a form satisfactory to the City Solicitor, at least two (2) Business Days prior to the commencement of any Work but in no event later than the date specified in the C4.1 for the return of the executed Contract.
- D10.4 The Contractor shall not cancel, materially alter, or cause each policy to lapse without providing at least thirty (30) Calendar Days prior written notice to the Contract Administrator.

#### D11. PERFORMANCE SECURITY

- D11.1 The Contractor shall provide and maintain performance security until the expiration of the warranty period in the form of:
  - (a) a performance bond of a company registered to conduct the business of a surety in Manitoba, in the form attached to these Supplemental Conditions (Form H1: Performance Bond), in the amount of fifty percent (50%) of the Contract Price; or

- (b) an irrevocable standby letter of credit issued by a bank or other financial institution registered to conduct business in Manitoba and drawn on a branch located in Winnipeg, in the form attached to these Supplemental Conditions (Form H2: Irrevocable Standby Letter of Credit), in the amount of fifty percent (50%) of the Contract Price; or
- (c) a certified cheque or draft payable to "The City of Winnipeg", drawn on a bank or other financial institution registered to conduct business in Manitoba, in the amount of fifty percent (50%) of the Contract Price.
- D11.1.1 Where the performance security is in the form of a certified cheque or draft, it will be deposited by the City. The City will not pay any interest on certified cheques or drafts furnished as performance security.
- D11.2 If the bid security provided in his/her Bid was not a certified cheque or draft pursuant to B10.1(c), the Contractor shall provide the City Solicitor with the required performance security within seven (7) Calendar Days of notification of the award of the Contract by way of letter of intent and prior to the commencement of any Work on the Site and in no event later than the date specified in the C4.1 for the return of the executed Contract.

## D12. SUBCONTRACTOR LIST

D12.1 The Contractor shall provide the Contract Administrator with a complete list of the Subcontractors whom the Contractor proposes to engage (Form J: Subcontractor List) at or prior to a pre-construction meeting, or at least two (2) Business Days prior to the commencement of any Work on the Site but in no event later than the date specified in the C4.1 for the return of the executed Contract.

## D13. DETAILED WORK SCHEDULE

- D13.1 The Contractor shall provide the Contract Administrator with a detailed work schedule (Form L: Detailed Work Schedule) at least two (2) Business Days prior to the commencement of any Work on the Site but in no event later than the date specified in the General Conditions for the return of the executed Contract.
- D13.2 The detailed work schedule shall consist of the follow:
  - (a) a Gantt chart for the Work acceptable to the Contract Administrator.
- D13.3 Further to D13.2(a), the Gantt chart shall show the time on a weekly basis, required to carry out the Work of each trade, or specification division. The time shall be on the horizontal axis, and the type of trade shall be on the vertical axis.

#### SCHEDULE OF WORK

#### D14. COMMENCEMENT

- D14.1 The Contractor shall not commence any Work until he/she is in receipt of a letter of intent from the Award Authority authorizing the commencement of the Work.
- D14.2 The Contractor shall not commence any Work on the Site until:
  - (a) the Contract Administrator has confirmed receipt and approval of:
    - (i) evidence of authority to carry on business specified in D8;
    - (ii) evidence of the workers compensation coverage specified in C6.15:
    - (iii) the twenty-four (24) hour emergency response phone number specified in D4.2.
    - (iv) the Safe Work Plan specified in D9;
    - (v) evidence of the insurance specified in D10;
    - (vi) the performance security specified in D11;
    - (vii) the subcontractor list specified in D12; and

- (viii) the detailed work schedule specified in D13.
- (b) the Contractor has attended a pre-construction meeting with the Contract Administrator, or the Contract Administrator has waived the requirement for a pre-construction meeting.
- D14.3 The Contractor shall commence the Work on Site no later than May 22, 2012, or earlier as directed by the Contract Administrator and weather permitting.
- D14.4 The City intends to award this Contract by April 25, 2012.
- D14.4.1 If the actual date of award is later than the intended date, the dates specified for Critical Stages, Substantial Performance, and Total Performance will be adjusted by the difference between the aforementioned intended and actual dates.

### D15. WORKING DAYS

- D15.1 Further to C1.1(gg);
- D15.1.1 The Contract Administrator will determine daily if a Working Day has elapsed and will record his/her assessment. On a weekly basis the Contract Administrator will provide the Contractor with a record of the Working Days assessed for the preceding week. The Contractor shall sign each report signifying that he/she agrees with the Contract Administrator's determination of the Working Days assessed for the report period.
- D15.1.2 Work done to restore the Site to a condition suitable for Work, shall not be considered "work" as defined in the definition of a Working Day.
- D15.1.3 When the Work includes two or more major types of Work that can be performed under different atmospheric conditions, the Contract Administrator shall consider all major types of Work in determining whether the Contractor was able to work in assessing Working Days.

## D16. RESTRICTED WORK HOURS

- D16.1 Further to clause 3.10 of CW 1130, the Contractor shall require written permission forty-eight (48) hours in advance from the Contract Administrator for any work to be performed between 2000 hours and 0700 hours, or on Saturdays, Sundays, Statutory Holidays and or Civic Holidays.
- D16.2 The following work hour restrictions shall also apply:
  - (a) In accordance with the Manual of Temporary Traffic Control, Sections 2.03, 2.04, 2.05 and 2.06, should the Traffic Management Branch of the Public Works Department require that work on regional and residential streets be carried out at night or on Sundays or on public holidays, where permitted by the City of Winnipeg Police Department, or that work be restricted or suspended during peak traffic hours, no additional compensation will be considered to meet these requirements.

## D17. WORK BY OTHERS

- D17.1 Work by others on or near the Site will include but not necessarily be limited to:
  - (a) City of Winnipeg, Traffic Signals Branch Existing underground traffic loops to be reviewed after milling and replacements coordinated with Traffic Signals; existing signal pole at McPhillips and Pacific Avenue to be relocated to accommodate construction of left turn lane;
  - (b) Various works on survey monuments by Geomatics Services Branch of the Planning Property and Development Department at various locations throughout the sites;

- (c) Manitoba Hydro Adjusting manholes frames at various locations throughout the sites;
- (d) MTS Adjusting manhole frames at various locations throughout the sites;
- (e) Water and Waste Water main renewal on St. Annes Road at Fermor Avenue.

#### D18. SEQUENCE OF WORK

- D18.1 Further to C6.1, the sequence of work shall be as follows:
- D18.1.1 Construction activity is to be limited to one lane at a time on each street. No construction shall commence on an adjacent lane until the asphalt works are complete on the first lane. This excludes short term, short length closures such as when material is being delivered or asphalt trucks are entering/exiting the traffic lane.
- D18.1.2 Construction on Lagimodiere Boulevard is to be undertaken upon commencement of the project followed by St. Mary's Road, McPhillips Street and finally St. Anne's Road. No construction shall commence on St. Mary's Road until the final lift of asphalt has been completed on Lagimodiere Boulevard, and the same procedure will apply for McPhillips Street and St. Anne's Road.
- D18.1.3 The general sequence of work in each lane is as follows:
  - (a) Mill existing mainline asphalt to various depths.
  - (b) Mill immediate adjacent side streets, overlay lanes, or median tie-ins, as directed by the Contract Administrator.
  - (c) Complete full depth repairs to slabs and joints with Early Opening Concrete.
  - (d) Adjustment of drainage inlets, water valves and manholes.
  - (e) Replacement of drainage inlets with catch pits.
  - (f) Renewal of curbs at locations designated by the Contract Administrator.
  - (g) Asphalt patching over full depth joint repairs and major cracks.
  - (h) Placement of manhole lifter rings and water valve inserts.
  - (i) Placement of mainline asphalt overlay, including adjacent median or auxiliary lanes.
- D18.1.4 Placing the topsoil and finished grading of all boulevard and median areas shall be completed prior to commencing construction of asphaltic concrete overlays, including scratch courses.

## D19. SUBSTANTIAL PERFORMANCE

- D19.1 The Contractor shall achieve Substantial Performance within fifty-five (55) consecutive Working Days of the commencement of the Work as specified in D14.
- D19.2 When the Contractor considers the Work to be substantially performed, the Contractor shall arrange, attend and assist in the inspection of the Work with the Contract Administrator for purposes of verifying Substantial Performance. Any defects or deficiencies in the Work noted during that inspection shall be remedied by the Contractor at the earliest possible instance and the Contract Administrator notified so that the Work can be re-inspected.
- D19.3 The date on which the Work has been certified by the Contract Administrator as being substantially performed to the requirements of the Contract through the issue of a certificate of Substantial Performance is the date on which Substantial Performance has been achieved.

#### D20. TOTAL PERFORMANCE

D20.1 The Contractor shall achieve Total Performance within sixty (60) consecutive Working Days of the commencement of the Work as specified in D14.

- D20.2 When the Contractor or the Contract Administrator considers the Work to be totally performed, the Contractor shall arrange, attend and assist in the inspection of the Work with the Contract Administrator for purposes of verifying Total Performance. Any defects or deficiencies in the Work noted during that inspection shall be remedied by the Contractor at the earliest possible instance and the Contract Administrator notified so that the Work can be re-inspected.
- D20.3 The date on which the Work has been certified by the Contract Administrator as being totally performed to the requirements of the Contract through the issue of a certificate of Total Performance is the date on which Total Performance has been achieved.

#### D21. LIQUIDATED DAMAGES

- D21.1 If the Contractor fails to achieve Substantial Performance in accordance with the Contract by the day fixed herein for Substantial Performance, the Contractor shall pay the City two thousand dollars (\$2000) per Working Day for each and every Working Day following the day fixed herein for Substantial Performance during which such failure continues.
- D21.2 The amount specified for liquidated damages in D21.1 is based on a genuine pre-estimate of the City's damages in the event that the Contractor does not achieve Substantial Performance by the day fixed herein for same.
- D21.3 The City may reduce any payment to the Contractor by the amount of any liquidated damages assessed.

#### D22. SCHEDULED MAINTENANCE

- D22.1 The Contractor shall perform the following scheduled maintenance in the manner and within the time periods required by the Specifications:
  - (a) Reflective Crack Sealing as specified in CW 3250-R7. The Reflective Crack Sealing shall be performed once in the fall of 2012 and once in the summer of 2013, during one year warranty period.
  - (b) Sodding and seeding during the warranty period as specified in CW 3510/CW 3520.
- D22.2 Determination of Substantial Performance and Total Performance shall be exclusive of scheduled maintenance identified herein. All scheduled maintenance shall be completed prior to the expiration of the warranty period. Where the scheduled maintenance cannot be completed during the warranty period, the warranty period shall be extended for such period of time as it takes the Contractor to complete the scheduled maintenance.

## **CONTROL OF WORK**

#### D23. JOB MEETINGS

- D23.1 Regular weekly job meetings will be held at the site. These meetings shall be attended by a minimum of one representative of the Contract Administrator, one representative of the City and one representative of the Contractor. Each representative shall be a responsible person capable of expressing the position of the Contract Administrator, the City and the Contractor respectively on any matter discussed at the meeting including the Work schedule and the need to make any revisions to the Work schedule. The progress of the Work will be reviewed at each of these meetings.
- D23.2 The Contract Administrator reserves the right to cancel any job meeting or call additional job meetings whenever he/she deems it necessary.

## D24. PRIME CONTRACTOR – THE WORKPLACE SAFETY AND HEALTH ACT (MANITOBA)

D24.1 Further to C6.24, the Contractor shall be the Prime Contractor and shall serve as, and have the duties of the Prime Contractor in accordance with The Workplace Safety and Health Act (Manitoba).

## **MEASUREMENT AND PAYMENT**

## D25. PAYMENT

D25.1 Further to C12, the City may at its option pay the Contractor by direct deposit to the Contractor's banking institution.

#### WARRANTY

#### D26. WARRANTY

- D26.1 Notwithstanding C13.2, the warranty period shall begin on the date of Total Performance and shall expire one (1) year thereafter, except where longer warranty periods are specified in the respective Specification sections, unless extended pursuant to C13.2.1 or C13.2.2, in which case it shall expire when provided for thereunder.
- D26.1.1 For the purpose of Performance Security, the warranty period shall be one (1) year.
- D26.2 Notwithstanding C13.2, the Contract Administrator may permit the warranty period for a portion or portions of the Work to begin prior to the date of Total Performance if a portion of the Work cannot be completed because of unseasonable weather or other conditions reasonably beyond the control of the Contractor but that portion does not prevent the balance of the Work from being put to its intended use.
- D26.2.1 In such case, the date specified by the Contract Administrator for the warranty period to begin shall be substituted for the date specified in C13.2 for the warranty period to begin.

# FORM H1: PERFORMANCE BOND (See D11)

KNOW ALL MEN BY THESE PRESENTS THAT
(hereinafter called the "Principal"), and
(hereinafter called the "Surety"), are held and firmly bound unto <b>THE CITY OF WINNIPEG</b> (hereinaft called the "Obligee"), in the sum of
dollars (\$
of lawful money of Canada to be paid to the Obligee, or its successors or assigns, for the payment of which sum the Principal and the Surety bind themselves, their heirs, executors, administrators, successors are assigns, jointly and severally, firmly by these presents.
WHEREAS the Principal has entered into a written contract with the Obligee for
BID OPPORTUNITY NO. 180-2012
2012 REGIONAL STREETS MILL AND FILL PROGRAM – ST. ANNE'S ROAD N/B, LAGIMODIERE BOULEVARD S/B, MCPHILLIPS STREET S/B, ST. MARY'S ROAD which is by reference made part hereof and is hereinafter referred to as the "Contract".
NOW THEREFORE the condition of the above obligation is such that if the Principal shall:
<ul> <li>(a) carry out and perform the Contract and every part thereof in the manner and within the times s forth in the Contract and in accordance with the terms and conditions specified in the Contract;</li> <li>(b) perform the Work in a good, proper, workmanlike manner;</li> <li>(c) make all the payments whether to the Obligee or to others as therein provided;</li> <li>(d) in every other respect comply with the conditions and perform the covenants contained in the Contract; and</li> <li>(e) indemnify and save harmless the Obligee against and from all loss, costs, damages, claims, are demands of every description as set forth in the Contract, and from all penalties, assessment claims, actions for loss, damages or compensation whether arising under "The Worke Compensation Act", or any other Act or otherwise arising out of or in any way connected with the performance or non-performance of the Contract or any part thereof during the term of the Contract and the warranty period provided for therein;</li> </ul>
THEN THIS OBLIGATION SHALL BE VOID, but otherwise shall remain in full force and effect. The Sure shall not, however, be liable for a greater sum than the sum specified above.
AND IT IS HEREBY DECLARED AND AGREED that the Surety shall be liable as Principal, and the nothing of any kind or matter whatsoever that will not discharge the Principal shall operate as a discharge or release of liability of the Surety, any law or usage relating to the liability of Sureties to the contraint notwithstanding.
IN WITNESS WHEREOF the Principal and Surety have signed and sealed this bond the
day of , 20

The City of Winnipeg Bid Opportunity No. 180-2012 Supplemental Conditions Page 10 of 13

Template Version: C420120228 - RW

SIGNED AND SEALED in the presence of:	(Name of Principal)	
	Per:	(Seal)
(Witness as to Principal if no seal)	Per:	
	(Name of Surety)  By: (Attorney-in-Fact)	(Seal)

# FORM H2: IRREVOCABLE STANDBY LETTER OF CREDIT (PERFORMANCE SECURITY) (See D11)

(Date)
The City of Winnipeg Legal Services Department 185 King Street, 3rd Floor Winnipeg MB R3B 1J1
RE: PERFORMANCE SECURITY – BID OPPORTUNITY NO. 180-2012
2012 REGIONAL STREETS MILL AND FILL PROGRAM – ST. ANNE'S ROAD N/B, LAGIMODIERE BOULEVARD S/B, MCPHILLIPS STREET S/B, ST. MARY'S ROAD
Pursuant to the request of and for the account of our customer,
(Name of Contractor)
WE HEREBY ESTABLISH in your favour our irrevocable Standby Letter of Credit for a sum not exceed in the aggregate
Canadian dollar
This Standby Letter of Credit may be drawn on by you at any time and from time to time upon writt demand for payment made upon us by you. It is understood that we are obligated under this Stand Letter of Credit for the payment of monies only and we hereby agree that we shall honour your demand payment without inquiring whether you have a right as between yourself and our customer to make sudemand and without recognizing any claim of our customer or objection by the customer to payment by understanding the customer of payment by the customer to payment by the customer of payment by the customer to payment by
The amount of this Standby Letter of Credit may be reduced from time to time only by amounts drawn up it by you or by formal notice in writing given to us by you if you desire such reduction or are willing that it made.
Partial drawings are permitted.
We engage with you that all demands for payment made within the terms and currency of this Stand Letter of Credit will be duly honoured if presented to us at:
(Address)
and we confirm and hereby undertake to ensure that all demands for payment will be duly honoured by u

ΑII	demands for	payment shall	specifically	y state that they	v are drawn	under this	Standby	Letter of	Credit.
/ \	acilialias ioi	paymont snan	3pccincan	y state that the	y aic diawii	under tins	Otariaby	LCIICI OI	Or Curt.

Subject to the condition hereinafter set forth, this Standby Letter of Credit will expire on

(Date)			

It is a condition of this Standby Letter of Credit that it shall be deemed to be automatically extended from year to year without amendment from the present or any future expiry date, unless at least 30 days prior to the present or any future expiry date, we notify you in writing that we elect not to consider this Standby Letter of Credit to be renewable for any additional period.

This Standby Letter of Credit may not be revoked or amended without your prior written approval.

This credit is subject to the Uniform Customs and Practice for Documentary Credit (1993 Revision), International Chamber of Commerce Publication Number 500.

(Name	of bank or financial institution)
Per:	
	(Authorized Signing Officer)
Per:	
	(Authorized Signing Officer)

## FORM J: SUBCONTRACTOR LIST

(See D12)

2012 REGIONAL STREETS MILL AND FILL PROGRAM – ST. ANNE'S ROAD N/B, LAGIMODIERE BOULEVARD S/B, MCPHILLIPS STREET S/B, ST. MARY'S ROAD

Portion of the Work	<u>Name</u>	<u>Address</u>	
Milling			
Concrete Works			
Asphaltic Concrete Pavement			
Drainage Inlet			
Associated Work			

## **PART E - SPECIFICATIONS**

#### **GENERAL**

## E1. APPLICABLE SPECIFICATIONS AND DRAWINGS

- E1.1 These Specifications shall apply to the Work.
- E1.2 The City of Winnipeg Standard Construction Specifications in its entirety, whether or not specifically listed on Form B: Prices, shall apply to the Work.
- E1.2.1 The City of Winnipeg Standard Construction Specifications is available on the Information Connection page at The City of Winnipeg, Corporate Finance, Materials Management Division website at http://www.winnipeg.ca/matmqt/Spec/Default.stm
- E1.2.2 The version in effect three (3) Business Days before the Submission Deadline shall apply.
- E1.2.3 Further to C2.4(d), Specifications included in the Bid Opportunity shall govern over *The City of Winnipeg Standard Construction Specifications*.
- E1.3 The following are applicable to the Work:

Drawing No.	Drawing Name/Title	<u>Drawing</u> (Original) Sheet
5512002-SK001	St. Anne's Road N/B – Fernwood Avenue and Fermor Avenue	<u>Size</u> 11"x17"
5512002-SK002	Lagimodiere Boulevard S/B – Reenders Drive to Concordia Avenue Bridge	11"X17"
5512002-SK003	McPhillips Street S/B – Notre Dame Avenue to Logan Avenue	11"X17"
5512002-SK004	St. Mary's Road – Eugenie Street to Tache Street	11"X17"
5512002-C-001	McPhillips Street Southbound Turning Lane	24"X36"

## **E2.** OFFICE FACILITIES

E2.1 Office facilities will not be required on this project.

## E3. PROTECTION OF EXISTING TREES

- E3.1 The Contractor shall take the following precautionary steps to prevent damage from construction activities to existing boulevard trees within the limits of the construction area:
  - (a) The Contractor shall not stockpile materials and soil or park vehicles and equipment on boulevards within 2 metres of trees.
  - (b) Trees identified to be at risk by the Contract Administrator are to be strapped with 25 x 100 x 2400mm wood planks, or suitably protected as approved by the Contract Administrator.
  - (c) Excavation shall be performed in a manner that minimizes damage to the existing root systems. Where possible, excavation shall be carried out such that the edge of the excavation shall be a minimum of 1.5 times the diameter (measured in inches), with the outcome read in feet, from the closest edge of the trunk. Where roots must be cut to facilitate excavation, they shall be pruned neatly at the face of excavation.

- (d) Operation of equipment within the dripline of the trees shall be kept to the minimum required to perform the work required. Equipment shall not be parked, repaired, refuelled; construction materials shall not be stored, and earth materials shall not be stockpiled within the driplines of trees. The dripline of a tree shall be considered to be the ground surface directly beneath the tips of its outermost branches. The Contractor shall ensure that the operations do not cause flooding or sediment deposition on areas where trees are located.
- (e) Work on-site shall be carried out in such a manner so as to minimize damage to existing tree branches. Where damage to branches does occur, they shall be neatly pruned.
- E3.2 All damage to existing trees caused by the Contractor's activities shall be repaired to the requirements and satisfaction of the Contract Administrator and the City Forester or his/her designate.
- E3.3 No separate measurement or payment will be made for the protection of trees.
- E3.4 Except as required in clause E3.1(c) and E3.1(e), Elm trees shall not be pruned at any time between April 1 and July 31.

#### E4. TRAFFIC CONTROL

- E4.1 Further to clauses 3.6 and 3.7 of CW 1130:
  - (a) Where directed, the Contractor shall construct and maintain temporary asphalt ramps to alleviate vertical pavement obstructions such as manholes and planning drop-offs to the satisfaction of the Contract Administrator. Payment shall be in accordance with CW3410.
  - (b) In accordance with the Manual of Temporary Traffic Control in Work Areas on City Streets, the Contractor ("Agency" in the manual) shall make arrangements with the Traffic Services Branch of the City of Winnipeg to place all temporary regulatory signs. The Contractor shall bear all costs associated with the placement of temporary traffic control devices by the Traffic Services Branch of the City of Winnipeg in connection with the works undertaken by the Contractor.

## E5. TRAFFIC MANAGEMENT

- E5.1 Further to clause 3.7 of CW 1130:
- E5.1.1 Maintain a minimum of one lane of traffic at all times in each direction on St. Mary's Road and one lane of traffic at all times on Lagimodiere Boulevard S/B, St. Anne's Road N/B and two lanes of traffic on McPhillips Street S/B during their respective construction times.
- E5.1.2 The Contractor will be required to manage his forces and work activities to ensure there is no disruption to adjacent open lanes of traffic while working in the closed lanes.
- E5.1.3 Where median openings exist with no dedicated left turn lane, the Contractor shall, to the best of their ability, provide room for vehicles to manoeuver around a left turn vehicle within the construction zone while working in the curb lane, or to allow storage within the construction zone while working in the median lane, in order to maintain traffic flow past the turning vehicle.
- E5.1.4 Median openings, intersections, and private approaches are to remain open to traffic unless joint/slab repairs or milling/paving operations require temporary closure. Temporary closures are to be staggered such that consecutive intersections are not closed at the same time.
- E5.1.5 Where left turn lanes exist, an additional lane to accommodate the left turn storage lane shall be maintained at all times.
- E5.1.6 Intersecting street and private approach access shall be maintained at all times.
- E5.1.7 Should the Contractor be unable to maintain pedestrian or vehicular access to a residence or business, he/she shall review the planned disruption with the business or residence and

the Contract Administrator, and take reasonable measures to minimize the impact. The Contractor shall provide a minimum of 24 hours notification to the affected residence or business and the Contract Administrator, prior to disruption of access.

E5.1.8 Pedestrian and ambulance/emergency vehicle access must be maintained at all times.

# E6. OPERATING CONSTRAINTS FOR WORK IN CLOSE PROXIMITY TO THE MCPHILLIPS STREET FEEDERMAIN

- E6.1 Description
- E6.1.1 This Section details operating constraints for all work to be carried out in close proximity to the McPhillips Street Feedermain. Close proximity shall be deemed to be any construction activity within a 5 m offset from the centreline of the feedermain.
- E6.2 General Considerations for Work in Close Proximity to the McPhillips Street Feedermain
- E6.2.1 The McPhillips Street Feedermain is a critical component of the City of Winnipeg Regional Water Supply System and work in close proximity to the pipeline shall be undertaken with an abundance of caution. The pipe cannot be taken out of service for extended periods to facilitate construction and inadvertent damage caused to the pipe would likely have catastrophic consequences.

Work around the Feedermain shall be planned and implemented to minimize the time period that work is carried out in close proximity to the pipe and to ensure that the pipeline is not subjected to excessive construction related loads, including excessive vibrations and/or concentrated or asymmetrical lateral loads during backfill placement.

The McPhillips Street Feedermain is constructed of Prestressed Concrete Cylinder Pipe

The pipe has limited ability to withstand increased earth and live loading. Therefore, every precaution must be undertaken to ensure that applied loading during all phases of construction is within accepted loading parameters.

- E6.3 Submittals
- Submit proposed construction equipment specifications to the Contract Administrator for review seven (7) days prior to construction. The submissions need to include sufficient data on operational weights, dimensions, and payloads to facilitate assessment that the proposed construction equipment is not in excess of the typical construction loading that this assessment was based on. Submittal shall include:
  - (a) Equipment operating weight and dimensions including wheel or track base, track length or axle spacing, track widths or wheel configurations
  - (b) Payload weights
  - (c) Load distributions in the intended operating configuration
- Submit a Construction Method Statement with proposed construction plan including haul routes, excavation equipment locations, loading positioning and base construction sequencing, to the Contract Administrator for review seven (7) days prior to construction. Do not commence construction until the Construction Method Statement has been reviewed and accepted by the Contract Administrator.
- E6.4 Protection of the McPhillips Street Feedermain During Construction
- E6.4.1 The section of the Feedermain affected by construction parallels the work area between Pacific Avenue and Alexander Avenue. The existing and proposed cover over the main is approximately 1.4 metres and cover after subgrade excavation will be as little as 0.6 metres.
- E6.4.2 Contractors carrying out repair work or working in close proximity to the Feedermain shall meet the following conditions and technical requirements:
  - (b) Pre-Work, Planning and General Execution

The City of Winnipeg Specifications
Bid Opportunity No. 180-2012 Page 4 of 21

Template Version: C420120228 - RW

- (i) No work shall commence at the site until the Equipment Specifications and Construction Method Statement have been submitted and accepted, and the Feedermain location has been clearly delineated in the field. Work over the feedermain shall only be carried out with equipment that has been reviewed and quantified in terms of its loading implications on the pipe. All proposed construction equipment must be submitted to Contract Administrator for review prior to construction. Work in areas in close proximity to the Feedermain shall only be carried out with equipment that has been reviewed and quantified in terms of its loading implications by the Contract Administrator.
- (ii) Contact the City of Winnipeg WWD Department, Construction Services Coordinator prior to construction.
- (iii) Notify WWD well in advance of construction to coordinate required service interuptions
- (iv) Where work is in close proximity to the Feedermain, utilize construction practices and procedures that do not impart excessive vibration loads on the feedermain or that would cause settlement of the subgrade below the feedermain.
- (v) Crossings of the Feedermain is prohibited in the time period from removal of existing pavement until the completion of granular base construction. At all times prior to completion of final paving; reduce equipment speeds to levels that minimize the effects of impact loading to the pipe
- (vi) For construction work activities either longitudinally or transverse to the alignment of the Feedermain, work only with equipment and in the manner stipulated in the accepted Construction Method Statement and the supplemental requirements noted herein.
- (vii) Where work is in proximity to the Feedermain, utilize construction practices and procedures that do not impart excessive vibration loads on the Feedermain or that would cause settlement of the subgrade below the Feedermain.
- (viii) The pipeline elevation datum relative to the proposed roadway shall be adequately verified. Deviations from the elevations noted herein shall be reported to Contract Administrator for review prior to construction of the subgrade.
- (ix) Construction operations should be staged in such a manner as to limit multiple construction loads at one time, (e.g. offset crossings sufficiently from each other, rollers should remain a sufficient distance behind spreaders to limit loads. A reasonable offset distance is 3m between loads).
- (x) The contractor and all site supervisory personnel and equipment operators have to be formally briefed to ensure that they are fully cognizant of the associated restrictions, constraints, and risks associated with working adjacent to and over this pipeline. New personnel introduced after commencement of the project need to be formally orientated as to the significance and constraints associated with working over the feedermain.

#### (c) Demolition and Excavation

- (i) Use of pneumatic concrete breakers within 3 metres of the Feedermain is prohibited. Pavement shall be full depth sawcut and carefully removed. Use of hand held jackhammers for pavement removal will be allowed.
- (ii) Where there is less than 1.6 metres of earth cover over the Feedermain and further excavation is required either adjacent to or over the feedermain, utilize only smooth edged excavation buckets, soft excavation or hand excavation techniques. Where there is less than 1 metre of cover over the Feedermain, carefully expose the Feedermain by hand excavation to delineate the location and depth of the main, and provide full time supervision of the excavation.
- (iii) Where there is less than 2.5 m of earth cover over the feedermains, offset backhoe or excavation equipment from Feedermain, a minimum of 3 m from Feedermain centerline, to carry out excavation.
- (iv) Equipment should not be allowed to operate while positioned directly over the Feedermain.

- (v) Upon completion of subgrade excavation, expose the top 1/3 of the Feedermain by hand excavation, for a minimum length of 1 metre, to allow City to inspect condition of the main. Notify City a minimum of 24 hours in advance of exposure, and allow a minimum of 2 hours for City to complete inspection works. Backfill test excavation with bedding sand upon completion.
- (vi) Upon completion of pipeline inspection, install rigid insulation over the pipeline.

## (d) Subgrade Construction

- (i) Subgrade compaction shall be prohibited within 2 metres of the feedermain. Subgrade compaction within 3 metres of the Feedermain shall be limited to non vibratory methods only.
- (ii) Subgrade, sub-base and base course construction shall be kept in a rut free condition at all times. Construction equipment is prohibited from crossing pipelines if the grade is insufficient to support the equipment without rutting.
- (iii) Subgrade conditions should be inspected by personnel with competent geotechnical experience (e.g. ability to adequately visually classify soils and competency of subgrade, subbase, and base course materials). In the event of encountering unsuitable subgrade materials above the feedermain, proposed design revisions shall be submitted to this office for review to obtain approval from the Water and Waste Department relative to any change in conditions.
- (iv) Construction operations shall be staged to minimize the time period between excavation to subgrade and placement of granular subbase materials. Should bare subgrade be left overnight, measures shall be implemented to protect the subgrade against inadvertent travel over it and to minimize the impact of wet weather.
- (e) Subbase and Base Course Construction
  - (i) Granular material, construction material, soil or other material shall not be stockpiled on the pipelines or within 5 metres of the pipe centerline.
  - (ii) Subbase or base course materials shall not be dumped directly on pipelines but shall be stockpiled outside limits noted in these recommendation and shall be carefully bladed in-place.
  - (iii) Subbase compaction within 3 metres of the centreline of the Feedermain shall be either carried out by static methods (without vibration) or with smaller approved equipment such as hand held plate packers or smaller roller equipment.

## E7. REFUSE AND RECYCLING COLLECTION

- E7.1 While access to refuse and/or recycling collection vehicles is restricted, on collection day(s) the Contractor shall move all of the affected property owners refuse and/or recycling materials to a nearby common area, prior to an established time, in accordance with E7.2 to permit the normal collection vehicles to collect the materials. Immediately following recycling collection the Contractor shall return recycling receptacles to the addresses marked on the receptacles.
- E7.2 Collection Schedule:

## Lagimodiere Blvd

Collection Day(s): Day 4

Collection Time: 7:00-18:00

Common Collection Area: N/A

The City of Winnipeg Specifications
Bid Opportunity No. 180-2012 Page 6 of 21

#### St. Mary's Rd.

Collection Day(s): Day 5

Collection Time: 7:00-18:00

Common Collection Area: Backlane

**McPhillips Street** 

Collection Day(s): Wednesdays

Collection Time: 7:00-18:00

Common Collection Area: Autobus

St. Anne's Road

Collection Day(s): Day 5

Collection Time: 7:00-18:00

Common Collection Area: Backlane

E7.3 No measurement or payment will be made for the work associated with this specification.

## E8. PEDESTRIAN SAFETY

E8.1 During the project, the Contractor shall ensure that proper signage is in place during sidewalk construction to direct any pedestrians within the construction zone either around the construction or to the sidewalk on the opposite side of the street. No measurement for payment shall be made for this work.

## E9. WATER OBTAINED FROM THE CITY

E9.1 Further to clause 3.7 of CW 1120, the Contractor shall pay for all costs, including sewer charges, associated with obtaining water from the City in accordance with the Waterworks and Sewer By-laws.

## E10. SURFACE RESTORATIONS

E10.1 Further to clause 3.3 of CW 1130, when Total Performance is not achieved in the year the Contract is commenced, the Contractor shall temporarily repair any Work commenced and not completed to the satisfaction of the Contract Administrator. The Contractor shall maintain the temporary repairs in a safe condition as determined by the Contract Administrator until permanent repairs are completed. The Contractor shall bear all costs associated with temporary repairs and their maintenance.

## E11. PARTIAL DEPTH PATCHING OF EXISTING JOINTS

DESCRIPTION

- E11.1 General
- E11.1.1 This specification covers the Partial Depth Patching of existing concrete pavement joints.
- E11.2 Referenced Standard Construction Specifications
  - (a) CW 3230 Full-Depth Patching of Existing Slabs and Joints
  - (b) CW 3410 Asphalt Concrete Pavement Works

The City of Winnipeg Specifications
Bid Opportunity No. 180-2012 Page 7 of 21

Template Version: C420120228 - RW

## **MATERIALS**

- E11.3 Asphalt Materials
- E11.3.1 Asphalt material will be Type 1A supplied in accordance with Sections 5 and 6 of CW 3410.
- E11.4 Tack Coat
- E11.4.1 Tack Coat will be undiluted SS-1 emulsified asphalt or approval equal.

#### **CONSTRUCTION METHODS**

- E11.5 Planing of Joints
- E11.5.1 Plane existing joints designated by the Contract Administrator to a minimum depth of 50 mm and a maximum of depth 90 mm to remove ravelled or deteriorated concrete. Width of joint to be planed will vary with depth.
- E11.5.2 Should the depth of joint deterioration exceed the maximum indicated, as determined by the Contract Administrator, the entire joint shall be renewed and paid for in accordance with CW 3230 as a full depth joint repair. Planing completed shall be paid for in accordance with Section 11.7 of this specification
- E11.5.3 Dispose of material in accordance with Section 3.4 of CW 1130.
- E11.6 Placement of Asphalt Material
- E11.6.1 Prior to placement of asphalt material, the planed joint shall be swept or blow clean of any loose material.
- E11.6.2 Apply Tack Coat uniformly on the entire surface of the planed joint. The application rate shall not exceed 0.23 litres per square metre. The planed joint shall be dry prior to applying the tack coat.
- E11.6.3 Place and compact asphalt material in accordance with Section 9.3 of CW 3410 to the satisfaction of the Contract Administrator. The finished elevation of the patch shall be flush with surrounding pavement surface.
- E11.6.4 Compact the asphalt material to an average 95% of the 75 blow Marshall Density of the paving mixture with no individual test being less than 90 %.
- Ensure that no traffic is allowed to travel over the patched area until the asphalt has cooled to atmospheric temperature.

#### MEASUREMENT AND PAYMENT

- E11.7 Partial Depth Planing of Existing Joints
- E11.7.1 Partial Depth Planing of Existing Joints will be measured on an area basis and paid for at the Contract Unit Price per square metre for "Partial Depth Planing of Existing Joints". The area to be paid for will be the total number of square metres of joints planed in accordance with this specification, accepted and measured by the Contract Administrator.
- E11.8 Asphalt Patching of Partial Depth Joints
- E11.9 Asphalt Patching of Partial Depth Joints will be measured on an area basis and paid for at the Contract Unit Price per square metre for "Asphalt Patching of Partial Depth Joints". The area to be paid for will be the total number of square metres of joints patched in accordance with this specification, accepted, and measured by the Contract Administrator.

## E12. SALT TOLERANT GRASS SEEDING

#### **DESCRIPTION**

E12.1 Further to CW 3520 and CW3540, this specification shall cover sub-grade preparation and the supply and placement of Salt Tolerant Grass Seed.

**MATERIALS** 

- E12.2 Salt Tolerant Grass Seed
- E12.2.1 Salt Tolerant Grass Seed for regional and collector boulevards, medians and interchange areas shall be a mixture composed of:
  - (a) Seventy percent (70%) Fults or Nuttals Alkaligrass (Puccinellia spp.), twenty percent (20%) Audubon or Aberdeen Creeping Red Fescue and ten percent (10%) Perennial Ryegrass.

#### **EQUIPMENT**

E12.3 Scarification equipment shall be suitable for the area being scarified, shall be capable of scarifying the sub-grade to the specified depth and shall be accepted by the Contract Administrator. For confined areas a toothed bucket may be acceptable. For larger areas tilling equipment may be required.

#### CONSTRUCTION METHODS

- E12.4 Preparation of Existing Grade
- E12.4.1 Prior to placing topsoil, in areas to be seeded greater in width than 600mm, prepare the existing sub-grade by scarifying to a minimum depth of 75mm and to a maximum depth of 100mm to the satisfaction of the Contract Administrator.
- E12.4.2 Scarification shall consist of breaking up and loosening the sub-grade. No scarification shall occur within the edge of a tree canopy (or drip line).
- E12.5 Salt Tolerant Grass Seeding
- E12.5.1 Salt Tolerant Grass Seed shall be sown at a rate of 2.2 kilograms per 100 square meters.

#### MEASUREMENT AND PAYMENT

- Supply, placement and maintenance of Salt Tolerant Grass Seed will be paid for at the Contract Unit Price per square metre for "Salt Tolerant Grass Seeding", measured as specified herein, which price shall be payment in full for supplying all materials and for completing all operations herein described and all other items incidental to the work included in this Specification. Payment for Salt Tolerant Grass Seeding shall be in accordance with the following:
  - (a) Sixty five (65%) percent of quantity following supply and placement.
  - (b) Remaining thirty five (35%) percent of quantity following termination of the Maintenance Period.

## E13. SUPPLY AND INSTALL DETECTABLE WARNING SURFACE TILES

## **DESCRIPTION**

E13.1 This specification covers the supply and installation of detectable warning surface tiles in sidewalk ramps and multi-use path ramps.

## SPECIFICATIONS AND DRAWINGS

- E13.2 Referenced Standard Construction Specifications and Standard Details
  - (a) CW 3235 Renewal of Existing Miscellaneous Concrete Slabs

- (b) CW 3240 Renewal of Existing Curbs
- (c) CW 3310 Portland Cement Concrete Pavement Works
- (d) CW 3325 Portland Cement Concrete Sidewalk
- (e) SD-229C Curb Ramp for Concrete Pavement
- (f) SD-229D Curb Ramp for Asphalt Overlay

## E13.3 SDE Drawings

- (a) SDE-229A Curb Ramp Layout for Intersections
- (b) SDE-229AA Detectable Warning Surface Tile in Curb Ramps for Intersections, Layout Option 1
- (c) SDE-229AC 300x300 Detectable Warning Surface Tile, Layout Option 3
- (d) SDE-229AD 300x300 Detectable Warning Surface Tile, Layout Option 3 DETAIL
- (e) SDE-229AE Curb Ramp for Pedestrian Corridor with a Traffic Control Device
- (f) SDE-229AF Detectable Warning Surface Tile Orientation for Offset Intersections
- (g) SDE-229BB Detectable Warning Surface Tile in Curb Ramps for Medians
- (h) SDE-229E Curb Ramp Depressed Curb

#### **MATERIALS**

- E13.4 Acceptable Detectable Warning Surface Tile product is:
  - (a) 610 x 1220mm (2'x 4') Cast in Place (Federal Yellow).
  - (b) 300 x 300mm (1'x1') Cast in Place (Federal Yellow).

Manufacturer - ADA Solutions Inc., Supplier -Brock White Canada 879 Keewatin Street Winnipeg, Manitoba

Attention: Bernie Giesbrecht

Ph: 204-694-3600

or

Manufacturer - Armor Tile Tactile Systems Supplier – Alsip's Building Products 1 Cole Avenue Winnipeg, Manitoba

Attention: Jason Alsip

Ph. 204-667-3330

- E13.4.1 Detectable warning surface tiles shall be Federal Yellow (USA); or Safety Yellow (Canada).
- E13.4.2 Detectable warning surface tiles shall be cast in place type with ribs. (Anchored type is not allowed)
- E13.4.3 Truncated domes on detectable warning surface tiles shall be in accordance with ADA Accessibility Guidelines (ADAAG).

The City of Winnipeg Specifications
Bid Opportunity No. 180-2012 Page 10 of 21

Template Version: C420120228 - RW

## **CONSTRUCTION METHODS**

E13.5	Selection	of Lav	yout Options

- E13.5.1 Select the appropriate design layout for detectable warning surface tiles according to the following prioritized order:
- E13.5.2 Layout Option One Install detectable warning surface tiles in accordance with SDE-229A and SDE-229AA.
- E13.5.3 If two 610mm x 1220mm tiles would physically overlap each other, or would be within 150mm of each other, or if one tile would lie within the circulation path towards the other tile, then install the detectable warning surface tiles according to the following order, Layout Option Two(2) or Three(3).
- E13.5.4 Layout Option Two Separate the tiles by moving either one or both tiles along the curb line in opposite directions, in accordance with this Specification, and keeping the ramp and pedestrian road crossing as perpendicular to the road as is possible, as directed by the Contact Administrator.
- E13.5.5 Layout Option Three Install detectable warning surface tiles in accordance with SDE-229AC and SDE-229AD.

#### E13.6 General

- E13.6.1 Construct curb ramps, sidewalk ramps and multi-use paths in accordance with the referenced Standard Construction Specifications, Standard Details, and SDE drawings.
- E13.6.2 Detectable warning surface tile shall not be placed at private approaches or alleys.
- E13.6.3 All curb ramps opposite each other shall have the same width.
- E13.6.4 Construct the lip of the depressed curb in accordance with SDE 229E.
- E13.6.5 Construct ramp slopes in accordance with SD-229C and SD-229D. Use a ramp slope with preference for a slope as close to 5% maximum as possible.
- E13.6.6 Construct flare and curb taper slopes according to the following:
  - a) If the curb taper is within a grassed area, construct the curb taper 900mm in length.
  - b) When the flare and curb taper are in a full width sidewalk and the sidewalk area at the top of the ramp is <1500mm in width, construct the flare and curb taper at 5% slope to allow safe passage for wheelchairs in this area.
  - c) When the flare and curb taper are in a full width sidewalk and the sidewalk area at the top of the ramp is ≥ 1500mm in width, construct the flare and curb taper at 10% slope.
- E13.6.7 Install the detectable warning surface tile in accordance with E13.10.
- E13.6.8 Trim the corner of the tile at curb radii in accordance with SDE-229AA and SDE-229AD.
- E13.6.9 Install the detectable warning surface tiles as shown on the referenced drawings or as directed by the Contract Administrator.
- E13.6.10 Orient the detectable warning surface tiles perpendicular to the crossing direction.
- E13.6.11 Locate gratings, access covers and other appurtenances outside of the sidewalk ramps, depressed curbs, rest areas, and gutters in front of the depressed curbs, as directed by the Contact Administrator.

## E13.7 Medians and Refuge Islands

- E13.7.1 Where the distance from back of curb to back of curb is 1.32m or greater, install one detectable warning surface tile 50mm from the back of each curb.
- E13.7.2 Where the distance from back of curb to back of curb is less than 1.32m, place the tiles 50mm from the back of curb and cut the tile(s) to fill the remaining area between the curbs.

The City of Winnipeg Specifications
Bid Opportunity No. 180-2012 Page 11 of 21

Template Version: C420120228 - RW

- E13.8 2.0m Wide Depressed Curb for Multi-use Paths
- E13.8.1 Construct a curb ramp with a 2.0m depressed curb at high volume collector and regional street intersections in accordance with SDE-229E, in accordance with Public Works Department guidelines and as directed by the Contract Administrator.
- E13.8.2 Construct the concrete ramp 2.0m wide and a minimum of 1.50m deep from back of curb.
- E13.8.3 Construct the curb ramp in accordance with SD-229C and SD229D.
- E13.8.4 Install one 610mm x 1220mm tile centered to the 2.0m wide depressed curb. The part of the tile nearest the curb must be 50mm form the back of curb similar to tile placement in SDE-229AA.
- E13.9 3.5m Wide Depressed Curb for Multi-use Paths
- E13.9.1 Construct a curb ramp with a 3.5m depressed curb at low volume collector and residential street intersections in accordance with SDE-229E, in accordance with Public Works Department guidelines and as directed by the Contact Administrator.
- E13.9.2 Construct the concrete ramp 3.5m wide and a minimum of 1.50m deep from back of curb.
- E13.9.3 Construct the curb ramp in accordance with SD-229C and SD229D.
- E13.9.4 Install two (2) tiles in each concrete ramp, one (1) on each side for each direction. Place the short edge of each tile 150mm from the edge of the concrete ramp, with both tiles in line with each other transversely across the concrete ramp. The tile(s) nearest the curb must be 50mm from back of curb similar to tile placement in SDE-229AA.
- E13.9.5 Saw cut the middle of the concrete slab, perpendicular to the curb and to a depth of D/4. Cut additional sawcuts as directed by the Contract Administrator.

## INSTALLATION INSTRUCTIONS

- E13.10 Installation Instructions for Cast In Place Inline Dome Detectable/Tactile Warning Surface Tile
  - (a) During Cast In Place Detectable/Tactile Warning Surface Tile installation procedures, ensure adequate safety guidelines are in place and that they are in accordance with the applicable industry and government standards.
  - (b) The specifications of the structural embedment flange system and related materials shall be in strict accordance with the contract documents and the guidelines set by their respective manufacturers. Do not set Cast In Place tiles in asphaltic concrete.
  - (c) The physical characteristics of the concrete shall be consistent with the contract specifications. An overly wet mix will cause the tile to float. Under these conditions, suitable weights such as 2 concrete blocks or sandbags (12 kg) shall be placed on each tile.
  - (d) Prior to placement of the Cast In Place Detectable/Tactile Warning Surface Tile system, the contract drawings shall be reviewed.
  - (e) Pour and finish the concrete using typical mason's tools, however, 12 kg weights, and a large non-marring rubber mallet are specific to the installation of the Cast In Place Detectable/Tactile Warning Surface Tile system. A vibrating mechanism can be employed, if desired. The vibrating unit should be fixed to a soft base such as wood, at least 300mm square.
  - (f) The factory-installed plastic sheeting must remain in place during the entire installation process to prevent the splashing of concrete onto the finished surface of the tile. Remove the plastic sheeting after the concrete has set.
  - (g) When preparing to set the tile, it is important that NO concrete be removed in the area to accept the tile. It is imperative that the installation technique eliminates any air voids under the tile. Holes in the tile perimeter allow air to escape during the installation process. Concrete will flow through the large holes in each embedment flange on the underside of the tile. This will lock the tile solidly into the cured concrete.

- (h) Drill additional 6mm vent holes in the ribs under the tile as required to help seat the tile in the concrete.
- (i) The concrete shall be poured and finished true and smooth to the required dimensions and slope prior to the tile placement. The tile shall be placed in accordance with the contract drawings.
- (j) The Cast In Place Detectable/Tactile Warning Surface Tiles shall be tamped (or vibrated) into the fresh concrete to ensure that the surface of the truncated domes are flush to the adjacent concrete surface. Embedment of the tile so the top of the truncated domes are flush with the adjacent concrete will reduce the possibility of damage due to snow clearing operations. The embedment process should not be accomplished by stepping on the tile as this may cause uneven setting which can result in air voids under the tile surface.
- (k) While concrete is workable, a 3/8" radius edging tool shall be used to create a finished edge of concrete, a steel trowel shall then be used to finish the concrete around the tile's perimeter.
- (I) During and after the tile installation and the concrete curing stage, it is imperative that there is no walking, leaning or external force placed on the tile that may rock the tile causing a void between the underside of tile and concrete.
- (m) Following tile placement, review installation tolerances to contract drawings and adjust tile before the concrete sets. Two suitable weights of 12kg each shall be placed on each tile as necessary to ensure solid contact of the underside of tile to concrete.
- (n) If required, individual tiles can be bolted together using ¼ inch or equivalent hardware. This can help to ensure that adjacent tiles are flush to each other during the installation process. Tape or caulking can be placed on the underside of the bolted butt joint to ensure that concrete does not rise up between the tiles during installation. Any protective plastic wrap which was peeled back to facilitate bolting or cutting, should be replaced and taped to ensure that the tile surface remains free of concrete during the installation process.
- (o) Following the concrete curing stage, protective plastic wrap is to be removed from the tile surface by cutting the plastic with a sharp knife, tight to the concrete/tile interface. If concrete bled under the plastic, a soft brass wire brush will clean the residue without damage to the tile surface.
- (p) Tiles can be cut using a continuous rim diamond blade in a circular saw or mini-grinder. Use of a straightedge to guide the cut is advisable where appropriate.
- (q) Bolt 300mm x 300mm tiles together prior to placing in plastic concrete. This ensures that the surface of the tiles are flush with each other.

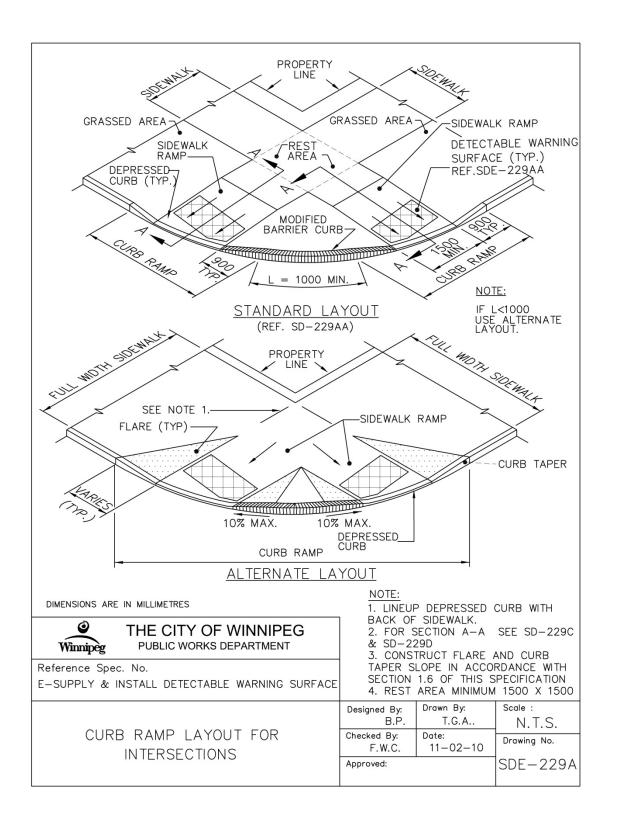
## MEASUREMENT AND PAYMENT

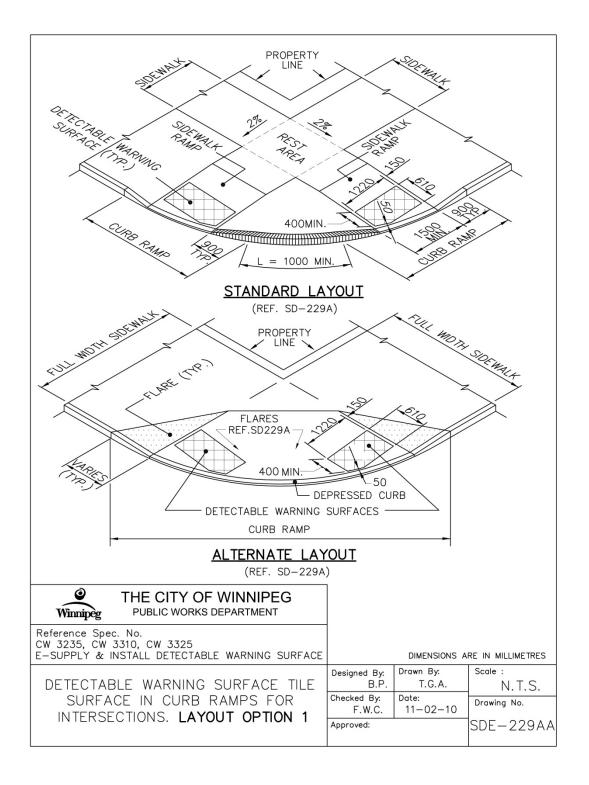
E13.11 Detectable Warning Surface Tiles shall be measured on a unit basis and paid for at the Contract Unit Price per unit for the "Items of Work" listed here below. The number of units to be paid for shall be the total number of detectable warning surface tiles supplied and installed in accordance with this specification, accepted and measured by the Contract Administrator.

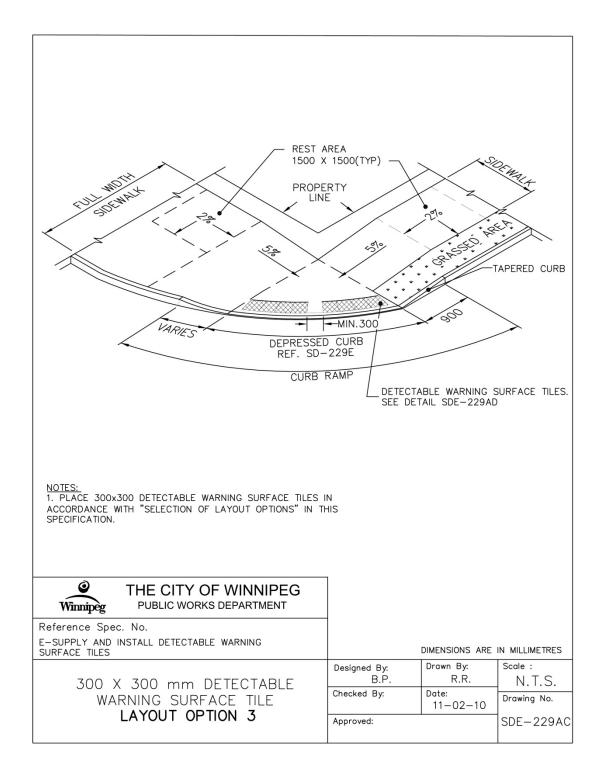
Detectable Warning Surface Tiles:

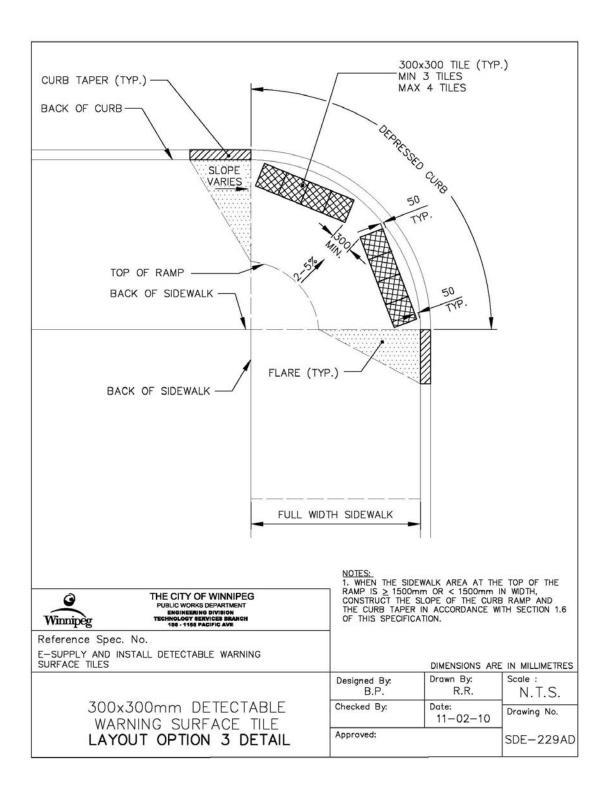
- i) 300mm x 300mm tiles
- ii) 610mm x 1220mm tiles
- E13.12 The area under the detectable warning surface tile is part of the concrete sidewalk ramp and will be paid in accordance with CW 3235 or CW 3325.
- E13.13 The concrete sidewalk ramp and the concrete ramp for multi-use paths will be paid as 100mm sidewalk in accordance with CW 3235 or CW 3325.
- E13.14 Curb ramp will be paid in accordance with CW 3240 or CW 3310.

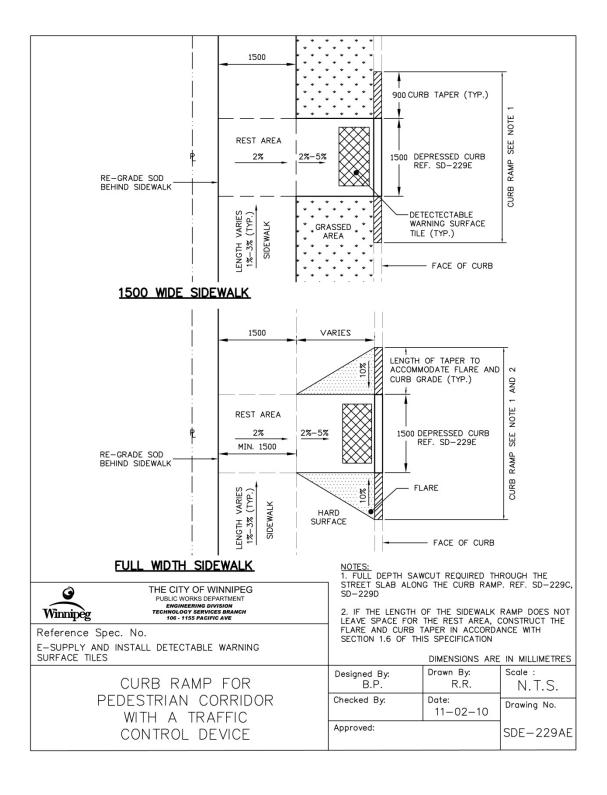
## **DRAWINGS**

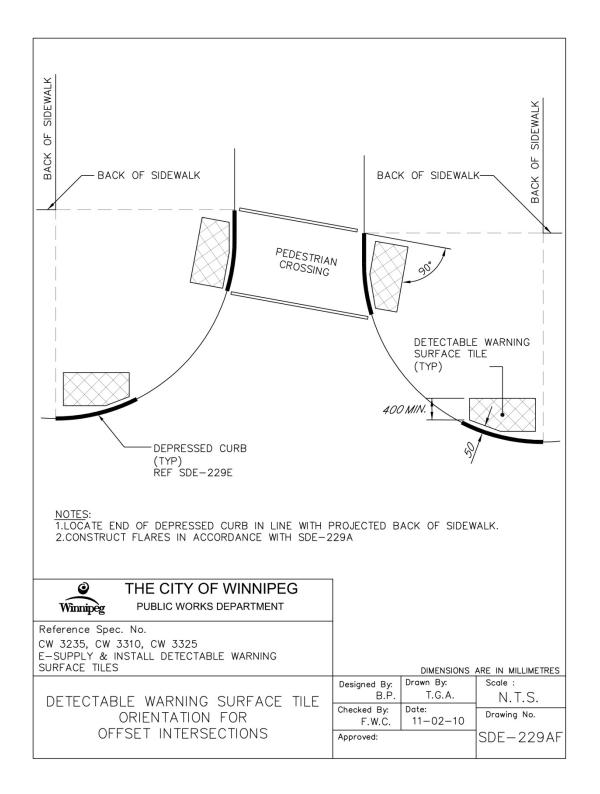


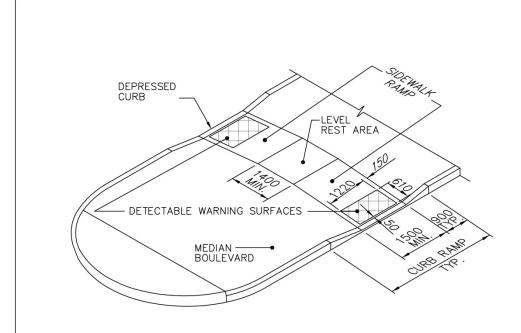












## MEDIAN SIDEWALK CROSSING (REF. SD-229B)

#### NOTE:

1. FOR NARROW MEDIANS AND REFUGE ISLANDS < 1.32m IN WIDTH, PLACE DETECTABLE WARNING SURFACE FULL WIDTH, MAINTAINING 50mm SPACING FROM BACK OF CURB.

<b>②</b>	
Winnipeg	

## THE CITY OF WINNIPEG

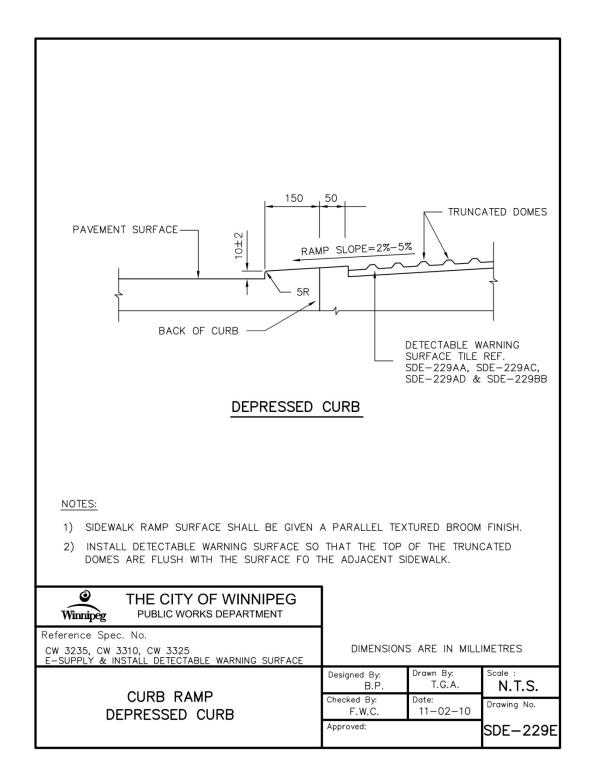
PUBLIC WORKS DEPARTMENT

Reference Spec. No. CW 3235, CW 3310, CW 3325 E-SUPPLY & INSTALL DETECTABLE WARNING SURFACE

DIMENSIONS ARE IN MILLIMETRES

DETECTABLE WARNING SURFACE TILE IN CURB RAMPS FOR **MEDIANS** 

Designed By:	Drawn By:	Scale :
B.P.	T.G.A.	N.T.S.
Checked By: F.W.C.	Date: 11-02-10	Drawing No.
Approved:		SDE-229BB



## E14. INFRASTRUCTURE SIGNS

E14.1 The Contractor shall obtain infrastructure signs from the Traffic Services Sign Shop at 421 Osborne Street. The Contractor shall mount each sign securely to a rigid backing material approved by the Contract Administrator. The Contractor shall fasten each sign to a suitable support and erect and maintain one sign at each street as directed by the Contract Administrator. When the Contract Administrator considers the Work on the street complete, the Contractor shall remove and dispose of the signs and supports. No measurement for payment will be made for performing all operations herein described and all other items incidental to the work described