### **GENERAL NOTES:**

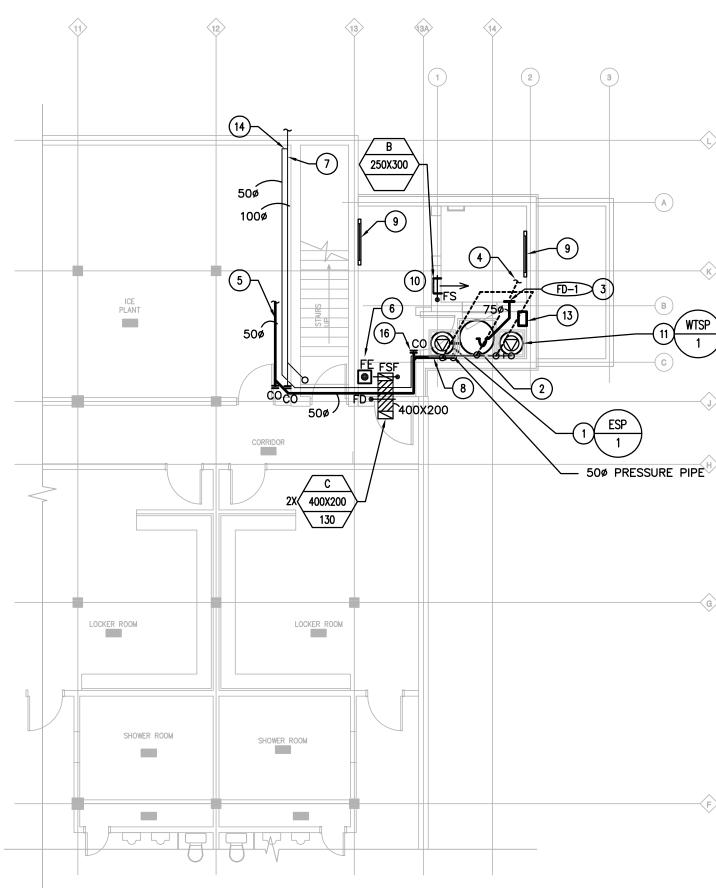
- 1. THIS DRAWING IS DIAGRAMMATICAL ONLY. DO NOT SCALE DRAWING. CONTRACTOR TO DETERMINE EXACT LOCATIONS AND SIZES ON SITE PRIOR TO BID.
- 2. ALL NEW WORK TO BE COORDINATED WITH EXISTING AND NEW STRUCTURAL, MECHANICAL, AND ELECTRICAL.
- 3. MINIMUM RAIN WATER LEADER SLOPE TO BE
- 4. EXISTING DDC CONTROL SYSTEM CONSISTS OF A JOHNSON CONTROL SYSTEM WITH DX9100 CONTROLLER. APPROXIMATE CONTROLLER LOCATION IS WITHIN THE BASEMENT ELECTRICAL ROOM. CONTRACTOR TO SITE CONFIRM EXACT EQUIPMENT TYPE AND LOCATION ON SITE PRIOR

### **DRAWING NOTES:**

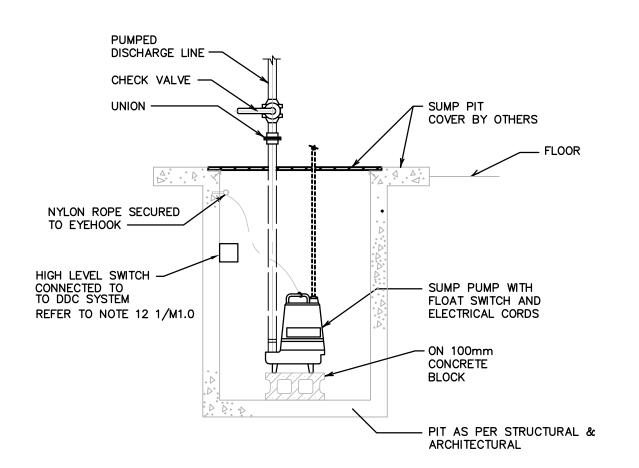
- 1) NEW ESP-1 (ELEVATOR SUMP PUMP) LOCATED IN ELEVATOR SUMP PIT. REFER TO STRUCTURAL AND TO DETAIL 2/M1.0.
- (2) NEW OIL INTERCEPTOR PIT BY OTHERS. REFER TO ARCHITECTURAL AND STRUCTURAL AND REFER TO DETAIL 2/M1.0
- (3) NEW ANGLE DRAIN IN BOTTOM OF ELEVATOR SHAFT. COORDINATE WITH ELEVATOR INSTALLER. REFER TO ARCHITECTURAL.
- 4 NEW SUMP PIT VENT LINE TO RISE AND RUN AT HIGH LEVEL TO NEAREST ADEQUATELY SIZED VENT RISER. DETERMINE EXACT LOCATION ON SITE PRIOR TO BID. SIZE VENT AS PER CODE BASED ON
- 5 500 SUMP PIT DISCHARGE LINE TO RUN AT HIGH LEVEL AND CONNECT INTO NEAREST ADEQUATELY SIZED SANITARY DRAIN LINE WITHIN EXISTING ICE PLANT. COORDINATE EXACT ROUTING ON SITE WITH
- (6) NEW 5LB ABC FIRE EXTINGUISHER COMPLETE WITH MOUNTING BRACKET.

ALL NEW AND EXISTING SYSTEMS.

- (7) RWL TO SPLASH PAD. REFER TO ARCHITECTURAL.
- 8 SUMP PIT DISCHARGE PIPE TO RISE UP TO HIGH LEVEL.
- (9) NEW BASEBOARD HEATER. BY ELECTRICAL.
- 10 NEW 250X300 TRANSFER AIR DUCT AT LOW LEVEL, SUPPLY COMPLETE WITH GRILLE AND FIRE DAMPER. COORDINATE WITH ARCHITECTURAL AND ELEVATOR
- (11) WTSPP-1 (WEEPING TILE SUMP PUMP) LOCATED IN WEEPING TÎLE SUMP PIT. REFER TO STRUCTURAL, ARCHITECTURAL AND TO DETAIL 3/M1.0.
- HIGH LEVEL SWITCH TO BE MAGNETROL MODEL T10-5104-020 OR FFYGT DRY CONTACT SWITCH MECHANISM WITH CABLE FLOATS AND CLAMPS MAGNETROL MODEL T10-5104-020, RUN AN APPROPRIATE CABLE TO THE NEAREST DDC CONTROL PANEL WITH AVAILABLE POINT. CONTRACTOR TO DETERMINE ALARM REQUIREMENTS WITH THE CITY OF WINNIPEG AND BUILDING MANAGER.
- (13) NEW HEATER BY ELECTRICAL.
- (14) WEEPING TILE PIT DISCHARGE LINE TO CONNECT INTO THE TOP OF RAIN WATER LEADER PRIOR TO PENETRATING WALL.
- 15) NEW ACOUSTICALLY LINED TRANSFER AIR DUCT ABOVE DOOR COMPLETE WITH FIRE DAMPERS.
- (16) NEW CLEAN OUT FOR ELEVATOR SUMP PIT DISCHARGE LINE. ACCESS HATCH BY ARCHITECTURAL.







WEEPING TILE SUMP PIT DETAIL

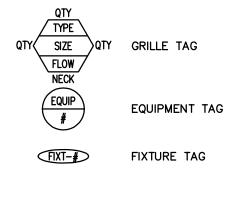
# PUMP SCHEDULE

	LOCATION	MAKE	MODEL	PUMP SERVICE	PUMP TYPE	FLOW GPM (I/s)	FLUID TYPE	HEAD FT (PSI)	SPEED RPM	CONTROLS			HP (kw)	FLA	MCA		REMARKS
NO.										INTERLOCK						моср	
										SUPPLY	INSTALL	WITH					
ESPP-1	ELEVATOR SUMP PIT	BELL & GOSSETT	2DES	ELEVATOR SUMP	SUBMERSIBLE/ EFFLUENT	50 (3.15)	SANITARY	35 (15)	3450				3/4 (0.56)			{	SUPPLY COMPLETE WITH FLOAT SWITCH, HIGH LEVEL SWITCH, ELECTRICAL CORD, XYLEM SIMPLEX CONTOLLER MODEL F:100 OR EQUAL WITH REMOTE HIGH LEVEL WATER ALARM.  COORDINATE EXACT ALARM LOCATION WITH CITY OF WINNIPEG. REFER TO 2/M1.0
WTSPP-1	WEEPING TILE SUMP PIT	BARNES	SPX-33	WEEPING TILE SUMP	SUBMERSIBLE/ EFFLUENT	13 (0.82)	DOMESTIC WATER	25 (11)	3450				1/3 (0.25)				SUPPLY COMPLETE WITH FLOAT SWITCH, HIGH LEVEL SWITCH, AND ELECTRICAL CORD.  REFER TO 3/M1.0

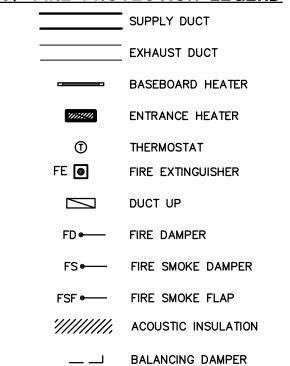


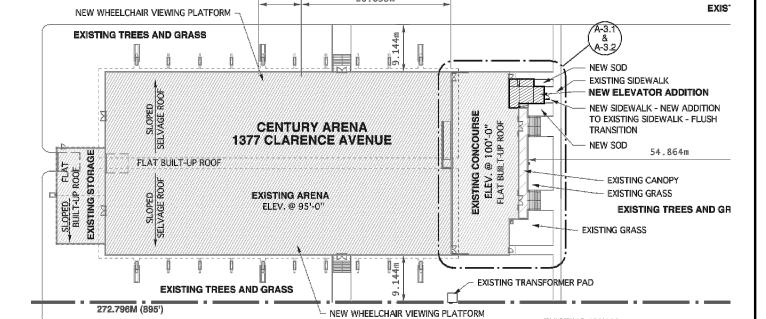
#### ----- STORM PIPE SANITARY ABOVE PIPE ----- VENT BACK WATER VALVE PIPE RISER PUMP PIPE CONTINUATION FLOOR DRAIN CLEAN OUT CO**⊩** CLEAN OUT

## TAG LEGEND



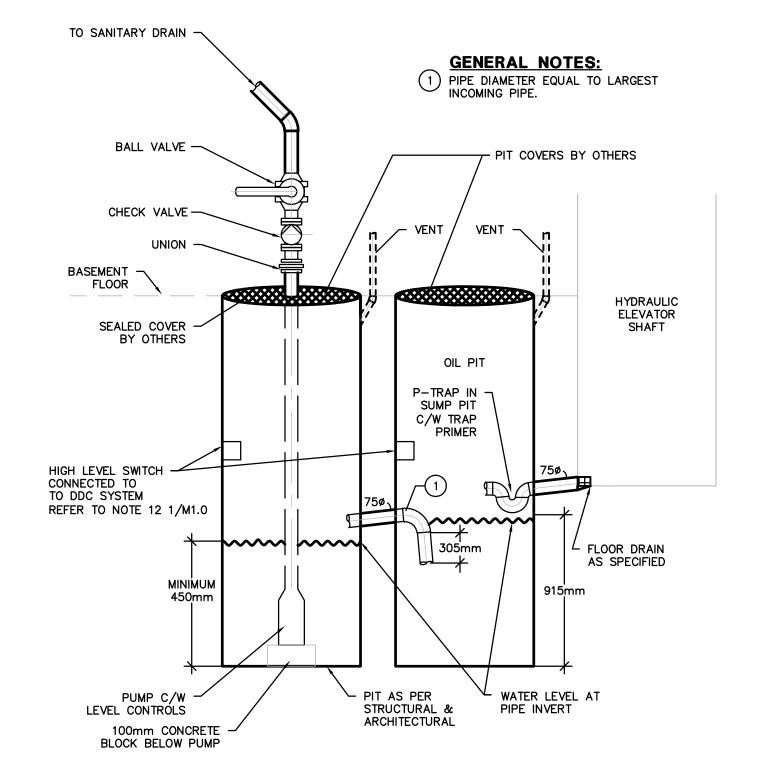
## HVAC/ FIRE PROTECTION LEGEND





28.893m





2 ELEVATOR SUMP PIT DETAIL

**ISSUED FOR ADDENDUM #1** 2012-11-27

2012-11-09

This drawing must not be scaled.

0. ISSUED FOR BID

The general Contractor must verify all dimensions, datums and levels prior to commencement of work. All errors and omissions must be reported immediately to the Architect.

Variations and modifications to work shown on this drawing shall not be carried out without written permission from the Architect.

This drawing is the exclusive property of the Architect and cannot be reproduced without written permission of the Architect. Reproduction must bear the name of the Architect. Copyright © 2012.



Consulting Professional Engineers 210-1821 Wellington Avenue Winnipeg, Manitoba, R3H 0G4 Phone - (204) 779-7900 Fax - (204) 779-1119 E-Mail: mcw\_wpg@mcw.com

harold funk architect

Harold Funk Architect Architecture and Urban Design

401-55 Donald Street, Winnipeg, Manitoba R3C 1L8 T (204) 943-5087 info@funkarchitect.com (204) 949-9231 funkarchitect.com

project

**ELEVATOR ADDITION AND** ACCESSIBILITY UPGRADES OF CENTURY ARENA Bid Opportunity No. 579-2012 Winnipeg, Manitoba

sheet title

**BASEMENT FLOOR PLUMBING & HVAC RENOVATION** 

2012-11-09

drawn by: approved by: J.F.

project number: 12-003 drawing number: M1.0 1:100 C.DEB.

APEGIN Certificate of Authorization MCW/AGE Consulting Professional Engineers No. 589 Expiry: April 30, 2013

ORIGINAL ISSUED WITH NOVEMBER 7/2012 SET G.S. REABURN Member 8354