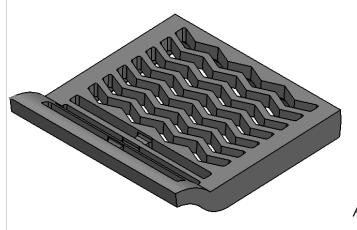
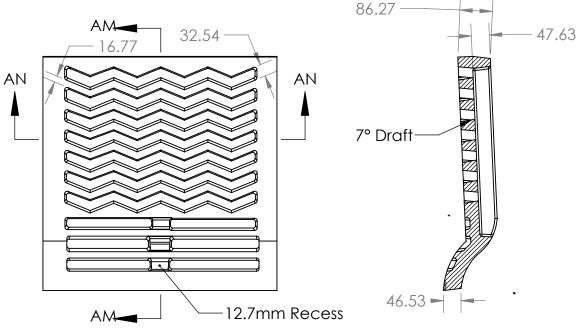
Template Version: C420160226 - RW

APPENDIX 'B'

MOUTABLE CURB AND GUTTER INLET PAVING GRATE

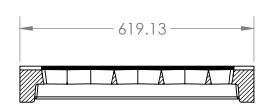




NOTES:

ALL TOLERANCES ARE +/- 1/16" UNLESS OTHERWISE SPECIFIED

ESTIMATED WEIGHT -196 LBS



_	1		1	ı
ì	VE	T.	Ĵ	
/m			The same	TH
		Y		

D&L FOUNDRY, INC. "THE IRON MEN" MADE IN THE USA

HE INFORMATION CONTAINED IN THIS DRAWING IS THE SOLE PROPERTY OFD&L FOUNDRY. ANY REPRODUCTION IN PART OR AS A WHOLE WITHOUT THE WRITTEN PERMISSION OF D&L FOUNDRY IS PROHIBITED.

	D&L PART NUMBER				
è	TF-102				
	DRAWN BY: Mike Kask				
	DATE: 5-6-13				

REVISIONS		

GRAY IRON CONFORMS TO ASTM A48 CL35B

REFERENCE INFORMATION **CATALOG NUMBER**

COVER COPE: XXXX **COPE: XXXX DRAG: XXXX**

DESIGNATES MACHINED SURFACE

COVER

DRAG: XXXX

3 2